https://doi.org/10.18295/squmj.6.2021.081

REVIEW

# The Psychological Well-Being of University Students amidst COVID-19 Pandemic

Scoping review, systematic review and meta-analysis

\*Ahmed H. Ebrahim,<sup>1,2</sup> Ali Dhahi,<sup>1</sup> Mohamed A. Husain,<sup>3</sup> Haitham Jahrami<sup>1,4</sup>

**ABSTRACT:** This review aimed to summarise the current evidence relating to university students' psychological well-being amidst the COVID-19 pandemic. A scoping review, using the Preferred Reporting Items for Systematic Reviews and Meta-Analyses extension for Scoping Reviews guidelines, was first conducted to determine if the evidence can be systematically reviewed and meta-analysed. The search was performed via Google Scholar, MEDLINE/PubMed, Science Direct, Scopus and Web of Science. A total of 90 original articles were selected for the scoping review. Meta-analysis of a total of 46,284 cases revealed an overall pooled prevalence rate of 29.1% (95% confidence interval [CI]: 20.9-39.0; K = 9, N = 22357) for anxiety symptoms and 23.2% (95% CI: 15.7-32.9; K = 12, N = 23927) for depression symptoms. This data revealed that COVID-19 had a significant impact on university students' psychological well-being.

Keywords: Adolescents; Depression; Mental Health; Pandemic; Anxiety; SARS-COV-2.

HE 2019 NOVEL CORONAVIRUS DISEASE (COVID-19), a newly emerged strain in the coronavirus family, induced a 'public health emergency of international concern' as declared by the World Health Organization (WHO).1 The threats associated with the pandemic outbreak of this virus have been multiple and varied. The challenge extends from monitoring the transmissibility and fatality of the disease to the enormous socioeconomic and psychological ramifications harming people's quality of life and standard of living.<sup>2-5</sup> According to the WHO figures for 2020, over 79 million cases were confirmed worldwide and nearly 1.7 million deaths were reported globally due to the pandemic.6 Many countries have adopted strict measures encompassing wide-scale lockdowns, school closures, isolation, quarantine, travel restrictions and social distancing to combat the outbreak.3 Since the beginning of the COVID-19 pandemic at the end of 2019, nations have been suffering from the consequences of the deadly virus and its evolving waves. Nevertheless, sustained efforts from individuals, communities and governments are still required to control and suppress the disease and overcome its devastating impacts.

COVID-19 has raised the risk of encountering a parallel epidemic of psychological disturbances such as stress, panic, fear, anxiety and depression. A,7-11 Social isolation and constrained connectedness and intimate relationships among community members are emotionally destructive. They necessitate coping behavioural changes such as adopting online socialising, maintaining physical distancing and mitigating outdoor activities intended

for sport, shopping, leisure or anything else. <sup>12</sup> The spread of COVID-19 disease has tightened social interactions, freedom of movement and routine life functioning. Its spill-over effects extend to physiological and physical health; the psychological burdens and imbalance may negatively affect many people's metabolic, cardiovascular and immune health through direct and indirect mechanisms. <sup>13–16</sup> Sleep disturbance, nutritional deficiencies and reduced physical activity are also common problems that may associate with the uncertainty of the current pandemic. <sup>17–21</sup>

Recent studies targeted global populations showed that the COVID-19 pandemic has been linked with elevated psychological distress rates and early warning signs of mental illnesses.<sup>21–25</sup> Common psychological consequences of the pandemic included depressive symptoms, anxiety, stress and post-traumatic stress disorder (PTSD) symptoms. However, the vulnerability to and severity of these psychological problems varied among population segments based on many individual and textual factors—including, but not limited to, the nature of restrictions on daily living, risk of exposure to the virus, gender, COVID-19 information-seeking behaviour, education level, income level and age.<sup>24,26</sup> Although older adults are more vulnerable to the COVID-19 infection-fatality risks, a study in the USA in the early stage of the outbreak has found that the prevalence of psychological distresses was more prevalent in young individuals.<sup>27</sup> Such findings indicate the importance of shedding further light on investigating the mental health impacts of the COVID-19 pandemic on young adults.

<sup>1</sup>Ministry of Health, Manama, Bahrain; <sup>2</sup>College of Graduate Studies and Research, Ahlia University, Manama, Bahrain; <sup>3</sup>College of Health and Sport Science (CHSS), University of Bahrain, Sakheer, Bahrain; <sup>4</sup>College of Medicine and Medical Sciences, Arabian Gulf University, Manama, Bahrain

\*Corresponding Author's e-mail: ahh50@hotmail.com

University students represent one of the essential community-building blocks deserving to have adequate attention be paid to during this pandemic. According to the United Nations, more than one billion students were not physically in school after educational institutions' closure across many countries.<sup>28</sup> Besides the uncertainty of COVID-19 on the general student population, the situation could be more challenging for university students regarding their life engagement, contentment, dreams attainment, career outlook and even their typical academic progression. 29,30 Moreover, there is emerging evidence on how college students encounter extraordinary changes in the learning process and examination mechanisms and its impact on their well-being.31,32 According to recent evidence, the mental health problems experienced by students in Israel and Russia during the pandemic have increased their vulnerability to substance misuse.33 Furthermore, the higher scores of the fear of COVID-19 amongst students were associated with a higher level of sustaining maladaptive health-related behaviours such as smoking and drinking alcohol.34

From another aspect, a study in New York, USA, indicated that the high rates of financial instability and resource (food and housing) insecurity due to the pandemic had exacerbated college students' psychological distress such as anxiety and depression.<sup>35</sup> Consequently, during such a multidimensional crisis, studying university students' psychological well-being has become a priority in the academic research field. However, there is ambiguity about the extent and type of studies conducted to discuss and investigate university students' psychological well-being during the COVID-19 pandemic, especially with the lack of studies based on systematic mapping or review. Hence, this work contributes to addressing such a research gap by identifying, classifying and describing the broad bodies of evidence of university students' mental health amid the pandemic. The present research aimed to provide knowledge for future researchers to help them steer a rationale for scholarly attention on areas not yet investigated relating to university students' psychological well-being during pandemics or other potential crises.

This research was guided by the following research questions: 1) Where and what type of original research was carried out to study the impact of COVID-19 on the psychological well-being of university students?; 2) What aspects/domains of students' psychological health were investigated?; 3) What are the characteristics of the selected student populations investigated by these studies?; 4) What do the key findings of these studies imply?; and 5) What are the overall pooled estimates of major psychological

distress?

#### Methods

#### PROTOCOL DEVELOPMENT

Initially, a scoping review was conducted considering the methodological guidelines and consultation given by Munn et al. and Arksey and O'Malley.36,37 To standardise the scoping review process, Preferred Reporting Items for Systematic Reviews and Meta-Analyses extension for Scoping Reviews (PRISMA-ScR) guidelines were adopted.<sup>38</sup> A scoping review is a methodical approach to map evidence sources and describe their characteristics in a field of interest. It also tends to address broader topics with the potential of being undertaken as a stand-alone project in its own right without necessarily describing research findings in any detail.<sup>36</sup> Scoping reviews serve as a valuable tool for synthesising evidence and assessing the scope of literature on a topic.37 Also, they gain increasing recognition as pertinent precursors to systematic reviews and meta-analyses.39

The searched and identified key literature was systematically mapped and analysed through six fundamental stages: 1) formulating the study questions; 2) configuring and proving a specific set of keywords and selecting electronic databases; 3) identifying original research investigating the psychological well-being of university/college students amidst the COVID-19 outbreak; 4) reviewing the identified publications according to the endorsed procedure of data abstraction and charting; 5) aggregating, summarising and reporting findings; and 6) articles that met high similarity were further synthesised and meta-analysed quantitatively.

#### **ELIGIBILITY CRITERIA**

All COVID-19 related articles that were carried out to empirically study university students' psychological well-being were considered for eligibility. To be specific, only those studies that had original research merits-i.e. were primary sources whether based on quantitative, qualitative or mixed-method designsincluded/targeted specific sample of university/ college students and explicitly proposed a relationship between the psychological well-being construct and the COVID-19 pandemic were eligible for inclusion. The psychological well-being concept is multidimensional due to the various philosophical and psychological theories underpinning its conceptualisation. Thus, it is essential to mention how this concept has been understood and dealt with in this review. In the first level, the researchers referred to and embraced the psychological well-being dimensions described by Huppert and Ryff. 40,41 Secondly, the researchers' expertise in psychological well-being has intervened to determine the convergence or divergence of any identified dimension that may relate to the concept of psychological well-being.

Both published (peer-reviewed) and accepted articles in the press and made available online were included. Non-peer reviewed studies were also considered for providing a quantitative snapshot of the current research trend but were not included in this study's reported results. Published studies that reported university students' psychological well-being through inferences from a general population were excluded. The inclusion of these studies required a complex search mechanism and could complicate the screening and the charting process intended for the scoping review approach. Such studies were usually deficient regarding the information relating to the participating university students' context and characteristics. Non-English language studies were also excluded.

# DATA SOURCES, SEARCH AND SELECTION STRATEGY

In September 2020, an inclusive electronic search was carried out since inception in Google Scholar (Google LLC, Mountain View, California, USA), PubMed/ MEDLINE (US National Library of Medicine, Bethesda, Maryland, USA), Science Direct (Elsevier, Amsterdam, the Netherlands), Scopus (Elsevier) and Web of Science (Clarivate Analytics, Philadelphia, Pennsylvania, USA). The process was done without language or type of article restrictions and made more specific by the principal investigator and another autonomous reviewer individually. 'Grey' literature was excluded. A consistent search mechanism was adopted to identify studies that addressed the literature relevant to university students' psychological wellbeing during the COVID-19 pandemic. Search terms were used in combinations and configured as four sets as following: 'COVID19 Students Psychological', 'COVID19 Students Mental', 'COVID19 Students Cognitive' and 'COVID19 Students Emotional'. No time filter was applied in the search processes. A sample search strategy in PubMed for one set was as follows: 'COVID19[tiab] AND Students[tiab] AND Psychological[tiab]'; this strategy was replicated for the other three remaining sets as well. The final search results were exported into a Microsoft Excel spreadsheet 2019 (Microsoft, Redmond, Washington, USA) to be refined and remove duplicates.

# CHARTING, SCREENING AND REVIEWING PROCESS

The principal investigator had initially scrutinised the titles and abstracts of the yielded studies, which another reviewer cross-checked according to the eligibility rules. The justification for excluding any publication was documented. For eligible studies, a complete review and appraisal of the evidence were jointly performed by two reviewers who also independently charted the data and discussed the results. Disagreements were settled by mutual revision and, in case of non-resolution, a third assigned reviewer provided resolution. Microsoft Excel spreadsheet 2019 (Microsoft) was used for abstracting and charting data with the following variables classification: peer-review status, study methodology (quantitative, qualitative, or mixed-methods), study design (cross-sectional or longitudinal), the country in which the study was conducted, student population type (locals, international students, etc.), number of included universities, university type (public or private), students' discipline, year of study, programme level, age group, sample size, number of male and female students, the scope of the investigation, studied variables, measurement tools used, method(s) of data collection and key findings.

## SYSTEMATIC REVIEW AND META-ANALYSIS

The scoping review activity revealed that two screening instruments were predominant in the studies; these were the Patient Health Questionnaire-9 (PHQ-9) to screen for depression and Generalised Anxiety Disorder-7 (GAD-7) to screen for anxiety. Data for these studies were autonomously extracted by two investigators and verified by a third. Methodical extraction and tabulation were executed for the following information: authors and citation, country, percentage of male and female students, sample size and event rate for each screening instrument. Data were synthesised for the meta-analysis using the random-effects model according to DerSimonian-Laird method. The authors reported the results of the overall prevalence rate and corresponding 95% confidence intervals (CI). P values of <0.05 were regarded as statistically significant for heterogeneity. The authors performed a detailed analysis of the heterogeneity using I2, Cochran (Q) statistic test, H test, tau ( $\tau$ ) and tau2 ( $\tau$ <sup>2</sup>). A jackknife sensitivity

analysis was applied by iteratively eliminating one study at a time to ratify that the results were not influenced by any single research.<sup>42</sup> The jackknife method as a cross-validation technique has the merit of lessening the bias of an estimator with fast computation and consistent variance estimation. It has been widely cited for its practical applications when compared to other alternatives such as the bootstrap method. However, jackknife analysis is associated with crude approximations for the confidence intervals and inconsistency of the N-1 model (leave-1-out), which may yield inconsistent results across the parameters.<sup>43</sup> To further assess the impact of outliers, analysis was repeated after deleting all of the outliers to determine if the results will change. Funnel plots were used as a visual tool for scrutinising study bias in metaanalysis.44 Furthermore, Egger's linear regression of the effect estimates on their standard errors weighted by their inverse variance was used to determine possible publication bias in a meta-analysis via funnel plot asymmetry.<sup>45</sup> P-curve analysis was performed to correct meta-analytic estimates due to overwhelming evidence of publication bias and the presence of outliers.46

The risk of bias was assessed in this review using the Quality Assessment of Diagnostic Accuracy Studies version 2.0 (QUADAS-2).47 The QUADAS-2 is an evidence-based instrument for assessing the efficiency of diagnostic accuracy tests. It consists of 14 questionnaire items posed as questions, each of which should be answered with a 'yes', 'no' or 'unclear' to determine if the analysis is biased. Two authors, acting independently, made judgments about evidence quality ('low risk', 'some concerns' or 'high risk'). The questionnaire consists of four key domains: patient selection, index test, reference standard and flow and timing. Each is weighed in terms of bias risk, with the first three being weighed in terms of applicability issues. Signalling questions are used to help with bias risk assessments. Results of the risk of bias are presented visually using publication-quality risk-ofbias assessment. Summary simple unweighted bar plot and a detailed risk of bias 'traffic light' plot was used in this review. 48,49

All data analyses were performed using the R programming language for statistical computing version 4.0.3 (The R Foundation, Vienna, Austria).

#### Results

#### LITERATURE SEARCH

The preliminary search in the selected electronic

databases generated 304 citations, 122 of which were duplicates and removed. The additional search yielded 93 citations, 21 of which were duplicates and removed as well. Based on the initial screening of the remaining 254 studies, 75 citations were excluded as they were not original research (e.g. review articles, letters to the editor, commentaries). Hence, 179 studies were critically appraised. It was found that 89 articles did not meet the eligibility criteria; most of these studies were either conducted on the general population or did not study the psychological well-being factor for the university students' segment. Ultimately, the remaining 90 articles were included for the scoping review [Table 1].

The selection of sources of evidence is demonstrated through the PRISMA flow chart [Figure 1].

#### SOURCES OF EVIDENCE CHARACTERISTICS

Among the included 90 studies, 80 (89%) were peerreviewed published papers, while only 10 (11%) papers were accepted articles in the press and made available online. Of the selected studies, 89% relied mainly on quantitative methods, while the remaining were either qualitative research (4%) or mixed-methods research (7%) [Table 2]. A total of 84 studies were based on a cross-sectional design and only six studies adopted a longitudinal research design. Remarkably, the method of online self-administered questionnaires was a dominant data collection strategy (87% of selected studies). Regarding the number of studies carried out in different regions and countries, China had the highest research work relating to university students' psychological well-being, with 30 studies identified and majorly taken place during the first quarter of the year 2020; China is followed by the Middle East and North Africa (MENA) region (n = 22), Europe (n = 20) 16), Indian subcontinent (n = 9), Southeast Asia (n = 4), Northern America (n = 4), Latin America (n = 3), Australia (n = 1) and East Africa (n = 1).

# INVESTIGATION SCOPE OF IDENTIFIED **STUDIES**

A total of 57 studies (63%) principally focused on investigating the prevalence of psychological distress and pertinent risk factors. The remaining studies investigated predictors, consequences and psychosocial correlates of university students' psychological wellbeing. The most frequently investigated domains in the selected studies (n = 33; 37%) were depressive symptoms majorly assessed by the PHQ-9 instrument and anxiety symptoms majorly assessed by the GAD-7 instrument. It is worth noting that a few studies had focused on the following areas of investigation: sleep quality (n = 9; 10%), e-learning experiences (n = 8; 9%) and mindfulness practices (n = 6; 7%).

# CHARACTERISTICS OF SAMPLED UNIVERSITY STUDENTS

Approximately two-thirds of the studies were conducted on specific universities/colleges [Table 2]. In contrast, the remaining one-third of studies were based on surveying the general university student populations in selected provinces or nationwide. The vast majority of studies targeted the local university students (93%), but international students had a much lesser research focus. There was a high degree of divergence between the studies' sample size in quantitative investigations, ranging between 25 and 304,167. Thirty-five studies specifically targeted undergraduates, while 41 studies involved both undergraduates and postgraduates and only two studies paid exclusive attention to postgraduates. Moreover, 49 (54%) studies had involved students from different academic programmes. Based on classifying students' academic disciplines, medical students came first with the highest share of 12 studies.

#### UTILISED MEASURES AND MAJOR FINDINGS

The PHQ-9 scale was the most psychometric measure used in the selected studies to assess the depressive symptoms of sampled students (n = 18; 20%), followed by the GAD-7 scale (n = 15; 17%) to assess anxiety symptoms. GAD-7 is a valid and sensitive selfreported measure to screen and assess an individual's generalised anxiety disorder severity.50 PHQ-9 is a reliable instrument for the screening of the presence and severity of depressive symptoms. 51 These two tools' psychometric properties, ease of administration and conciseness make them some of the most frequent and preferred options for psychological state assessment and analysis. In addition to the PHQ-9 and QAD-7, other outcome measures used to assess depression and anxiety symptoms included Depression, Anxiety and Stress Scale - 21 Items (n = 8; 9%), Abbreviated Beck Anxiety Inventory (n = 5; 5%), The Kessler-10 (n = 4; 4%), Self-rating Anxiety Scale (n = 3; 3%) and PHQ-4 (n = 2; 2%). However, the majority of remaining studies were based on measures for assessing the dimensions of resilience (n = 4; 4%) using the Connor–Davidson Resilience Scale and mindfulness (n = 5; 5%) using the Cognitive and Affective Mindfulness Scale-Revised, Mindful Attention Awareness Scale and Five Facets Mindfulness Questionnaire Short Form.

In a large segment of the selected studies, the investigation scope was not limited to one facet of

psychological distress and a combination of factors was assessed. Anxiety and depression problems were placed at the centre of attention and studied regarding their interrelation with other disorders such as PTSD, emotional disturbances and sleep distortions. Low students' self-perceived mental health, negative emotions and worsening depressive and anxiety symptoms were associated with poor sleep quality.<sup>52–54</sup> In another study, students' sleep duration of fewer than six hours per night during the pandemic was a significant predictor for depression and PTSD.55 During lockdowns, the emotional and mood quality of a high percentage of university students were found in a state of disturbance and mixed feelings of frustration, boredom and disappointment.<sup>56</sup> Furthermore, it was found that students reporting probable depression or PTSD were at a higher risk of experiencing more severe alexithymia.<sup>57</sup> However, variations in terms of prevalence level between different psychological disorders were observed among studies. Through a nation-wide survey amongst Chinese university students during the early stages of the pandemic, clinically-relevant PTSD was amongst the most prevalent psychological distresses (30.8%), followed by anxiety (15.5%) and depressive symptoms (23.3%).58 However, during the same period and in the same country, another study involved a sample from selected universities found that PTSD and depression prevalence rates were 2.7% and 9.0%, respectively.55 Further studies are needed to understand the reasons behind such variations.

The GAD-7-based studies indicated the prevalence of anxiety symptoms among students and, similarly, PHQ-9 based studies indicated the prevalence of depressive symptoms. 55,57-74 Nevertheless, differences in the style of reporting and investigated correlates were observed besides the variances in the reported results, which could relate to socio-cultural factors, sample nature, the timing of the study, imposed social distancing, lockdown and isolation periods, contraction of infection status and the extent of pandemic severity in the country/district of study.

A meta-analysis of GAD-7 revealed that nine studies, including a total of 22,357 participants, contributed to the analysis. The overall pooled prevalence rate of anxiety symptoms was 29.13% (95% CI: 20.90–39.00),  $\tau^2$  = 0.4434 (95% CI: 0.3047–3.3701);  $\tau$  = 0.6659 (95% CI: 0.5520–1.8358);  $I^2$  = 99.3% (95% CI: 99.1–99.4); H = 12.05 (95% CI: 10.79–13.45); and Q (d.f. = 8) = 1161, (P <0.0001) [Figure 2].

The funnel plot indicated no publication bias; furthermore, Eggers' regression confirmed the absence of publication bias ( $\beta$  = 7.119, 95% CI: 6.68–20.92, t = -1.011; P = 0.35). Sensitivity analysis revealed that if

Table 1: Selected studies for the scoping review  $(N = 90)^{9,31,33,34,52-72,91-161}$ 

Author	Country	the scoping review $(N = 90)^{9,31}$ .  Age in years	Sample	Percentage	Research tools	
& year of publication	,	<b>8</b> . <b>7</b>		of males		
1. Pham and Shi <sup>94</sup> (2020)	USA	19–33	20	40.0	NR – a qualitative data collection	
2. Satpathy and Ali <sup>95</sup> (2020)	India	NR	80	NR	DASS-21	
3. Akdeniz, <i>et al</i> . <sup>96</sup> (2020)	Turkey	18–33	3,040	22.5	Abbreviated Beck Anxiety Inventory questionnaire	
4. Savitsky, <i>et al</i> . <sup>59</sup> (2020)	Israel	<26	244	22.5	GAD-7, items from COPE and resilience/self-esteem assessment	
5. Lechner, <i>et al.</i> <sup>60</sup> (2020)	USA	Mean = 24.94	1,958	20.0	Timeline Follow-Back Interview to document alcohol use during 2 weeks prior to and post campus closure. The PHQ-9, GAD-7, MSPSS	
6. Vahedian- Azimi, <i>et al</i> . <sup>97</sup> (2020)	Iran	27.37 ± 3.92 (20–38)	207	69.1	Mental health status was measured using the DASS-21	
7. Sallam, <i>et al</i> . <sup>61</sup> (2020)	Jordan	Mean = 22 (median = 21, IQR: 20–22)	1,540	25.6	GAD-7	
8. Lyons, <i>et al</i> . <sup>98</sup> (2020)	Australia	Mean = 24 (median = 23, IQR: 20–46)	297	NR	The Kessler-10 measured psychological distress.	
9. Yehudai, <i>et al</i> . <sup>33</sup> (2020)	Israel and Russia	Mean = $24.4 \pm 5.5$	291 social work students from Israel (N = 170) and Russia (N = 121).	46.0	Seven-item FCV-19S156 + open-ended questions	
10. Zolotov, et al. <sup>99</sup> (2020)	Israel	Median = 25.0 (IQR: 18–56)	370	77.0	Seven-item FCV-19S156	
11. Li, et al. <sup>52</sup> (2020)	China	The majority (84.4%) = 19–22	304,167	0.401	The Impact of Event Scale 6	
12. Meo, <i>et al</i> . 100 (2020)	KSA	Female Mean = 21.2 and Male Mean = 22.56	530	44.5	An online survey developed by the researchers	
13. Bakkar <sup>101</sup> (2020)	Egypt	NR	384	31.0	An online survey developed by the researcher	
14. Rzymski and Nowicki <sup>102</sup> (2020)	Poland	Mean = $23.8 \pm 3.8$	85	42.3	An online survey developed by the researchers	
15. Haider and Al-Salman <sup>103</sup> (2020)	Jordan	The majority (89.9%) = 18–24	775	20.5	An online survey developed by the researchers	
16. Silva, <i>et al</i> . <sup>31</sup> (2020)	Brazil	Mean = $22.4 \pm 4.8$ (range = $17-46$ )	230	NR	WHOQOL-bref	
17. El Morr, <i>et al</i> . <sup>70</sup> (2020)	Canada	Mean = 22.55 (range = 18–55)	159	78.6	PHQ-9, BAI, PSS and FFMQ-SF.	
18. Yu, et al. <sup>104</sup> (2020)	China	Mean = 20.69 ± 1.65 (range = 17–25)	932	15.4	Chinese versions of 21-item DASS-21157, Cognitive and Affective Mindfulness Scale-Revised (CAMS-CR)158 and Meaning in Life Questionnaire (MLQ)159	
19. Khattar, <i>et al</i> . <sup>56</sup> (2020)	India	NR	516	NR	A general questionnaire developed by the researchers	
20. Huang, et al. <sup>9</sup> (2020)	China	Mean = $19.00 \pm 0.84$	430	NR	Emotional responses. Referring to the PANAS; Coping strategies. The tool for measuring the coping strategies during the outbreak of COVID-19 was revised based on the Brief COPE160	
21. Zhang, et al. <sup>105</sup> (2020)	China	NR	159	NR	Modified questions from the SRQ and the PSQI161 and considered the current COVID-19 epidemic (i.e. emotional state, somatic responses, sleep quality and behavior).	

 $NR = not \ reported; GAD-7 = generalized \ anxiety \ disorder \ scale; COPE = coping \ behaviour questionnaire; PHQ-9 = patient \ health \ questionnaire-9; MSPSS = multidimensional perceived \ support \ scale; DASS-21 = depression, anxiety \ and \ stress \ scale; IQR = interquartile \ range; FCV-19S = fear \ of \ COVID-19 \ scale; WHOQOL-bref = World \ Health \ Organization \ quality \ of \ life-bref; BAI = Beck \ anxiety inventory; PSS = perceived \ stress \ scale; FFMQ-SF = five facets \ mindfulness \ questionnaire \ short form; CAMS-CR = cognitive \ and \ affective \ mindfulness \ scale-revised; \ MLQ = meaning \ of \ life \ questionnaire; PANAS = positive \ and \ negative \ emotion \ scale; SRQ = stress \ response \ questionnaire; PSQI = Pittsburgh \ sleep \ quality \ index \ scale; OCS = obsession \ with \ COVID-19 \ scale; KMO = Kaiser-Meyer-Olkin; IGDSF = Internet \ Gaming \ Disorder \ Short Form \ 9; IPAQ-SF = international \ physical \ activity \ questionnaire-short form; BPAQ = Buss \ Perry \ aggressive \ questionnaire; PCL = PTSD \ check \ list; ASD = acute \ stress \ disorder \ scale; TAS-20 = 20-item \ Toronto \ alexithymia \ scale; STAI = State-Trait \ Anxiety \ Inventory; CES-D = Center \ for \ Epidemiologic \ Studies \ Depression \ Scale; SRA = self-reported \ Altruism \ scale; ITM = transtheoretical \ model; PTGI = post-traumatic \ growth \ inventory; ACE = \ adverse \ childhood \ experiences; \ CD-RISC = Connor-Davidson \ resiliences \ cale; PWB = psychological \ well-being; ISI = 7-item \ insommia \ severity \ index; BIS-11 = Barrattimpulsiveness \ scale = 11; BSI-18 = brief \ symptom \ inventory.$ 

Table 1 (cont'd.): Selected studies for the scoping review (N = 90) $^{9,31,33,34,52-72,91-161}$ 

Author & year of publication	Country	dies for the scoping review (N = Age in years	Sample	Percentage of males	Research tools	
22. Ashraf, et al. <sup>106</sup> (2020)	Pakistan	Range = 18–56	240	44.6	OCS (Urdu version)	
23. Nguyen, <i>et al.</i> <sup>34</sup> (2020)	Vietnam	NR	5,423	NR	FCoV-19S	
24. Pastor, <i>et al.</i> <sup>107</sup> (2020)	Philippines	20	998	NR	Open-ended question using online forms	
25. Chen, <i>et al</i> . <sup>108</sup> (2020)	China	NR	992	NR	A questionnaire developed by the researchers to assess seven dimensions of mental health: mental status, knowledge of stress management, behavioural patterns, risk perception, academic stress, family relationships as well as peer relationships	
26. Rahali, <i>et al.</i> <sup>109</sup> (2020)	Morocco	NR	NR	NR	KMO Index and Bartlett's test	
27. Marelli, <i>et al</i> . <sup>53</sup> (2020)	Italy	Range = 19–67	400	NR	PSQI and BAI (Italian version)	
28. Sartorao Filho, <i>et al</i> . <sup>110</sup> (2020)	Brazil	Range = 19–30	347	25.6	GAD-7 for anxiety and PHQ-9 for depression questionnaires	
29. Balhara, <i>et al</i> . <sup>62</sup> (2020)	India	Average = 19.6 ± 1.9 (median = 19; IQR = 18–20.7)	128	40.0	PHQ 9 and GAD 7 for depression and anxiety, IGDSF scale for the severity of disordered gaming; ten point visual analog scales for concern about the academics in the form of end semester examination and stress experienced due to COVID 19	
30. Waseem, et al. <sup>111</sup> (2020)	Pakistan	Range = 18–23	450	22.9	Impact of Event scale revised version	
31. Lin, et al. <sup>112</sup> (2020)	China	Range = 18–29	2,086	NR	Health Belief Model	
32. Zhi, et al. <sup>113</sup> (2020)	China	Range = 18–23 and ≥24	420	10.2	General information questionnaire and the PSS (Chinese Version)	
33. Anan, et al. <sup>91</sup> (2020)	China	Range = 18–30	252	40.5	PHQ-9, GAD-7 and PHQ-15	
34. Al- Tammemi, <i>et</i> <i>al</i> . <sup>114</sup> (2020)	Jordan	Range = 18–38	381	47.7	10-item Kessler Psychological Distress Scale	
35. Mechili, <i>et al</i> . <sup>71</sup> (2020)	Albania	≥18	863	11.3	PHQ-9 to measure depression levels and monitor severity	
36. Khodabakhshi- koolaee <sup>115</sup> (2020)	Iran	NR	15	NR	Van Manen Phenomenology approach	
37. Huckins, et al. <sup>116</sup> (2020)	USA	Range = 18–22	217	NR	PHQ-4	
38. Wang, et al. <sup>93</sup> (2020)	China	Range = 20–40	285	NR	PHQ-9, GAD-7 scale and Sleep duration	
39. Zhang, et al. <sup>54</sup> (2020)	China	Average = 20	66	37.9	IPAQ-S, PSQI, DASS-21 and BPAQ	
40. Suryadevara, <i>et</i> <i>al</i> . <sup>117</sup> (2020)	India	Range = 18–24	500	34.8	DASS-21	
41. Chang, et al. <sup>63</sup> (2020)	China	Range = 19–22	3,881	36.9	GAD-7 and PHQ-9	
42. Naser, et al. <sup>64</sup> (2020)	Jordan	The majority (90.6%) range = 18–29	1,165	46.2	PHQ-9 and GAD-7	
43. Xin, et al. <sup>118</sup> (2020)	China	19.9 ± 1.6	24,378	32.2	Structural equation modelling	

NR = not reported; GAD-7 = generalized anxiety disorder scale; COPE = coping behaviour questionnaire; PHQ-9 = patient health questionnaire-9; MSPSS = multidimensional perceived support scale; DASS-21 = depression, anxiety and stress scale; IQR = interquartile range; FCV-19S = fear of COVID-19 scale; WHOQOL-bref = World Health Organization quality of life-bref; BAI = Beck anxiety inventory; PSS = perceived stress scale; FFMQ-SF = five facets mindfulness questionnaire short form; CAMS-CR = cognitive and affective mindfulness scale-revised; MLQ = meaning of life questionnaire; PANAS = positive and negative emotion scale; SRQ = stress response questionnaire; PSQI = Pittsburgh sleep quality index scale; OCS = obsession with COVID-19 scale; KMO = Kaiser-Meyer-Olkin; IGDSF = Internet Gaming Disorder Short Form 9; IPAQ-SF = international physical activity questionnaire-short form; BPAQ = Buss Perry aggressive questionnaire; PCL = PTSD check list; ASD = acute stress disorder scale; TAS-20 = 20-item Toronto alexithymia scale; STAI = State-Trait Anxiety Inventory; CES-D = Center for Epidemiologic Studies Depression Scale; SRA = self-reported Altruism scale; TTM = transtheoretical model; PTGI = post-traumatic growth inventory; ACE = adverse childhood experiences; CD-RISC = Connor-Davidson resiliencescale; PWB = psychological well-being; ISI = 7-item insomnia severity index; BIS-11 = Barratt impulsiveness scale-11; BSI-18 = briefsymptom inventory.

Review | 185

Table 1 (cont'd.): Selected studies for the scoping review  $(N = 90)^{9,31,33,34,52-72,91-161}$ 

Author & year of	Country	Age in years	Sample	Percentage of males	Research tools	
publication				or mares		
44. Liu, et al. <sup>65</sup> (2020)	China	Range = 18–27	217	41.5	PHQ-9 and GAD-7	
45. Tang, et al. <sup>55</sup> (2020).	China	Range = 18–27	2,485	38.6	The 17 item PCL (civilian version) , PHQ-9, Sleep duration, Duration of home-quarantine and Exposure	
46. Wang, et al. <sup>119</sup> (2020)	China	Range = 16–50	44,447	45.5	Zung's Self-rating Anxiety Scale and the Center for Epidemiologic Studies Depression Scale	
47. Li, et al. 120 (2021)	China	NR	1,442	NR	Kessler 6-item Psychological Distress Scale, acute stress reaction and the Impact of Event Scale-Revised	
48. Odriozola- González, <i>et</i> <i>al</i> . <sup>121</sup> (2020)	Spain	NR	2,530	33.9	DASS-21 and the Impact of Event Scale	
49. Hernández- Sánchez, <i>et</i> <i>al</i> . <sup>122</sup> (2020)	Latin America	Range = 18–69	934	NR	Self-report questionnaires, Entrepreneurial Orientation Questionnaire (COE in Spanish), Psychological need satisfaction and optimism scale of the questionnaire	
50. Salman, <i>et al</i> . <sup>123</sup> (2020)	Pakistan	Mean = $21.7 \pm 3.5$	1,134	NR	GAD-7, PHQ-9, sources of distress (14-items) and the coping strategies (Brief-COPE)	
51. Tadesse, <i>et al</i> . 124 (2020)	Ethiopia	Range = 16–20	408	52.4	DASS-21, 20-items for knowledge, eight items for attitude, and 12-items for the practice of preventive measures	
52. Irawan, <i>et al</i> . <sup>125</sup> (2020)	Indonesia	NR	30	50.0	Phenomenology method (Unstructured interview and documentation)	
53. Dangi and George <sup>126</sup> (2020)	India	Range = 16–35	1,562	NR	12 items Likert scale to assess psychological perception on terms of anxiety	
54. Islam, <i>et al</i> . <sup>127</sup> (2020)	Bangladesh	Range = 18–29	3,122	59.5	DASS-21 scale assessed depression, anxiety\ and stress	
55. Ojewale <sup>128</sup> (2020)	Nigeria	Mean = $21 \pm 2.9$	386	39.9	The Hospital Anxiety and Depression scale	
56. Liu, <i>et al</i> . <sup>129</sup> (2020)	China	Mean = ≤22	509	34.6	Self-Rating Anxiety Scale and Center for Epidemiological Studies Depression Scale	
57. Arënliu and Bërxulli <sup>130</sup> (2020)	Kosovo	Range = 17–37	158	21.5	Kessler 10 Distress scale	
58. Pagnini, <i>et al</i> . <sup>131</sup> (2021)	Italy	Range = 18–34	436	30.5	NR – a qualitative data collection	
59. Ye, <i>et al</i> . <sup>132</sup> (2020)	China	Mean = 22	7,800	38.5	ASD, nine-item scale adapted from the checklist of SARS-related stressors, 10-item Connor-Davidson Resilience Scale, an eight-item scale adapted from the MSPSS and eight-item scale adapted from the revised version of the Ways of Coping	
60. Olmos- Gómez <sup>133</sup> (2020)	Spain	Mean = 22	441	NR	A quantitative questionnaire developed by the researchers to assess learning environments and psychological factors	
61. Xiao, et al. <sup>66</sup> (2020).	China	Range = 17–25	933	70.1	Self-administrated, 84-item questionnaire, GAD-7 and PHQ-9	
62. Liu, et al. <sup>134</sup> (2020)	China	NR	198	34.3	Somatic Self-rating Scale includes 20 items (scored from 1–4) that cover somatic, anxiety, depression and mixed anxiety-depression symptoms.	
63. Husky, et al. 135 (2020)	France	Range = 18–19	219	32.9	A quantitative questionnaire developed by the researchers to assess stress and anxiety	
64. Elmer, <i>et al.</i> <sup>136</sup> (2020)	Switzerland	NR	212	NR	Somatic Self-rating Scale	
65. Yang, et al.137 (2020)	China	NR	384	46.3	Scale of the 2019-nCoV coronavirus victimisation experience, scale of the positive thinking, scale of the resilience and scale of the mental health	

NR = not reported; GAD-7 = generalized anxiety disorder scale; COPE = coping behaviour questionnaire; PHQ-9 = patient health questionnaire-9; MSPSS = multidimensional perceived support scale; DASS-21 = depression, anxiety and stress scale; IQR = interquartile range; FCV-19S = fear of COVID-19 scale; WHOQOL-bref = World Health Organization quality of lifebref; BAI – Beck anxiety inventory; PSS = perceived stress scale; FFMQ-SF = five facets mindfulness questionnaire short form; CAMS-CR = cognitive and affective mindfulness scale-revised; MLQ = meaning of life questionnaire; PANAS = positive and negative emotion scale; SRQ = stress response questionnaire; PSQI = Pittsburgh sleep quality index scale; OCS = obsession with COVID-19 scale; KMO = Kaiser-Meyer-Olkin; IGDSF = Internet Gaming Disorder Short Form 9; IPAQ-SF = international physical activity questionnaire-short form; BPAQ = Buss Perry aggressive questionnaire; PCL = PTSD check list; ASD = acute stress disorder scale; TAS-20 = 20-item Toronto alexithymia scale; STAI = State-Trait Anxiety Inventory; CES-D = Center for  $\label{eq:pidemiologic} Epidemiologic Studies Depression Scale; SRA = self-reported Altruism scale; TTM = transtheoretical model; PTGI = post-traumatic growth inventory; ACE = adverse childhood experiences; CD-RISC = Connor-Davidson resilience scale; PWB = psychological well-being: ISI = 7-item insomnia severity index; BIS-11 = Barrattim pulsiveness scale = 11; BSI-18 = brief symptom inventory.$ 

Table 1 (cont'd.): Selected studies for the scoping review (N = 90) $^{9,31,33,34,52-72,91-161}$ 

Author & year of publication	Country	Age in years	Sample	Percentage of males	Research tools
66. Khan, et al. 138 (2020)	Bangladesh	Range = 20–24	505	NR	DASS-21, Home-quarantine activities and extra-physical stressors perceived as psychological discomfort, Self- reported physical symptoms and Impact of Event Scale
67. Aqeel, <i>et al</i> . 139 (2021)	Pakistan	Range = 16–25	500	NR	Beck Depression Scale, BAI, Revised Illness Perception Questionnaire and The Warwick-Edinburgh Mental Well- being Scale
68. Cao, et al. <sup>67</sup> (2020)	China	NR	7,143	30.3	GAD-7
69. Torun and Torun <sup>140</sup> (2020)	Turkey	Mean = $22.10 \pm 2.69$	275	39.3	Impact of Events Scale-Revise and PSS
70. Li, et al. 141 (2020)	China	Mean = 19.6	555	NR	PANAS and PHQ-4
71. Sögüt, <i>et al</i> . <sup>142</sup> (2020)	Turkey	Range = 19–22	972	NR	Survey Form and BAI
72. Tang, et al. <sup>57</sup> (2020)	China	Range = 16–27	2,501	NR	TAS-20, PCL (Civilian Version) and PHQ-9
73. Aker and Mıdık <sup>143</sup> (2020)	Turkey	NR	2,051	NR	40 open- and close-ended questions developed by the researchers
74. Ma and Miller <sup>92</sup> (2020)	China	Range = 18–53	182	NR	STAI and Perceived Social Support Scale
75. Patsali, <i>et al</i> . <sup>144</sup> (2020)	Greece	NR	NR	431	CES-D as the measure for depression and an algorithm were used to identify cases of major depression
76. Feng, et al. 145 (2020)	China	Mean = $19.76 \pm 2.23$	1,346	27.0	SRA scale
77. Kapasia, <i>et al</i> . <sup>146</sup> (2020)	India	Median = 21 (63.4% were ≤21; 36.6% were ≥22)	232	50.0	A quantitative questionnaire developed by the researchers to evaluate the learning status, mode of learning, opinion on educational decisions, and problems due to the lockdown.
78. Islam, <i>et al</i> . <sup>68</sup> (2020)	Bangladesh	Group $1 = 17-20$ Group $2 = 21-24$ Group $3 = >24$	476	67.2	PHQ-9 and GAD-7
79. Ataş and Yildirim <sup>147</sup> (2020)	Turkey	NR	355	46.4	General questionnaire
80. Rajab, et al. <sup>148</sup> (2020)	KSA	The majority (60.1%) born between 1997–2012	208	45.2	General questionnaire
81. Zhao, et al. <sup>72</sup> (2020)	Korea, Japan and China	Korea (mean age = $23.14 \pm 0.15$ ) China (mean age = $23.63 \pm 0.18$ ) Japan (mean age = $23.08 \pm 4.78$ )	821	Korea = 41.5 China = 29.5 Japan = 40.0	PHQ-9
82. Romero- Blanco, <i>et al</i> . 149 (2020)	Spain	Mean = $20.5 \pm 4.56$	213	19.2	IPAQ-SF, EuroQol 5D, PREDIMED questionnaire, and TTM
83. Sundarasen, <i>et</i> <i>al</i> . <sup>150</sup> (2020)	Malaysia	The majority (85%) range = 19–25	983	33.6	Zung's self-rating anxiety scale
84. Chi, et al. <sup>58</sup> (2020)	China	Mean = $20.6 \pm 1.9$	2,038	37.0	Zung's self-rating anxiety Scale, PHQ-9, PCL, PTGI, Sociodemographic Correlates, ACE Questionnaire, the adult attachment scale (AAS), CD-RISC, and the subjective socioeconomic status scale
85. Vanaken, <i>et al.</i> <sup>151</sup> (2020)	Belgium	T1: Mean = 19.44 ± 1.40; Range = 17–28 T2: Mean = 19.51 ± 1.31; Range = 18–27	T1: 380 T2: 246	T1: 11.8 T2: 10.1	The impact of event scale with modifications for COVID-19; DASS-21; PWB, the social support list, and the stress-reactive rumination scale

NR = not reported; GAD-7 = generalized anxiety disorder scale; COPE = coping behaviour questionnaire; PHQ-9 = patient health questionnaire-9; MSPSS = multidimensional perceived support scale; DASS-21 = depression, anxiety and stress scale; IQR = interquartile range; FCV-19S = fear of COVID-19 scale; WHOQOL-bref = World Health Organization quality of life-bref; BAI = Beck anxiety inventory; PSS = perceived stress scale; FFMQ-SF = five facets mindfulness questionnaire short form; CAMS-CR = cognitive and affective mindfulness scale-revised; MLQ = meaning of life questionnaire; PANAS = positive and negative emotion scale; SRQ = stress response questionnaire; PSQI = Pittsburgh sleep quality index scale; OCS = obsession with COVID-19 scale; KMO = Kaiser-Meyer-Olkin; IGDSF = Internet Gaming Disorder Short Form 9; IPAQ-SF = international physical activity questionnaire-short form; BPAQ = Buss Perry aggressive questionnaire; PCL = PTSD check list; ASD = acute stress disorder scale; TAS-20 = 20-item Toronto alexithymia scale; STAI = State-Trait Anxiety Inventory; CES-D = Center for Epidemiologic Studies Depression Scale; SRA = self-reported Altruism scale; TTM = transtheoretical model; PTGI = post-traumatic growth inventory; ACE = adverse childhood experiences; CD-RISC = Connor-Davidson resiliencescale; PWB = psychological well-being: ISI = 7-item insomnias everity index; BIS-11 = Barrattimpulsiveness cale = 11; BSI-18 = briefsymptom inventory.

Table 1 (cont'd.): Selected studies for the scoping review (N = 90) $^{9,31,33,34,52-72,91-161}$ 

Author & year of publication	Country	Age in years	Sample	Percentage of males	Research tools	
86. Amerio, <i>et al</i> . <sup>69</sup> (2020)	Northern Italy	Mean = $22.02 \pm 2.88$	8,177	50.1	PHQ-9, GAD-7, ISI, The BIS-11, and the short form 12-Item health survey	
87. Baiano, et	Italy	T0: Mean = $23.84 \pm 2.4$	T0: 31	T0: 54.8	Worry was assessed by the Penn State worry questionnaire	
al. <sup>152</sup> (2020)			anxiety was assessed by the anxiety sensitivity index, and trait mindfulness was assessed by the mindful attention awareness scale			
88. Ramos- Morcillo, <i>et</i> <i>al</i> . 153 (2020)	Spain	Range = 18–50	32	25.0	NR – online semi-structured interviews	
89. Wang and Zhao <sup>154</sup> (2020)	China	Range = 18–24	3,611	40.2	Self-rating anxiety scale	
90. Kecojevic, et al. <sup>155</sup> (2020)	USA	Mean = $20.4 \pm 2.9$ (Median = 19; Range = $18-37$ )	162	28.4	Descriptive questions and to assess levels of depression, anxiety and somatic distress, the authors used BSI-18	

NR = not reported; GAD-7 = generalized anxiety disorder scale; COPE = coping behaviour questionnaire; PHQ-9 = patient health questionnaire-9; MSPSS = multidimensional perceived support scale; DASS-21 = depression, anxiety and stress scale; IQR = interquartile range; FCV-19S = fear of COVID-19 scale; WHOQOL-bref = World Health Organization quality of lifebref; BAI = Beck anxiety inventory; PSS = perceived stress scale; FFMQ-SF = five facets mindfulness questionnaire short form; CAMS-CR = cognitive and affective mindfulness scale-revised; MLQ = meaning of life questionnaire; PANAS = positive and negative emotion scale; SRQ = stress response questionnaire; PSQI = Pittsburgh sleep quality index scale; OCS = obsession with COVID-19 scale; KMO = Kaiser-Meyer-Olkin; IGDSF = Internet Gaming Disorder Short Form 9; IPAQ-SF = international physical activity questionnaire-short form; BPAQ = Buss Perry aggressive questionnaire; PCL = PTSD check list; ASD = acute stress disorder scale; TAS-20 = 20-item Toronto alexithymia scale; STAI = State-Trait Anxiety Inventory; CES-D = Center for Epidemiologic Studies Depression Scale; SRA = self-reported Altruism scale; TTM = transtheoretical model; PTGI = post-traumatic growth inventory; ACE = adverse childhood experiences; CD-RISC=Connor-Davidsonresiliencescale; PWB=psychological well-being; ISI=7-item insomnia severity index; BIS-11=Barrattimpulsiveness scale-11; BSI-18=brief symptom inventory.

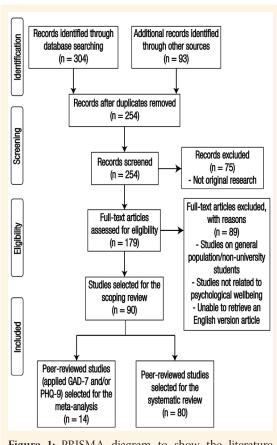


Figure 1: PRISMA diagram to show the literature identified.38

one study was removed at a time, pooled results would have remained within  $\pm$  2%, suggesting that no studies are indicated for removal. P-curve analysis revealed that the null of no effect tests for right-skewness (P Full <0.0001, P Half <0.0001) to further suggest retaining all of the studies in the final analyses. After deleting all 'outlier' studies, the forest plot showed that the overall pooled prevalence of anxiety is 24% (95% CI: 22-26%,  $I^2 = 78\%$ ,  $\tau = 0.0106$ , P < 0.01). After removing three outlier studies, the overall pooled results for anxiety symptoms did not change by >5%, and 95% CI remained overlapping;59,68,69 thus, the discussion was based on all of the analysis of studies, especially that random-effects modelling was used.

Meta-analysis of PHQ-9 revealed that 12 studies including a total of 23,927 participants contributed to the analysis. The overall pooled prevalence rate of depressive symptoms was 23.2% (95% CI: 15.7-32.9),  $\tau^2 = 0.7297$  (95% CI: 0.4704–3.1395),  $\tau = 0.8542$  (95% CI: 0.6858-1.7719),  $I^2 = 99.5\%$  (95% CI: 99.4-99.5), H = 13.59 (95% CI: 12.46-14.81) and Q (d.f.=11) =2030 (P < 0.0001) [Figure 2]. The funnel plot indicated no publication bias; furthermore, Eggers' regression confirmed the absence of publication bias ( $\beta = 8.629$ , 95% CI: -9.21-26.47, t = 0.948; P = 0.037). Sensitivity analysis revealed that if one study was removed at a time, pooled results would have remained within ± 2%, suggesting that no studies are indicated for removal; refer to sensitivity analysis plot. P-curve analysis revealed that the null of no effect tests for right-skewness: P Full <0.0001, P Half <0.0001 to further suggest retaining all of the studies in the final analyses. The observed P-curve includes 12 statistically significant (P < 0.05) results, of which 12 had a P value of <0.025; there were no non-significant results entered. The forest plot of 'outlier' studies showed that an overall pooled prevalence of depression symptoms was 22% (95% CI: 19–25%,  $I^2 = 78\%$ ,  $\tau^2 = 0.0106$ ; P < 0.01). After

Table 2: Characteristics of the research and sampled university students in selected studies (N = 90)

	the research and sampled university students in selected studies (iv = 90)						
	Domain	n (%)					
Research characteristics	Peer-reviewed						
	Yes	80 (89)					
	No (pre-print)	10 (11)					
	Research methods (Sample size range)						
	Quantitative (25-304,167)	80 (89)					
	Qualitative (15–32)	4 (4)					
	Mixed-methods (80–3,611)	6 (7)					
	Research design						
	Cross-sectional	84 (93)					
	Longitudinal	6 (7)					
	Method of data collection						
	Online self-administered structured questionnaires	78 (87)					
	Online semi-structured interviews	2 (2)					
	Online in-depth interviews	1 (1)					
	Online questionnaires of close- and open-ended questions	7 (8)					
	Structured-questionnaire administered by interviews	1 (1)					
	Phenomenology method (unstructured interview and documentation)	1 (1)					
Sampled university	Sample source						
students characteristics	From selected/targeted universities	61 (55)					
	General population/nationwide	29 (35)					
	Category of sampled students	. ,					
	Local students	84 (93)					
	International students	3 (3)					
	Mixed (local and international)	3 (3)					
	Academic level						
	Undergraduate	35 (39)					
	Postgraduate	2 (2)					
	Undergraduate and postgraduate	41 (46)					
	Not identified	12 (13)					
	Academic disciplines	12 (10)					
	Across different disciplines	49 (54)					
	Medicine	12 (13)					
	Not identified	8 (9)					
	Health sciences	7 (8)					
	Nursing	4 (4)					
	Psychology	3 (3)					
	Dentistry	2 (2)					
	Management/business studies	2 (2)					
	Other						
	Oulet	3 (3)					

removing seven outlier studies, the overall pooled results for depression symptoms did not change by >1%, and 95% CI remained overlapping;<sup>55,57,62,64,68,69,72</sup> thus, the discussion was based on all of the analysis of studies, especially that random-effects modelling was used.

# RISK OF BIAS ASSESSMENT

Overall, the quality assessment among most of the included studies (approximately 85%) had a low risk of

bias, while approximately 7% had some concerns and approximately 8% had a high risk of bias. Approximately 45% of the concerns were in the case (subject) selection dimension due to the use of convenient sampling. Only one of the studies included had an overall high risk of bias owing to limited sampling paradigm and weak data collection standard, condition recognition and evaluation [Figure 3].<sup>57</sup>

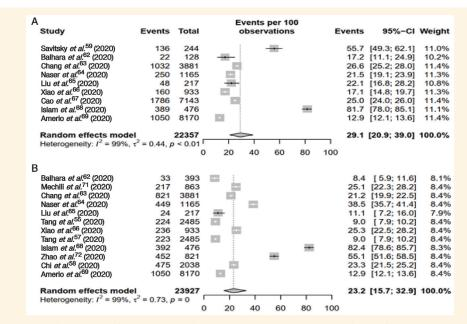


Figure 2: The prevalence rate of anxiety and depression symptoms using random effect DerSimonian and Laird meta-analyses.

Note: 1) Observations: observed odds ratio (95% confidence interval). 2) The GAD-7 scale score ranges from 0–21 and the anxiety levels are categorised as 'non-minimal = <5, 'mild = 5-9,' moderate = 10-14' and 'severe  $\geq 15$ .' The total PHQ-9 score ranges from 0-27, with scores ≥10 indicating possible depression.<sup>74</sup> 3) Non peer-reviewed articles were not included in this summary of results. Studies intended to validate measures without reporting prevalence data were also excluded.

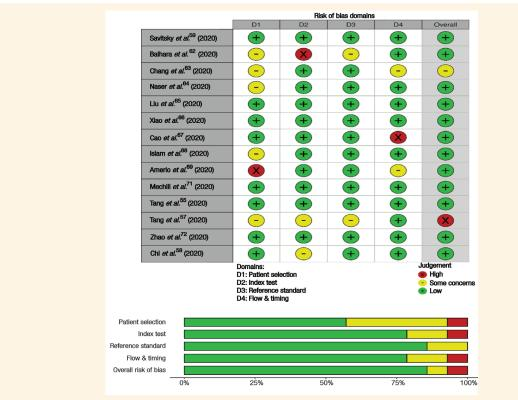


Figure 3: Detailed risk of bias traffic light plot using QUADAS-2 and summary plot.

## Discussion

Since the first identification of a novel corona virusinfected case in late 2019, the COVID-19 pandemic has worsened and involved recurrent waves of infections globally in around 219 countries and territories.75

pandemic's significant Furthermore, the overwhelming health and economic consequences are still exacerbating in many nations worldwide and have led to long-lasting transformational changes in life.<sup>76</sup> Given the importance of mental health during such a

crisis, particularly on vulnerable community segments such as university students, this study was conducted to describe the current knowledge on COVID-19 impact on university adults' psychological well-being. Its key result indicates that the overall pooled prevalence rate of anxiety symptoms was 29.1% according to GAD-7. In addition, the overall pooled prevalence rate of depressive symptoms was 23.2% according to PHQ-9. The large heterogeneity measured by I² >99% is a common issue in epidemiological systematic reviews and meta-analyses. Other than clinical differences, methodological issues such as difficulties with randomisation, early termination of studies, use of absolute rather than relative risk assessments and publication bias might all contribute to heterogeneity.

Anxiety and depression are often comorbid disorders where anxiety could potentially devolve into depression.77,78 Possible explanations associated with the prevalence of variations between anxiety and depression symptoms amongst university students could be the significant predictors of uncertainty and uncontrollability.<sup>79</sup> The pandemic has been a severe threat to many students' academic progress and aspirations.80 Therefore, the prevailing situation of future uncertainty, together with stressful events of illnesses, confinement and economic obstacles, has played a vital role in aggravating anxiety symptoms. 81,82 Simultaneously with the increasing coping capacity, social support and remodelled education strategies, depression symptoms may have less potential to proliferate. 83,84 In this context, it is worth noting that a meta-analysis study that reviewed community-based studies on depression during the COVID-19 reported a pooled prevalence of depression of 25% among the general population, compared to the current study findings at 20.45% among university students.85 Such figures underscore the importance of differentiating the severity of the COVID-19 crisis on the different community segments' psychological health. Furthermore, epidemiological investigation intended for the second year of the pandemic should shed light on the extent and nature of students' vulnerability that may differ across academic disciplines, socioeconomic and cultural contexts.

As the first COVID-19 outbreak began in China, it is noticeable that a third of the selected studies on university students' psychological well-being were carried out in China. In addition, the prevalence of psychological symptoms amidst Chinese populations could be a determinant factor for such relatively high research activity, particularly considering the different stages of the COVID-19 outbreak in that country. <sup>86</sup> In a cross-sectional study that enrolled 5,676 individuals nationwide in China, the respondents reported high

incidences of depression (53.8%) using PHQ-9, anxiety (46.7%) using GAD-7 and insomnia (29.7%) using Insomnia Severity Index.<sup>87</sup> Hence, steering a particular focus onto university students has valid inquiry roots in China. On the contrary, the number of conducted original research concerning the students' psychological wellbeing is generally limited considering the extensive spread of the pandemic over the world and the presence of thousands of universities worldwide.

The low percentage of found qualitative research (4%) and mixed-methods research (7%) in this review sample indicates the deficiency of in-depth and explorative knowledge within the context of students' psychological well-being. It is worth noting that the importance of qualitative elements in the psychological field should not be undermined whether for psychopathology investigations or psychotherapy purposes. <sup>88,89</sup> Furthermore, the use of longitudinal designs was limited to 7%. However, following a year since the emergence of the COVID-19 disease, there is greater feasibility to consider the adoption of longitudinal studies. Such designs could act as powerful aids in differentiating psychological symptoms, shifting across the different stages and waves of the COVID-19 pandemic. <sup>86,90</sup>

Despite the higher risk surrounding international students and their susceptibility to serious psychological burdens compared to other populations, they had a much lesser research focus than the local university students (93%). Such significant disparity urges the research community to pay attention to this particular segment's socio-psychological needs. Reviewed research indicated significant incidence rates of psychological distresses amongst international students during the pandemic in association with different risk factors such as gender, exposure to pandemic-related information, double-bind situation, sleep quality and graduation uncertainty.<sup>91–93</sup>

Amid the COVID-19 pandemic, university students' level of depression and anxiety was a prevailing research area with significant attention exhibited by interested researchers to assess the associations between specific covariates and these two psychological disorders. Major covariates included protection behaviour, disease awareness, beliefs and thoughts, regional differences, graduate student status, economic status, living environment and access to telecommunication technology.<sup>66,67,69,72</sup> However, there is a shortage of studies investigating many important variables that impact university students' psychological wellbeing. These could include the information-seeking behaviour, exposure to media, online learning strategies, social connectedness behaviours and remodelled education approaches adopted by universities during the pandemic. From a geographical

point of view, there is an clear need to encourage research assessing university students' psychological well-being in the different countries affected by the pandemic, with more focus required in the African and Middle Eastern countries suffering severe economic and health burdens.

## Conclusion

One of the significant identified research gaps is that there has been a shortage in research addressing the impact of the COVID-19 pandemic on university students' psychological well-being through an indepth and holistic inquiry approach, which reflects the need for qualitative research. The meta-analysis findings indicate that anxiety symptoms are more prevalent than depression symptoms in the first year of the pandemic. Hence, following-up and controlling the situation demands academic decision-makers and interested researchers to deploy sustainable metrics beyond cross-sectional methods and consider action research models. Future research should focus on identifying and studying the risk factors of mental distress among university students, particularly in linkage with online education and changing learning trends. Students' contextual and individual factors also represent a vital area for current psychology to be scientifically investigated between high and lowincome countries.

Furthermore, research investigating students' mental health and subjective well-being on a longitudinal basis should be placed at the forefront of universities' management priorities. Imperatively, universities' efforts at different academic disciplines to foster a psychological well-being-friendly environment for their students must be studied and reported through research; hence, positive experiences and learned lessons could be inspired to optimise mental health and counselling programmes. Universities should also ensure that their counselling centres have accessible services and structured mitigation strategies for protecting and enhancing students' psychological well-being. These services could include providing online resources and conducting active virtual group discussion sessions, which should be largely focused on positive coping, mindfulness practices, physical activity, adaptive lifestyle and health behaviour, healthy diet, good sleep hygiene and safe alternatives of social connectedness.

## AUTHORS' CONTRIBUTION

AE and HJ contributed to the conception and design

of the work. AE, AD and MH were involved in search strategy, search methodology, article reviews, data curation and extraction and assessment of quality studies. HJ performed all formal data analyses. All authors were involved in drafting the manuscript and approved the final version.

#### References

- World Health Organization. Coronavirus Disease (COVID-19) - Events As They Happen. From: https://www.who.int/ emergencies/diseases/novel-coronavirus-2019/events-as-theyhappen Accessed: Jun 2021
- Yuan J, Li M, Lv G, Lu ZK. Monitoring transmissibility and mortality of COVID-19 in Europe. Int J Infect Dis 2020; 95:311–15. https://doi.org/10.1016/j.ijid.2020.03.050.
- Buheji M, Buhiji AR. Designing intelligent system for stratification of COVID-19 asymptomatic patients. Am J Med Med Sci 2020; 10:246-57. https://doi.org/10.5923/j.ajmms.20 201004.17.
- Buheii M, Jahrami H, Dhahi AS, Minimising stress exposure during pandemics similar to COVID-19. Int J Psychol Behav Sci 2020; 10:9-16. https://doi.org/10.5923/j.ijpbs.20201001.02.
- Ali SA, Baloch M, Ahmed N, Ali AA, Iqbal A. The outbreak of Coronavirus Disease 2019 (COVID-19)—An emerging global health threat. J Infect Public Health 2020; 13:644-46. https:// doi.org/10.1016/j.jiph.2020.02.033.
- World Health Organization. COVID-19 Weekly Epidemiological Update 29 December 2020. From: https://apps.who.int/iris/ handle/10665/338325 Accessed: Jun 2021
- World Health Organization. Mental Health and Psychosocial Considerations During the COVID-19 Outbreak. From: https://www.who.int/docs/default-source/coronaviruse/ mental-health-considerations.pdf Accessed: Jun 2021
- Qian M, Wu Q, Wu P, Hou Z, Liang Y, Cowling BJ, et al. Psychological responses, behavioral changes and public perceptions during the early phase of the COVID-19 outbreak in China: A population based cross-sectional survey. BMJ Open [In press] 2022. https://doi.org/10.1101/2020.02.18.20024448.
- Huang Y, Zhao N. Generalized anxiety disorder, depressive symptoms and sleep quality during COVID-19 outbreak in China: A web-based cross-sectional survey. Psychiatry Res 2020; 288:112954. https://doi.org/10.1016/j.psychres.2020.112954.
- 10. Ho CS, Chee CY, Ho RC. Mental health strategies to combat the psychological impact of COVID-19 beyond paranoia and panic. Ann Acad Med Singap 2020; 49:155-60. https://doi. org/10.47102/annals-acadmedsg.202043.
- Alsalman A, Jahrami H, Mubarak H, Aljabal M, Abdulnabi M, Yusuf A, et al. The psychological impact of COVID-19 pandemic on the population of Bahrain. Acta Biomed 2020; 91:e2020131. https://doi.org/10.23750/abm.v91i4.10336.
- Van Bavel JJ, Baicker K, Boggio PS, Capraro V, Cichocka A, Cikara M, et al. Using social and behavioural science to support COVID-19 pandemic response. Nat Hum Behav 2020; 4:460-71. https://doi.org/10.1038/s41562-020-0884-z.
- 13. Pfefferbaum B, North CS. Mental health and the Covid-19 pandemic. N Engl J Med 2020; 383:510-12. https://doi.org/10.1056/ NEJMp2008017.
- 14. Zuccoli GS, Saia-Cereda VM, Nascimento JM, Martins-de-Souza D. The energy metabolism dysfunction in psychiatric disorders postmortem brains: Focus on proteomic evidence. Front Neurosci

- 2017; 11:493. https://doi.org/10.3389/fnins.2017.00493.
- 15. Bennett FC, Molofsky AV. The immune system and psychiatric disease: A basic science perspective. Clin Exp Immunol 2019; 197:294-307. https://doi.org/10.1111/cei.13334.
- 16. Larkin KT, Chantler PD. Stress, depression, and cardiovascular disease. In: Cardiovascular Implications of Stress and Depression. London: Academic Press, 2020. Pp.1-12. https://doi.org/10.1016 /b978-0-12-815015-3.00001-5.
- 17. The Sleep Health Foundation. Getting good sleep during the COVID-19 Pandemic. From: https://www.sleephealthfoundati on. org. au/getting-good-sleep-during-the-covid-19-pandemic.html Accessed: Jun 2021.
- 18. Naja F, Hamadeh, R. Nutrition amid the COVID-19 Pandemic: A multi-level framework for action. Eur J Clin Nutr 2020; 74:1117-21. https://doi.org/10.1038/s41430-020-0634-3.
- 19. Hammami A, Harrabi B, Mohr M, Krustrup P. Physical activity and coronavirus disease 2019 (COVID-19): Specific recommendations for home-based physical training. Manag Sport Leis 2020; 26-31. https://doi.org/10.1080/23750472.2020.1757494.
- 20. Jahrami H, BaHammam AS, Bragazzi NL, Saif Z, Faris M, Vitiello MV. Sleep problems during the COVID-19 pandemic by population: A systematic review and meta-analysis. J Clin Sleep Med 2021; 17:299-313. https://doi.org/10.5664/jcsm.8930.
- 21. da Silva ML, Rocha RSB, Buheji M, Jahrami H, Cunha KDC. A systematic review of the prevalence of anxiety symptoms during coronavirus epidemics. J Health Psychol 2021; 26:115-25. https://doi.org/10.1177/1359105320951620.
- 22. Kola L, Kohrt BA, Hanlon C, Naslund JA, Sikander S, Balaji M, et al. COVID-19 mental health impact and responses in lowincome and middle-income countries: Reimagining global mental health. Lancet Psychiatry 2021; 8:535-50. https://doi. org/10.1016/S2215-0366(21)00025-0.
- Ammar A, Mueller P, Trabelsi K, Chtourou H, Boukhris O, Masmoudi L, et al. Psychological consequences of COVID-19 home confinement: The ECLB-COVID19 multicenter study. PloS One 2020; 15:e0240204. https://doi.org/10.1371/journal. pone.0240204.
- Passavanti M, Argentieri A, Barbieri DM, Lou B, Wijayaratna K, Mirhosseini AS, et al. The psychological impact of COVID-19  $\,$ and restrictive measures in the world. J Affect Disord 2021; 283:36-51. https://doi.org/10.1016%2Fj.jad.2021.01.020.
- Nurunnabi M, Almusharraf N, Aldeghaither D. Mental health and well-being during the COVID-19 pandemic in higher education: Evidence from G20 countries. J Public Health Res 2021; 9:2010. https://doi.org/10.4081/jphr.2020.2010.
- 26. Xiong J, Lipsitz O, Nasri F, Lui LM, Gill H, Phan L, et al. Impact of COVID-19 pandemic on mental health in the general population: A systematic review. J Affect Disord 2020; 277:55-64. https://doi.org/10.1016%2 Fj. jad. 2020.08.001.
- 27. Bruine de Bruin W. Age differences in COVID-19 risk perceptions and mental health: Evidence from a national US survey conducted in March 2020. J Gerontol B Psychol Sci Soc Sci 2021; 76:e24-9. https://doi.org/10.1093/geronb/gbaa074
- $United \, Nations. \, Every one \, Included; Social \, Impact of \, COVID-19.$ From: https://www.un.org/development/desa/dspd/everyoneincluded-covid-19.html Accessed: Jun 2021.
- Soest TV, Bakken A, Pedersen W, Sletten MA. Life satisfaction among adolescents before and during the COVID-19 pandemic. Tidsskr Nor Laegeforen 2020; 140. https://doi.org/10.4045/tid sskr.20.0437.
- Sahu P. Closure of universities due to coronavirus disease 2019 (COVID-19): Impact on education and mental health of students and academic staff. Cureus 2020; 12:e7541. https://doi. org/10.7759/cureus.7541.
- Silva PG, de Oliveira CA, Borges MM, Moreira DM, Alencar PN, Avelar RL, et al. Distance learning during social seclusion by COVID-19: Improving the quality of life of undergraduate

- dentistry students. Eur J Dent Educ 2020; 25:124-34. https:// doi.org/10.1111/eje.12583.
- Adedoyin OB, Soykan E. Covid-19 pandemic and online learning: The challenges and opportunities. Interact Learn Environ 2020; 1-13. https://doi.org/10.1080/10494820.2020.1813180.
- Yehudai M, Bender S, Gritsenko V, Konstantinov V, Reznik A, Isralowitz R. COVID-19 fear, mental health, and substance misuse conditions among university social work students in Israel and Russia. Int J Ment Health Addict 2022; 20:316-23. https://doi.org/10.1007/s11469-020-00360-7.
- Nguyen HT, Do BN, Pham KM, Kim GB, Dam HT, Nguyen TT, et al. Fear of COVID-19 scale—associations of its scores with health literacy and health-related behaviors among medical students. Int J Environ Res Public Health 2020; 17:4164. https:// doi.org/10.3390/ijerph17114164.
- Jones HE, Manze M, Ngo V, Lamberson P, Freudenberg N. The impact of the COVID-19 pandemic on college students' health and financial stability in New York City: Findings from a population-based sample of City University of New York (CUNY) students. J Urban Health 2021; 98:187–96. https://doi. org/10.1007/s11524-020-00506-x.
- Arksey H, O'Malley L. Scoping studies: Towards a methodological framework. Int J Soc Res Methodol 2005; 8:19-32. https://doi.org/10.1080/1364557032000119616.
- Munn Z, Peters MD, Stern C, Tufanaru C, McArthur A, Aromataris E. Systematic review or scoping review? Guidance for authors when choosing between a systematic or scoping review approach. BMC Med Res Methodol 2018; 18:143. https://doi.org/10.1186/s12874-018-0611-x.
- Tricco AC, Lillie E, Zarin W, O'Brien KK, Colquhoun H, Levac D, et al. PRISMA extension for scoping reviews (PRISMA-ScR): Checklist and explanation. Ann Intern Med 2018; 169:467-73. https://doi.org/10.7326/M18-0850.
- Pham MT, Rajić A, Greig JD, Sargeant JM, Papadopoulos A, McEwen SA. A scoping review of scoping reviews: Advancing the approach and enhancing the consistency. Res Synth Methods 2014; 5:371-85. https://doi.org/10.1002/jrsm.1123.
- Ryff CD. Happiness is everything, or is it? Explorations on the meaning of psychological well-being. J Pers Soc Psychol 1989; 57:1069-81. https://doi.org/10.1037/0022-3514.57.6.1069.
- 41. Huppert FA. Psychological well-being: Evidence regarding its causes and consequences. Appl Psychol: Health Well-Being 2009; 1:137-64. https://doi.org/10.1111/j.1758-0854.2009.01008.x.
- Salkind NJ. Encyclopedia of Research Design. Thousand Oaks: SAGE Publications, 2010. https://doi.org/10.4135/9781412961288.
- Sinharay S. Jackknife Methods. In: Peterson P. Baker E, McGaw B, Eds. International Encyclopedia of Education, 3rd ed. New Jersey: Elsevier, 2010. Pp. 229-31. https://doi.org/10.1016/B978-0-08-044894-7.01338-5.
- Godavitarne C, Robertson A, Ricketts DM, Rogers BA. Understanding and interpreting funnel plots for the clinician. Br J Hosp Med (Lond) 2018; 79:578-83. https://doi.org/10.12968/ hmed.2018.79.10.578.
- Lin L, Chu H. Quantifying publication bias in meta-analysis. Biometrics 2018; 74:785-94. https://doi.org/10.1111/biom.12817.
- van Aert RC, Wicherts JM, van Assen MA. Conducting metaanalyses based on p values: Reservations and recommendations for applying p-uniform and p-curve. Perspect Psychol Sci 2016; 11:713-29. https://doi.org/10.1177/1745691616650874.
- Whiting PF, Rutjes AW, Westwood ME, Mallett S, Deeks JJ, Reitsma JB, et al. QUADAS-2: A revised tool for the quality assessment of diagnostic accuracy studies. Ann Intern Med 2011; 155:529-36. https://doi.org/10.7326/0003-4819-155-8-2011101
- Ballard M, Montgomery P. Risk of bias in overviews of reviews: A scoping review of methodological guidance and four-item checklist. Res Synth Methods 2017; 8:92-108. https://doi.org/10.1002/

jrsm.1229.

- 49. Page MJ, McKenzie JE, Higgins JPT. Tools for assessing risk of reporting biases in studies and syntheses of studies: A systematic review. BMJ Open 2018; 8:e019703. https://doi. org/10.1136/bmjopen-2017-019703.
- 50. Jordan P, Shedden-Mora MC, Löwe B. Psychometric analysis of the Generalized Anxiety Disorder scale (GAD-7) in primary care using modern item response theory. PLoS One 2017; 12:e0182162. https://doi.org/10.1371/journal.pone.0182162.
- 51. Kim YE, Lee B. The psychometric properties of the patient health questionnaire-9 in a sample of Korean university students. Psychiatry Investig 2019; 16:904-10. https://doi.org/10.30773/
- 52. Li X, Lv S, Liu L, Chen R, Chen J, Liang S, et al. COVID-19 in Guangdong: Immediate Perceptions and Psychological Impact on 304,167 College Students. Front Psychol 2020; 11:2024. https://doi.org/10.3389/fpsyg.2020.02024.
- 53. Marelli S, Castelnuovo A, Somma A, Castronovo V, Mombelli S, Bottoni D, et al. Impact of COVID-19 lockdown on sleep quality in university students and administration staff. J Neurol 2021; 268:8-15. https://doi.org/10.1007/s00415-020-10056-6.
- 54. Zhang Y, Zhang H, Ma X, Di Q. Mental health problems during the COVID-19 pandemics and the mitigation effects of exercise: A longitudinal study of college students in China. Int J Environ Res Public Health 2020; 17:3722. https://doi.org/10.3390/ijerph 17103722.
- 55. Tang W, Hu T, Hu B, Jin C, Wang G, Xie C, et al. Prevalence and correlates of PTSD and depressive symptoms one month after the outbreak of the COVID-19 epidemic in a sample of homequarantined Chinese university students. J Affect Disord 2020; 274:1-7. https://doi.org/10.1016/j.jad.2020.05.009.
- $Khattar\,A, Jain\,PR, Quadri\,SM.\,Effects\,of\,the\,disastrous\,pandemic$ COVID 19 on learning styles, activities and mental health of young Indian students-a machine learning approach. 2020 4th International Conference on Intelligent Computing and Control Systems (ICICCS) 2020; IEEE:1190-5.
- 57. Tang W, Hu T, Yang L, Xu J. The role of alexithymia in the mental health problems of home-quarantined university students during the COVID-19 pandemic in China. Pers Individ Dif 2020; 165:110131. https://doi.org/10.1016/j.paid.2020.110131.
- 58. Chi X, Becker B, Yu Q, Willeit P, Jiao C, Huang L, et al. Prevalence and psychosocial correlates of mental health outcomes among Chinese college students during the coronavirus disease (COVID -19) pandemic. Front Psychiatry 2020; 11:803. https://doi.org/10.3 389/fpsyt.2020.00803.
- 59. Savitsky B, Findling Y, Ereli A, Hendel T. Anxiety and coping strategies among nursing students during the COVID-19 pandemic. Nurse Educ Pract 2020; 46:102809. https://doi.org/10.10 16/j.nepr.2020.102809.
- 60. Lechner WV, Laurene KR, Patel S, Anderson M, Grega C, Kenne DR. Changes in alcohol use as a function of psychological distress and social support following COVID-19 related university closings. Addict Behav 2020; 110:106527. https://doi.org/10.10 16/j.addbeh.2020.106527.
- 61. Sallam M, Dababseh D, Yaseen A, Al-Haidar A, Ababneh NA, Bakri FG, et al. Conspiracy beliefs are associated with lower knowledge and higher anxiety levels regarding COVID-19 among students at the University of Jordan. Int J Environ Res Public Health 2020; 17:4915. https://doi.org/10.3390/ijerph171 44915.
- 62. Balhara YP, Kattula D, Singh S, Chukkali S, Bhargava R. Impact of lockdown following COVID-19 on the gaming behavior of college students. Indian J Public Health 2020; 64:S172-6. https://doi. org/10.4103/ijph.ijph\_465\_20.
- 63. Chang J, Yuan Y, Wang D. Mental health status and its influencing factors among college students during the epidemic of COVID-19. Nan Fang Yi Ke Da Xue Xue Bao 2020; 40:171-6. https://doi.

org/10.12122/j.issn.1673-4254.2020.02.06.

- Naser AY, Dahmash EZ, Al-Rousan R, Alwafi H, Alrawashdeh HM, Ghoul I, et al. Mental health status of the general population, healthcare professionals, and university students during 2019 coronavirus disease outbreak in Jordan: A cross-sectional study. Brain Behav 2020; 10:e01730. https://doi.org/10.1002/brb3.1730.
- 65. Liu J, Zhu Q, Fan W, Makamure J, Zheng C, Wang J. Online mental health survey in a medical college in China during the COVID-19 outbreak. Front Psychiatry 2020; 11:459. https:// doi.org/10.3389/fpsyt.2020.00459.
- Xiao H, Shu W, Li M, Li Z, Tao F, Wu X, et al. Social distancing among Medical students during the 2019 Coronavirus disease pandemic in China: Disease awareness, anxiety disorder, depression, and behavioral activities. Int J Environ Res Public Health 2020; 17:5047. https://doi.org/10.3390/ijerph17145047.
- 67. Cao W, Fang Z, Hou G, Han M, Xu X, Dong J, et al. The psychological impact of the COVID-19 epidemic on college students in China. Psychiatry Res 2020; 287:112934. https://doi.org/10.10 16/j.psychres.2020.112934.
- Islam MA, Barna SD, Raihan H, Khan MN, Hossain MT. Depression and anxiety among university students during the COVID-19 pandemic in Bangladesh: A web-based cross-sectional survey. PloS One 2020; 15:e0238162. https://doi.org/10.13 71/journal.pone.0238162.
- Amerio A, Brambilla A, Morganti A, Aguglia A, Bianchi D, Santi F, et al. Covid-19 lockdown: Housing built environment's effects on mental health. Int J Environ Res Public Health 2020; 17:5973. https://doi.org/10.3390/ijerph17165973.
- El Morr C, Ritvo P, Ahmad F, Moineddin R. Effectiveness of an 8-week web-based mindfulness virtual community intervention for university students on symptoms of stress, anxiety, and depression: Randomized controlled trial. JMIR Ment Health 2020; 7:e18595. https://doi.org/10.2196/18595.
- 71. Mechili EA, Saliaj A, Kamberi F, Girvalaki C, Peto E, Patelarou AE, et al. Is the mental health of young students and their family members affected during the quarantine period? Evidence from the COVID-19 pandemic in Albania. J Psychiatr Ment Health Nurs 2021; 28:317-25. https://doi.org/10.1111/jpm.12672.
- Zhao B, Kong F, Aung MN, Yuasa M, Nam EW. Novel coronavirus (COVID-19) knowledge, precaution practice, and associated depression symptoms among university students in Korea, China, and Japan. Int J Environ Res Public Health 2020; 17:6671. https://doi.org/10.3390/ijerph17186671.
- Spitzer RL, Kroenke K, Williams JB, Löwe B. A brief measure for assessing generalized anxiety disorder: the GAD-7. Arch Intern Med 2006; 166:1092-7. https://doi.org/10.1001/archin te.166.10.1092.
- Manea L, Gilbody S, McMillan D. Optimal cut-off score for diagnosing depression with the Patient Health Questionnaire (PHQ-9): A meta-analysis. CMAJ 2012; 184:E191-6. https:// doi.org/10.1503/cmaj.110829.
- World Health Organization. WHO Coronavirus Disease (COVID-19) Dashboard. From: https://covid19.who.int/ Accessed: Jun 2021.
- Fisayo T, Tsukagoshi S. Three waves of the COVID-19 pandemic. Postgrad Med J 2021: 97:332. https://doi.org/10.1136/postgrad medj-2020-138564.
- Möller HJ, Bandelow B, Volz HP, Barnikol UB, Seifritz E, Kasper S. The relevance of 'mixed anxiety and depression'as a diagnostic category in clinical practice. Eur Arch Psychiatry Clin Neurosci 2016; 266:725-36. https://doi.org/10.1007/s00406-016-0684-7.
- Winer ES, Bryant J, Bartoszek G, Rojas E, Nadorff MR, Kilgore J. Mapping the relationship between anxiety, anhedonia, and depression. J Affect Disord 2017; 221:289-96. https://doi.org/ 10.1016/j.jad.2017.06.006.
- Grupe DW, Nitschke JB. Uncertainty and anticipation in anxiety: An integrated neurobiological and psychological perspective. Nat Rev Neurosci 2013; 14:488-501. https://doi.org/10.1038/

nrn3524.

- 80. Alemany-Arrebola I, Rojas-Ruiz G, Granda-Vera J, Mingorance-Estrada ÁC. Influence of COVID-19 on the perception of academic self-efficacy, state anxiety, and trait anxiety in college students. Front Psychol 2020; 11:570017. https://doi.org/10.3389/fpsyg.2 020.570017.
- 81. Li J, Xia Y, Cheng X, Li S. Fear of uncertainty makes you more anxious? Effect of intolerance of uncertainty on college students' social anxiety: A moderated mediation model. Front Psychol 2020; 11:565107. https://doi.org/10.3389/fpsyg.2020.565107.
- 82. Bakioğlu F, Korkmaz O, Ercan H. Fear of COVID-19 and positivity:  $Mediating \ role \ of intolerance \ of uncertainty, depression, anxiety,$ and stress. Int J Ment Health Addict 2021; 19:2369-82. https:// doi.org/10.1007/s11469-020-00331-y.
- Mariani R. Renzi A. Di Trani M. Trabucchi G. Danskin K. Tambelli R. The impact of coping strategies and perceived family support on depressive and anxious symptomatology during the coronavirus pandemic (COVID-19) lockdown. Front Psychiatry 2020; 11:587724. https://doi.org/10.3389/fpsyt.2020.587724.
- 84. Chandra Y. Online education during COVID-19: Perception of academic stress and emotional intelligence coping strategies among college students. Asian Educ Dev Stud 2020; 10:229-38. https://doi.org/10.1108/aeds-05-2020-0097.
- Notivol JB, García PG, Guzmán BO, Lasheras I, Antón RL, Santabarbara J. Prevalence of depression during the COVID-19 outbreak: A meta-analysis of community-based studies. Int J Clin Health Psychol 2021; 21:100196. https://doi.org/10.1016/j. ijchp.2020.07.007.
- 86. Duan H, Yan L, Ding X, Gan Y, Kohn N, Wu J. Impact of the COVID-19 pandemic on mental health in the general Chinese population: Changes, predictors and psychosocial correlates. Psychiatry Res 2020; 293:113396. https://doi.org/10.1016/j.psy chres.2020.113396.
- Wang M, Zhao Q, Hu C, Wang Y, Cao J, Huang S, et al. Prevalence of psychological disorders in the COVID-19 epidemic in China: A real world cross-sectional study. J Affect Disord 2021; 281:312-20. https://doi.org/10.1016/j.jad.2020.11.118.
- Binder PE, Schanche E, Holgersen H, Nielsen GH, Hjeltnes A, Stige SH, et al. Why do we need qualitative research on psychological treatments? The case for discovery, reflexivity, critique, receptivity, and evocation. Scand Psychol 2016; 3:e8. https:// doi.org/10.15714/scandpsychol.3.e8.
- Wertz FJ. Qualitative inquiry in the history of psychology. Qual Psychol 2014; 1:4-16. https://doi.org/10.1037/qup0000007.
- 90. Gray NS, O'Connor C, Knowles J, Pink J, Simkiss NJ, Williams SD, et al. The influence of the COVID-19 pandemic on mental wellbeing and psychological distress: Impact upon a single country. Front Psychiatry 2020; 11:594115. https://doi.org/10.3389/fpsyt.2 020.594115.
- 91. Anan C, Chunfeng X, Shuxin L, Lirui K, Jingjing Y, Chang L. Investigation on the mental health status and risk factors among Chinese overseas students under COVID-19 outbreak. Res Square 2020. https://doi.org/10.21203/rs.3.rs-35535/v1.
- 92. Ma H, Miller C. Trapped in a double bind: Chinese overseas student anxiety during the COVID-19 pandemic. Health Commun 2020; 36:1598-605. https://doi.org/10.1080/10410236.2020.1775439.
- 93. Wang X, Hujjaree K, Wang F. Mental health impacts for international students during the COVID-19 pandemic in China. Res Square 2020. https://doi.org/10.21203/rs.3.rs-49168/v1.
- Pham NC, Shi JR. A qualitative study on mental distress of Vietnamese students in the USA in the COVID 19 era. Asia Pac J Health Manag 2020; 3:45-57. https://doi.org/10.24083/apjhm. v15i3.459.
- Satpathy B, Ali E. A study on psychological well-being of final year management students during COVID-19 pandemic

- lockdown in India. Int J Indian Psychol 2020; 2:1-25.
- Akdeniz G, Kavakci M, Gozugok M, Yalcinkaya S, Kucukay A, Sahutogullari B. A survey of attitudes, anxiety status, and protective behaviors of the university students during the COVID -19 outbreak in Turkey. Front Psychiatry 2020; 11:695. https:// doi.org/10.3389/fpsyt.2020.00695.
- 97. Vahedian-Azimi A, Moayed MS, Rahimibashar F, Shojaei S, Ashtari S, Pourhoseingholi MA. Comparison of the severity of psychological distress among four groups of an Iranian population regarding COVID-19 pandemic. BMC psychiatry 2020; 1:1-7. https://doi.org/10.1186/s12888-020-02804-9.
- Lyons Z, Wilcox H, Leung L, Dearsley O. COVID-19 and the mental well-being of Australian medical students: impact, concerns and coping strategies used. Australas Psychiatry 2020; 6:649-52. https://doi.org/10.1177/1039856220947945.
- 99. Zolotov Y, Reznik A, Bender S, Isralowitz R. COVID-19 fear, mental health, and substance use among Israeli university students. Int J Ment Health Addict 2020; 1:230-6. https://doi. org/10.1007/s11469-020-00351-8.
- 100. Meo SA, Abukhalaf AA, Alomar AA, Sattar K, Klonoff DC. COVID-19 pandemic: impact of quarantine on medical students' mental wellbeing and learning behaviors. Pakistan J Med Sci 2020; COVID19-S4:S43. https://doi.org/10.12669/pjms.36.cov id19-s4.2809.
- 101. Bakkar M. COVID-19 Spread and psychological stress between Egyptian students. SSRN Electronic J 2020. https://doi.org/10.2 139/ssrn.3633904.
- 102. Rzymski P, Nowicki M. COVID-19-related prejudice toward Asian medical students: A consequence of SARS-CoV-2 fears in Poland. J Infect Public Health 2020; 6:873-6. https://doi. org/10.1016/j.jiph.2020.04.013.
- 103. Haider AS, Al-Salman S. Dataset of Jordanian university students' psychological health impacted by using e-learning tools during COVID-19. Data in brief 2020; 32:106104. https://doi. org/10.1016/j.dib.2020.106104.
- 104. Yu Y, Yu Y, Li B. Effects of mindfulness and meaning in life on psychological distress in Chinese university students during the COVID-19 epidemic: A chained mediation model. Asian J Psychiatr 2020; 53:102211. https://doi.org/10.1016/j.ajp.2020.1 02211.
- 105. Zhang X, Li X, Liao Z, Zhao M, Zhuang Q. Evaluation of psychological stress in scientific researchers during the 2019-2020 COVID-19 outbreak in China. PeerJ 2020; 8:e9497. https://doi. org/10.7717/peerj.9497.
- 106. Ashraf F, Lee SA, Elizabeth Crunk A. Factorial validity of the Urdu version of the Obsession with COVID-19 Scale: Preliminary investigation using a university sample in Pakistan. Death studies 2020; 5:1059-64. https://doi.org/10.1080/07481187.202 0.1779436.
- 107. Pastor CK, Orlanda-Ventayen CC, Ventayen TJ, Ventayen LM, Ventayen RJ. Home activities of students to counter psychological disturbances during COVID-19 pandemic. Int J Psychosoc Rehabil 2020; 8. https://doi.org/10.2139/ssrn.3606023.
- 108. Chen B, Sun J, Feng Y. How have COVID-19 isolation policies affected young people's mental health?-Evidence from Chinese college students. Front Psychol 2020; 11:1529. https://doi.org/10.3 389/fpsyg.2020.01529.
- 109. Rahali K, Abidli Z, Khohmimidi A, Elhamzaoui M, Seghiri R, Jabari K, et al. Ibn Tofail's University students' satisfaction evaluation towards distance learning and its impacts on the students' mental health during the Covid 19 Confinement. Bangladesh J Med Sci 2020; 19:S51-7. https://doi.org/10.3329/bjms.v19i0.48166.
- 110. Sartorão Filho CI, Rodrigues WC, de Castro RB, Marçal AA, Pavelqueires S, Takano L, et al. Impact Of covid-19 pandemic on mental health of medical students: A cross-sectional study using GAD-7 and PHQ-9 questionnaires. MedRxiv 2020.
- 111. Waseem M, Aziz N, Arif MU, Noor A, Mustafa M, Khalid Z. Impact of post-traumatic stress of covid-19 on mental wellbeing of undergraduate medical students in Pakistan. Pakistan Armed

- Forces Med J 2020; 70:S220-4.
- 112. Lin Y, Hu Z, Alias H, Wong LP. Influence of mass and social media on psychobehavioral responses among medical students during the downward trend of COVID-19 in Fujian, China: cross-sectional study. J Med Internet Res 2020; 7:e19982. https://doi.org/10.2196/19982.
- 113. Zhi X, Lu L, Pu Y, Meng A, Zhao Y, Cheng F, et al. Investigation and analysis of psychological stress and professional identity of nursing students during COVID-19 pandemic. Indian J Exp Biol 2020; 6:426-32.
- 114. Al-Tammemi A, Akour A, Alfalah L. Is It Just About Physical Health? An Online Cross-Sectional Study Exploring the Psychological Distress Among University Students in Jordan in the Midst of COVID-19 Pandemic. Front Psychol 2020;11. https:// doi.org/10.3389/fpsyg.2020.562213.
- 115. Khodabakhshi-koolaee A. Living in home quarantine: analyzing psychological experiences of college students during Covid-19 pandemic. J Mil Med 2020; 2:130-8.
- 116. Huckins JF, DaSilva AW, Wang W, Hedlund E, Rogers C, Nepal SK, et al. Mental health and behavior of college students during the early phases of the COVID-19 pandemic: Longitudinal smartphone and ecological momentary assessment study. J Med Internet Res 2020; 6:e20185.
- 117. Vidyadhara S, Chakravarthy A, Kumar AP, Harsha CS, Rahul R. Mental health status among the South Indian Pharmacy students during Covid-19 pandemic's quarantine period: A cross-sectional study. MedRxiv 2020.
- 118. Xin M, Luo S, She R, Yu Y, Li L, Wang S, et al. Negative cognitive and psychological correlates of mandatory quarantine during the initial COVID-19 outbreak in China. Am Psychol 2020; 5:607-17. https://doi.org/10.1037/amp0000692.
- 119. Wang Z, Yang H, Yang Y, Liu D, Li Z, Zhang X, et al. Prevalence of anxiety and depression symptom, and the demands for psychological knowledge and interventions in college students during COVID-19 epidemic: A large cross-sectional study. J Affect Disord 2020; 275:188-93. https://doi.org/10.1016/j. jad.2020.06.034.
- 120. Li Y, Wang Y, Jiang J, Valdimarsdóttir U, Fall K, Fang F, et al. Psychological distress among health professional students during the COVID-19 outbreak - Corrigendum. Psychol Med 2021; 11:1960. https://doi.org/10.1017/s0033291721000714.
- 121. Odriozola-González P, Planchuelo-Gómez Á, Irurtia M, de Luis-García R. Psychological effects of the COVID-19 outbreak and lockdown among students and workers of a Spanish university. Psychiatry Res 2020; 290:113108. https://doi.org/10.1016/j.psyc hres.2020.113108.
- 122. Hernández-Sánchez BR, Cardella GM, Sánchez-García JC. Psychological factors that lessen the impact of covid-19 on the self-employment intention of business administration and economics' students from latin america. Int J Environ Res Public Health 2020; 15:5293. https://doi.org/10.3390/ijerph17155293.
- 123. Salman M, Asif N, Mustafa ZU, Khan TM, Shehzadi N, Hussain K, et al. Psychological impact of COVID-19 on Pakistani university students and how they are coping. MedRxiv 2020.
- 124. Tadesse AW, Mihret S, Biset G, Muluneh A. Psychological impacts of COVID-19 among college students in Dessie town, Amhara region, Ethiopia; cross-sectional study. Res Square 2020. https://doi.org/10.21203/rs.3.rs-38100/v1.
- 125. Irawan A, Dwisona D, Lestari M. Psychological Impacts of Students on Online Learning During the Pandemic COVID-19. KONSELI: Jurnal Bimbingan dan Konseling (E-Journal) 2020; 1:53-60. https://doi.org/10.24042/kons.v7i1.6389.
- 126. Dangi RR, George M. Psychological perception of students during COVID-19 outbreak in India. High Technology Letters
- 127. Islam MS, Sujan MS, Tasnim R, Sikder MT, Potenza MN, Van Os J.

- Psychological responses during the COVID-19 outbreak among university students in Bangladesh. PloS one 2020; 12:e0245083. https://doi.org/10.1371/journal.pone.0245083.
- 128. Ojewale LY. Psychological state, family functioning and coping strategies among students of the University of Ibadan, Nigeria, during the COVID-19 lockdown. MedRxiv 2020.
- 129. Liu X, Liu J, Zhong X. Psychological state of college students during COVID-19 epidemic. SSRN Electronic J 2020. https:// doi.org/10.2139/ssrn.3552814.
- 130. Arënliu A, Bërxulli D. Rapid assessment: Psychological distress among students in Kosovo during the COVID-19 pandemic. From: https://www.researchgate.net/publication/340262171\_ Rapid\_assessment\_Psychological\_ distress\_among\_students\_ in\_Kosovo\_during\_the\_COVID\_19\_pandemic Accessed: Jun
- 131. Pagnini F, Bonalda E, Montrasi E, Toselli E, Antonietti A. Mindfully Reframing the Psychological Impact of the COVID-19 Outbreak Through a Social Media Community for Students: A Pragmatic Study. Front Psychol 2021;12. https://doi.org/10.3389/fpsyg.20 21.566778.
- 132. Ye Z, Yang X, Zeng C, Wang Y, Shen Z, Li X, et al. Resilience, Social Support, and Coping as Mediators between COVID 19 related Stressful Experiences and Acute Stress Disorder among College Students in China. Applied Psychol: Health and Wellbeing 2020; 4:1074–94. https://doi.org/10.1111/aphw.12211.
- 133. Olmos-Gómez MD. Sex and careers of university students in educational practices as factors of individual differences in learning environment and psychological factors during COVID-19. Int J Environ Res Public Health 2020; 14:5036.
- 134. Liu S, Liu Y, Liu Y. Somatic symptoms and concern regarding COVID-19 among Chinese college and primary school students: A cross-sectional survey. Psychiatry Res 2020; 289:113070. https://doi.org/10.1016/j.psychres.2020.113070.
- 135. Husky MM, Kovess-Masfety V, Swendsen JD. Stress and anxiety among university students in France during Covid-19 mandatory confinement. Compr Psychiatry 2020; 102:152191. https://doi.org/10.1016/j.comppsych.2020.152191.
- 136. Elmer T, Mepham K, Stadtfeld C. Students under lockdown: Comparisons of students' social networks and mental health before and during the COVID-19 crisis in Switzerland. PLoS One 2020; 7:e0236337. https://doi.org/10.1371/journal.pone.
- 137. Yang D, Tu C, Dai X. The effect of the 2019 novel coronavirus pandemic on college students in Wuhan. Psychol Trauma 2020; S1:S6-14. https://doi.org/10.1037/tra0000930.
- 138. Khan AH, Sultana MS, Hossain S, Hasan MT, Ahmed HU, Sikder MT. The impact of COVID-19 pandemic on mental health & wellbeing among home-quarantined Bangladeshi students: A crosssectional pilot study. J Affect Disord 2020; 277:121-8. https:// doi.org/10.1016/j.jad.2020.07.135.
- 139. Aqeel M, Abbas J, Shuja K, Rehna T, Ziapour A, Yousaf I, et al. The influence of illness perception, anxiety and depression disorders on students mental health during COVID-19 outbreak in Pakistan: A Web-based cross-sectional survey. Int J Hum Rights Healthc 2021; 15:17–30. https://doi.org/10.1108/ijhrh-10-2020-0095
- 140. Torun F, Torun SD. The psychological impact of the COVID-19 pandemic on medical students in Turkey. Pakistan J Med Sci 2020; 6:1355. https://doi.org/10.12669/pjms.36.6.2985.
- 141. Li HY, Cao H, Leung DY, Mak YW. The psychological impacts of a COVID-19 outbreak on college students in China: A longitudinal study. Int J Environ Res Public Health 2020; 11:3933. https://doi.org/10.3390/ijerph17113933.
- 142. Sögüt S, Dolu İ, Cangöl E. The relationship between COVID-19 knowledge levels and anxiety states of midwifery students during the outbreak: A cross-sectional web-based survey. Perspect Psychiatr Care 2020; 1:246–52. https://doi.org/10.1111/ppc.12555.
- 143. Aker S, Mıdık Ö. The views of medical faculty students in Turkey concerning the COVID-19 pandemic. J Community Health

- 2020; 4:684-8. https://doi.org/10.1007/s10900-020-00841-9.
- 144. Patsali M, Mousa D, Papadopoulou E, Papadopoulou K, Kaparounaki C, Diakogiannis I, et al. University students' changes in mental health status and determinants of behavior during the COVID-19 lockdown in Greece. Psychiatry Res 2020; 292:113298. https://doi.org/10.1016/j.psychres.2020.113298.
- 145. Feng Y, Zong M, Yang Z, Gu W, Dong D, Qiao Z. When altruists cannot help: the influence of altruism on the mental health of university students during the COVID-19 pandemic. Glob Health 2020; 1:1-8. https://doi.org/10.1186/s12992-020-00587-y.
- 146. Kapasia N, Paul P, Roy A, Saha J, Zaveri A, Mallick R et al. Impact of lockdown on learning status of undergraduate and postgraduate students during COVID-19 pandemic in West Bengal, India. Child Youth Serv Rev 2020; 116:105194. https:// doi.org/10.1016/j.childyouth.2020.105194.
- 147. Ataş O, Yildirim TT. Evaluation of knowledge, attitudes, and clinical education of dental students about COVID-19 pandemic. PeerJ 2020; 8:e9575. https://doi.org/10.7717/peerj.9575.
- 148. Rajab MH, Gazal AM, Alkattan K. Challenges to online medical education during the COVID-19 pandemic. Cureus 2020; 12:e8966. https://doi.org/10.7759/cureus.8966.
- 149. Romero-Blanco C, Rodríguez-Almagro J, Onieva-Zafra MD, Parra-Fernández ML, Prado-Laguna MD, Hernández-Martínez A. Physical activity and sedentary lifestyle in university students: Changes during confinement due to the COVID-19 pandemic. Int J Environ Res Public Health 2020; 18:6567. https://doi. org/10.3390/ijerph17186567.
- 150. Sundarasen S, Chinna K, Kamaludin K, Nurunnabi M, Baloch GM, Khoshaim HB et al. Psychological impact of COVID-19 and lockdown among university students in Malaysia: implications and policy recommendations. Int J Environ Res Public Health 2020; 17:6206. https://doi.org/10.3390/ijerph17176206.
- 151. Vanaken L, Scheveneels S, Belmans E, Hermans D. Validation of the impact of event scale with modifications for COVID-19

- (IES-COVID19). Front Psychiatry 2020; 11:738. https://doi. org/10.3389/fpsyt.2020.00738.
- 152. Baiano C, Zappullo I, LabNPEE Group, Conson M. Tendency to worry and fear of mental health during Italy's COVID-19 lockdown. Int J Environ Res Public Health 2020; 17:5928. https://doi.org/10.3390/ijerph17165928.
- 153. Ramos-Morcillo AJ, Leal-Costa C, Moral-García JE, Ruzafa-Martínez M. Experiences of nursing students during the abrupt change from face-to-face to e-learning education during the first month of confinement due to COVID-19 in Spain. Int J Environ Res Public Health 2020; 15:5519. https://doi. org/10.3390/ijerph17155519.
- 154. Wang C, Zhao H. The impact of COVID-19 on anxiety in Chinese university students. Front Psychol 2020; 11:1168. https://doi.org/10.3389/fpsyg.2020.01168.
- 155. Kecojevic A, Basch CH, Sullivan M, Davi NK. The impact of the COVID-19 epidemic on mental health of undergraduate students in New Jersey, cross-sectional study. PLoS One 2020; 9:e0239696. https://doi.org/10.1371/journal.pone.0239696.
- 156. Ahorsu DK, Lin CY, Imani V, Saffari M, Griffiths MD, Pakpour AH. The fear of COVID-19 scale: Development and initial validation. Int J Ment Health Addict 2020; 8:1-9. https://doi.org/10.1007/ s11469-020-00270-8.
- 157. Gong X, Xie XY, Xu R, Luo YJ. Psychometric properties of the Chinese versions of DASS-21 in Chinese college students. Chin J Clin Psychol 2010; 4:45-8. https://doi.org/10.16128/j. cnki.1005-3611.2010.04.020.
- 158. Chan HL, Lo LY, Lin M, Thompson N. Revalidation of the Cognitive and Affective Mindfulness Scale - Revised (CAMS-R) with its newly developed Chinese version (Ch-CAMS-R). J Pac Rim Psychol 2016; 10:e1. https://doi.org/10.1017/prp.2015.4.
- 159. Wang MC, Dai XY. Chinese Meaning in Life Questionnaire revised in college students and its reliability and validity test. Chin J Clin Psychol 2008; 5:459-61.
- 160. Carver, CS. You want to measure coping but your protocol's too long: Consider the Brief COPE. Int J Behav Med 1997; 4:92-100. https://doi.org/10.1207/s15327558ijbm0401\_6.
- 161. Pilz LK, Keller LK, Lenssen D, Roenneberg T. Time to rethink sleep quality: PSQI scores reflect sleep quality on workdays. Sleep 2018; 41. https://doi.org/10.1093/sleep/zsy029.