

Sociobiology

An international journal on social insects

# **RESEARCH ARTICLE - ANTS**

# Positive Relation Between Abundance of Pericarpial Nectaries and Ant Richness in *Tocoyena formosa* (Rubiaceae)

#### DS QUEIROGA, RF MOURA

Universidade Federal de Uberlândia, Curso de Pós-graduação em Ecologia e Conservação de Recursos Naturais, Uberlândia-MG, Brazil

#### **Article History**

#### Edited by

Kleber Del-Claro, UFU, BrazilReceived05 October 2017Initial acceptance10 October 2017Final acceptance16 October 2017Publication date27 December 2017

#### Keywords

Individual-based network; EFN; PN; Interaction ecology; Mutualism.

#### **Corresponding author**

Drielly da Silveira Queiroga Universidade Federal de Uberlândia Instituto de Biologia Curso de Pós-graduação em Ecologia e Conservação de Recursos Naturais Rua João Naves de Ávila nº 2121 Campus Umuarama, Bloco 2D - sala 28 CEP 38400-902, Uberlândia-MG, Brasil. E-Mail: drielly.bio@gmail.com

## Abstract

Ants can interact with plants in several ways, being one of the most common visitors of extrafloral nectaries (EFNs). However, pericarpial nectars (PNs) may represent to the ant community a similar resource as EFN would do. Here, we investigate how an ant community interacts with PNs by an individual-based network, using Tocoyena formosa as a model. We hypothesized that plants with more PN's would present a higher ant richness in comparison to plants with less PNs and will occupy a central position in the network interaction. We observed 36 individuals of T. formosa and recorded both the ant species and abundances on each plant, as well as the number of active PNs. To test this hypothesis, we performed a linear regression between PNs and ant richness. A network analysis was performed to obtain both the specialization and centrality metrics of each plant, and we also conducted linear regressions between the number of PNs and both the specialization and centrality. The hypothesis was confirmed, the ant community was more rich in individuals of T. formosa with more active PNs, and these individuals were more central, being important for maintaining the interactions with ants. We believe that the coexistence between ants foraging is possible in T. formosa due to the seasonality and short time prevalence of the PNs, whose dominant ants do not have able time to master the resource and exclude the others, allowing different species to use the same plant.

# Introduction

There are several cases of mutualism regarding plants and ants (Del-Claro et al., 1996; Heil & McKey, 2003; Mondal et al., 2013), ranging from opportunistic to mandatory interactions (Heil & McKey, 2003; Duffy & Hay, 2010; Byk & Del-Claro, 2011; Mayer et al., 2014). Such interactions are very common among plants having extrafloral nectaries (EFNs), a nectar secretory structure that is not involved in pollination (Koptur, 1994; Fiala & Linsenmair, 1995). Ants are attracted to EFNs due to the presence of nectar, a highly energetic and nutritious substance, being composed mainly of sugar (Byk & Del-Claro, 2011). In the Cerrado, there is a high incidence of EFNs (Fiala & Linsenmair, 1995; Ratter et al., 1997; Cogni & Freitas, 2002; Del-Claro & Marquis, 2015), and previous studies have reported a mutualistic interaction mediated by EFNs, having the ant acting as a protector against herbivores while searching for nectar in plants (Del-Claro et al., 1996; Oliveira, 1997).

Pericarpal nectaries (PN), a similar structure to EFNs, occur when the corolla falls and the nectariferous disc remains active throughout the fruit development (Del-Claro et al., 2013a). PNs are often seen as a type of EFN due to their morphological and functional similarities (Del-Claro et al., 2013a; Paiva, 2009). Despite their analogous importance in mutualistic ant-plant interactions, PNs are often underexplored structures in studies that consider mutualistic effects on ant-plant interactions (Del-Claro et al., 2013a).

Mutualistic interactions present distinct characteristics in comparison to other types of interactions. For instance, previous studies already identified that mutualistic facultative networks have a particular organization, which is called a nested pattern (Bascompte et al., 2003). It means that facultative networks have specialist species interacting mostly with generalist species, and these generalists are responsible for the network cohesion, acting as interconnectors among the network (Bascompte et al., 2003; Guimarães et al., 2006).



According Dattilo et al. (2014), it is possible to compare the individual-based networks of ant-plant interactions with the species-area model proposed by MacArthur and Wilson (1967), with each plant acting as an "island of resources". In this model, it is expected an expansion of ant richness throughout the plant ontogeny due to an increase of resource availability (Campos et al., 2006). High quality resources provided by plants are more susceptible to receive a greater ant visitation, which in turn is related to a better ant protection against herbivores (Heil & McKey, 2003). EFNs, however, are not simply related to the number of ant visits, but also on how these visits are organized in time, meaning that plants with EFNs present differences between day and night visiting ant fauna, whereas plants without EFNs do not (Anjos et al., 2017).

Several studies have focused in finding attributes of the ant-plant interaction that can predict the organization of such mutualistic associations (Chamberlain & Holland, 2009; Dáttilo, 2012; Gomez & Perfectti, 2012; Dáttilo et al., 2014, Dátillo et al., 2017). Commonly used metrics are species degree (k), specialization (d), centrality betweenness (CB) and centrality closeness (CC). Species degree (k) and specialization (d) may be seen as a predictor of nestedness and are commonly used in order to investigate non-random patterns in networks (Okuyama & Holland, 2008, Blüthgen et al., 2008, 2015). It is believed that species having a high CC have a potential to affect many other species, while species with high CB are important to the maintenance of the network cohesion (González et al., 2010). Both metrics (CC and CB) indicate the importance of a species to the network as a whole, in which species with high values of CB and CC will likely be key species for the maintenance of mutualistic interactions, such as the plants with in EFNs (Gomez & Perfectti, 2012).

In the present study, we used as a model *Tocoyena formosa* (Rubiaceae) (Cham. & Schlecht.) K. Schum 1889, a typically shrub from Cerrado, which presents PNs, to measure the importance of such resource in the mutualistic interactions among ants in a Brazilian Cerrado area. Specifically, we tested the hypotheses that i) the number of PNs available influences the ants search for this resource ii) and plants with more active PNs are more visited by ants (richness and abundance).

#### **Material and Methods**

## Study Area

We carried out the study at Serra de Caldas Novas State Park (PESCAN, 17 ° 47'13 ° S / 48 ° 40'12''O), in the municipality of Caldas Novas, GO, Brazil. The region is at an average elevation of 1,000 m above ground level and we collected the data in a plateau area, a typical *stricto sensu* Cerrado. The climate in the region is Aw according to the classification proposed by Köppen (Dias Cardoso et al., 2014).

## Studied Species

*Tocoyena formosa* is a shrub from the Rubiaceae family, with 1.7 m of height on average (Carlos-Santos & Del

Claro, 2001). It mostly occurs on savanna-like vegetation, dry forests, thorn-scrub vegetation and humid rain forests (Silberbauer-Gottsberger et al., 1992). The inflorescence has yellow flowers with long corolla tubes. The blooming occurs from October to December, but there are reports of blooming in January as well (Silberbauer-Gottsberger et al., 1992). After the pollination, the corolla falls, but the nectariferous disk located at the chalice remains active (Carlos-Santos & Del Claro, 2001). The persistence of the nectariferous disk gives rise to the pericarpial nectary (Fig 1).


#### Study Design

We conducted the field work in November 2016, during the rainy season, coinciding with the flowering period of T. formosa. We used a track of 1km as transect, where individuals were screened for up to 5 m on each track side. We selected 36 individuals under the same conditions of luminosity, with measurements ranging from 1.50 to 1.70 high. We counted all active PNs of each selected plant and considered an active PN when the corolla had already fallen, leaving the nectariferous disk exposed. Plants that had any ant resources other than PNs (e.g. hemipteran honeydew) or had no active PNs or ants at all, were disregarded. These conditions were stipulated to evaluate only the effect of active EFNs, minimizing confounding factors (e.g. plant size, mutualistic interactions with other animals). Observations were taken from 08:00 to 11:30 am, and we collected the visitors from the nectaries of each plant. In order to determine which ant species in fact were visiting the PNs, we observed each branch inflorescence for about five minutes. We counted the effective visitors and two individuals of each species were collected for a more accurate identification after the field procedures. The identification was performed with the collaboration of a specialist and based on the published listings of the park's myrmecofauna.

#### Network Analysis and Statistics

We conducted all data analyses in the R software version 3.3.2. (R Core Team, 2016). We performed a rarefaction curve to investigate whether a satisfactory sample of ant richness visiting *T. formosa* was obtained. We performed a simple linear regression to investigate the relationship between the number of PNs and ant richness.

An individual-based network was performed using the package bipartite (Dormann et al., 2008). Network analysis shows associations (links) between species (nodes) in a community, and is a commonly used approach in order to study how interactions are organized (Dáttilo et al., 2014; Blüthgen et al., 2015; Del-Claro et al., 2016). Several studies have been using this method for either community networks (Lange et al., 2013; Maruyama et al., 2014, 2015) or individual-based ones (Baker-Méio & Marquis, 2012; Gomez & Perfectti, 2012; Dáttilo et al., 2014). This analysis provides a great number of metrics and, for our aim, we selected six: complementary specialization (H2'), species specialization (d'), degree (k),



**Fig 1**. A) A view of *Tocoyena formosa*. B) Inflorescence with some active pericarpial nectaries (PNs). C) *Camponotus* sp. foraging on a recently available PN and D) *Camponotus* sp. foranging in a PN with a growing fruit.

closeness centrality (CC) and betweenness centrality (BC). H2' is an index that measures network the specialization for quantitative matrices ranging from 0 to 1; 0 means no specialization and 1 depicts a perfect specialization (Blüthgen et al., 2006; Dormann et al, 2009). Species specialization (d') is characterized by the sum of links per species, which is the richness of ants that interact with an individual plant. Degree (k) shows each species specialization based on a randomly selected partners discrimination. Closeness centrality (CC) describes the centrality of a species in the network by counting the number of links to other nodes. It indicates that the higher the closeness, the biggest the effect to other nodes would be; and, at least, betweenness centrality (BC) that describes the centrality of the species in a network analysis. It also takes as a reference the position of a species in relation to other nodes, as well as the importance of this node as a connector to other parts of the network. (Dormann, 2011). Our matrix has each individual of T. formosa in the rows, while ant species are placed at the columns, with cells expressing the abundance of each ant species. We tested all these indices in a general linear model (GLM), having the number of PNs acting as a predictor variable to check if they are a good predictor to organizing ant-plant networks. We conducted a null model with 1000 randomizations using the function "oecosimu" from the packpage Vegan (Oksanen et al., 2007) in order to investigate if the pattern of the network and its metrics were not randomly obtained. We used the method r0 to maintain the T. formosa frequencies (row) and to fill presences anywhere on the row disregarding the ant species frequencies (column) (Oksanen et al., 2007).

# Results

We found a total of 818 PNs (Min = 2; Max = 86; Mean  $\pm$  SD = 22.72  $\pm$  23.11) in the 36 individuals of *T*. *formosa* and 610 ants distributed in four sub-families, from 13 species (Table 1). The rarefaction curve showed a degree of stabilization, which supports that most ant species that interact with *T. formosa* were sampled, indicating a strong robustness of the network (Nielsen and Bascompte, 2007) (Fig 2).

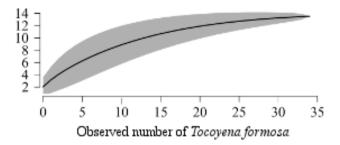
The simple linear regression between PNs and the ant richness was statistically significant ( $R^2 = 0.11$ ;  $F_{(134)} = 5.19$ ; b = 10,857; p = 0.03), showing that the increased resource is accompanied by an increased number of links in the analyzed network (diversity). In the network analysis, we have a high specialization ( $H'_{2} = 0.799$ ), whitout compartment. With the GLMs, we found a negative relationship of PN abundance with the specialization (d')  $(R^2 = 0.08; F_{1,34} = 4.14; b = -7.61;$ p = 0.05) and a positive relationship between the network's betweenness ( $R^2 = 0.09$ ;  $F_{1,34} = 4.41$ ; b = 123.99; p = 0.04) and closeness  $(R^2=0.39; F_{1,34}=23.45; b=3473.48; p<0.01)$  (Fig 3). The relationship between species degree (k) and number of PNs was not significant ( $R^2 = -0.03$ ;  $F_{1,34} = 0.02$ ; b = -2.39; p= 0.88). The randomizations showed that the model did not represent a random organization (p<0.01) which supports the non-random pattern of mutualistic networks found in other studies.

Sub-family	Species	Abundance
Formicinae	Brachymyrmex sp1	63
	Camponotus blandus	113
	Camponotus senex	203
Myrmicinae	Cephalotes atratus	3
	Cephalotes pusillus	4
	Cephalotes sp1	8
	Crematogaster sp1	27
Ectatomminae	Ectatomma brunneum	120
	Ectatomma sp1	12
Pseudomyrmecinae	Pseudomyrmex sp1	13
	Pseudomyrmex sp2	14
	Pseudomyrmex sp3	6
	Pseudomyrmex gracilis	24

**Table 1**. List of ant species found in *Tocoyena formosa* plants with the total number of observed individuals.

#### Discussion

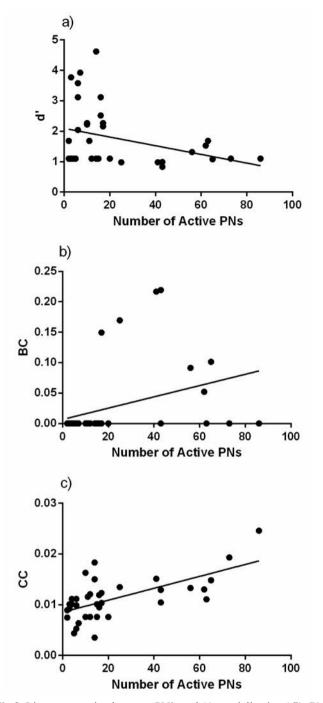
The main hypothesis of our study was confirmed, indicating that PNs are indeed capable of influencing an individual-based ant-plant mutualistic network. We found a positive relationship between PNs abundance and ant richness. This result agrees with Lange et al. (2017), where they find a positive relation between the amount of nectar produced and ant richness in many plants with EFNs in a Cerrado area. Lange et al. (2013) also found that a greater availability of EFN may increase the co-ocurrence of ants in plants. This may occur as interactions of ant-plant with EFNs are mostly opportunistic and ants rarely monopolize the nectar produced by these plants (Floren & Linsenmair, 2000). For example, Blüthgen et al. (2000), studied ant-plant interactions in Amazonian forest, found a co-occurrence of different ant species in plants having EFNs, which was not the case for plants with aphids. They argue that EFNs are visited by both aggressive and non-aggressive ants, with more than one foraging species on the same plant. This occurs because the nectar is not continually produced throughout the year, thus, it may be difficult for ants to be exclusive users of a single plant species having EFNs, as plants are periodically generating and interrupting the nectar production. Conversely, honeydew is a constant resource, allowing the "loyalty" of the ants. On the other hand, the PNs are located in the fruits, the most distal parts of the plants (Del-Claro et al., 2013a; Alves-Silva et al., 2015). This might provide a sufficient spatial segregation among ants, which can minimize the encounters between ants and, consequently, the conflicts. Nectar quality may be influencing the results if we consider a trade-off between protection and ant exclusion, happening only if the reward (EFNs), such as the energy provided by nectar, is high enough (Blüthgen et al., 2000; Davies et al., 2012). All these factors may be contributing to the pattern found in T. formosa about the ant richness correlated with PNs.



**Fig 2**. A rarefaction curve with each individual of *T. formosa* as a sample in the x axis and the number of ant species in the y axis.

Unlikely our findings, Dáttilo et al. (2014) did not find a clear correlation between ant richness and EFNs, even when analyzing three plant-bearing EFN species. They indicated two alternative not mutually exclusive hypotheses, though: 1) that EFNs has been monopolized by few dominant ant species that have competitively excluded other ant species or, 2) that the tree height in Cerrado are relatively low, which eases the resource domination by few ant species. However, the second justifications presented by them is not extrapolated to our system, because T. formosa is a shrub, according to the arguments used by them, and yet we found this relation. Our results are in accordance with other studies (Blüthgen et al., 2000; Lange et al., 2013, Lange et al., 201), indicating that an increase in EFNs abundance is followed by an expansion of the ants richness, having an association with the resource type and maybe with ant aggressiveness (Blüthgen et al., 2000). Because of that, we consider that future works should take into account the ant aggressiveness factor.

The absence of modulation in the network is commonly found in facultative mutualistic networks, which suggests a homogeneous and cohesive network (Díaz-Castelazo et al., 2013; Dáttilo et al., 2014). In our system, the non-modularity may be explained by the short period that PNs are active during a year, preventing the emergence of restrictive relations with some species of ants. It also occurs because ants do not usually show foraging fidelity in the same group of plant individuals (Dáttilo et al., 2014), which is indicated by the low specialization that we found in T. formosa individuals with high numbers of PNs. These two results (modularity and specialization) are complementary and reinforce the idea of seasonality acting on the organization of these interactions. PNs are associated with betweenness and closeness (centrality metrics), as indicated in the results of the present study. Centrality is a metric related to the plant fitness in pollinatorplant interactions and indirectly to ant-plant interaction, as shown by Gomez and Perfectti (2012), which found that centrality is positively related to the number and richness of visitant pollinators in individual-based networks. According to Santos and Del Claro (2001), the main function of PNs in T. formosa is to protect their fruits, meaning that when fruit herbivory is reduced, T. formosa produces larger fruits with more seeds. In this way, we may admit that for T. formosa,



**Fig 3**. Linear regression between PN's and A) specialization (*d*'); B) betweenness and; C) closeness.

centrality and PNs may also be studied as a fitness measure, since individuals with higher values of centrality were correlated with the increase in PNs. We also found a negative relationship between PNs and individual specialization, indicating that the increasing PNs may also expand the ant richness in this plant-model. This pattern is supported by the literature, where betweenness is associated with generalist species. Martín González et al. (2010) found in pollination networks that high generalist and central species can act as keystone in a network, interacting with most other species and connecting subgroups. On the present study, we state that mutualistic interactions between ant community and T. formosa plants having pericarpial nectaries (PNs) can be strongly influenced by the abundance of resource. We believe that this pattern might be preserved at other plants of the Rubiaceae family, which also have PNs.

# Acknowledgments

We would like to thank Lino A. Zuanon and Dr. Renata Pacheco for their assistance in identifying the collected ants. We also thank the graduation course of Ecology and Conservation of Natural Resources from the Federal University of Uberlândia; the Serra de Caldas Novas /GO State Park for the logistic structure and support; and CAPES (Coordination for the Improvement of Higher Education Personnel) for the graduate scholarship provided to the authors.

#### References

Alves-Silva, E., Bächtold, A., Barônio, G. J., Torezan-Silingardi, H. M. & Del-Claro, K. (2015). Ant-herbivore interactions in an extrafloral nectaried plant: Are ants good plant guards against curculionid beetles? Journal of Natural History, 49: 841-851. doi: 10.1080/00222933.2014.954020

Anjos, D. V., Caserio, B., Rezende, F. T., Ribeiro, S.P., Del-Claro, K. & Fagundes, R. (2017). Extrafloral-nectaries and interspecific aggressiveness regulate day/night turnover of ant species foraging for nectar on *Bionia coriacea*. Austral Ecology, 42: 317-328. doi: 10.1111/aec.12446

Baker-Méio, B. & Marquis, R. J. (2012). Context-dependent benefits from ant-plant mutualism in three sympatric varieties of *Chamaecrista desvauxii*. Journal of Ecology, 100: 242-252. doi: 10.1111/j.1365-2745.2011.01892.x

Bascompte, J., Jordano, P., Melian, C. J. & Olesen, J. M. (2003). The nested assembly of plant-animal mutualistic networks. Proceedings of the National Academy of Sciences, 100: 9383-9387. doi: 10.1073/pnas.1633576100

Blüthgen, N., Fründ J., Vázquez, D. P. & Menzel, F. (2015). What do interaction network metrics tell us about specialization and biological traits? Ecological Society of America, 89: 3387-3399. doi: 10.1890/07-2121.1

Blüthgen, N., Menzel, F., & Blüthgen, N. (2006). Measuring specialization in species interaction networks. BMC Ecology, 6: 9. doi:10.1186/1472-6785-6-9

Blüthgen, N., Verhaagh, M., Goitía, W., Jaffé, K., Morawetz, W. & Barthlott, W. (2000). How plants shape the ant community in the Amazonian rainforest canopy: The key role of extrafloral nectaries and homopteran honeydew. Oecologia, 125: 229-240. doi: 10.1007/s004420000449

Byk, J. & Del-Claro, K. (2011). Ant-plant interaction in the neotropical savanna: Direct beneficial effects of extrafloral

nectar on ant colony fitness. Population Ecology, 53: 327-332. doi: 10.1007/s10144-010-0240-7

Campos, R. I., Vasconcelos, H. L., Ribeiro, S. P., Neves, F. S. & Soares, J. P. (2006). Relationship between tree size and insect assemblages associated with *Anadenanthera macrocarpa*. Ecography, 29: 442-450. doi: 10.1111/j.2006.0906-7590.04520.x

Carlos-Santos, J. & Del-Claro, K. (2001). Interações entre formigas, herbívoros e nectários extraflorais em *Tocoyena formosa* (Rubiaceae) em vegetação de cerrado. Revista Brasileira de Zoociências, 3: 77-92.

Chamberlain, S. A. & Holland, J. N. (2009). Body size predicts degree in ant-plant mutualistic networks. Functional Ecology, 23:196-02. doi: 10.1111/j.1365-2435.2008.01472.x

Cogni, R. & Freitas, A. V. L. (2002). The ant assemblage visiting extrafloral nectaries of *Hibiscus pernambucensis* (Malvaceae) in a mangrove forest in southeast Brazil (Hymenoptera: Formicidae). Sociobiology, 40: 373-383.

Dáttilo, W. (2012) Different tolerances of symbiotic and nonsymbiotic ant-plant networks to species extinctions. Network Biology, 2: 127-138.

Dáttilo, W., Fagundes, R., Gurka, C. A. Q., Silva, M. S. A., Vieira, M. C. L., Izzo, T. J., Díaz-Castelazo, C., Del-Claro, K. & Rico-Gray, V. (2014). Individual-based ant-plant networks: Diurnal-nocturnal structure and species-area relationship. PLoS ONE, 9: e99838. doi: 10.1371/journal.pone.0099838

Dáttilo, W., Sánchez-Galván, I., Lange, D., Del-Claro, K. & Rico-Gray, V. (2017). Importance of interaction frequency in analysis of ant-plant networks in tropical environments. Journal of Tropical Ecology, 30: 165-168. doi: 10.1017/S026 6467413000813

Davies, N. B., Krebs, J. R. & West, S. A. (2012). An Introduction to Behavioural Ecology Fourth Edition. p: 0-520. ISBN: 978-1-4051-1416-5

Del-Claro, K., Berto, V. & Réu, W. (1996). Effect of herbivore deterrence by ants on the fruit set of an extrafloral nectary plant, *Qualea multiflora* (Vochysiaceae). Journal of Tropical Ecology, 12: 887-892. doi: 10.1017/S0266467400010142

Del-Claro, K., Guillermo-Ferreira, R., Almeida, E. M., Zardini, H. & Torezan-Silingardi, H. M. (2013a). Ants visiting the postfloral secretions of pericarpial nectaries in *Palicourea rigida* (Rubiaceae) provide protection against leaf herbivores but not against seed parasites. Sociobiology, 60: 217-221. doi: 10.13102/sociobiology.v60i3.217-221

Del-Claro, K. & Marquis, R. J. (2015). Ant species identity has a greater effect than fire on the outcome of an ant protection system in Brazilian Cerrado. Biotropica, 47: 459-467. doi: 10.1111/btp.12227

Del-Claro, K., Stefani, V., Lange, D., Vilela, A. A., Nahas, L., Velasques & M., Torezan-Silingardi, H. M. (2013b). The

importance of natural history studies for a better comprehension of animal-plant interaction networks. Bioscience Journal, 29: 439-448.

Del-Claro, K., Rico-Gray, V., Torezan-Silingardi, H. M., Alves-Silva, E., Fagundes, R., Lange, D., Dátillo, W., Vilela, A. A., Aguirre, A. & Rodeiguez-Morales, D. (2016). Loss and gains in ant-plant interactions mediated by extrafloral nectar: Fidelity, cheats, and lies. Insectes Sociaux, 63: 207-221. doi: 10.1007/s00040-016-0466-2

Díaz-Castelazo, C., Sánchez-Galván, I. R., Guimarães-Jr, P. R., Galdini-Raimundo, R. L. & Rico-Gray, V. (2013). Highlight on ecology and evolution of extrafloral nectaries: Long-term temporal variation in the organization of an ant – plant network. Annals of Botany, 111: 1285-1293. doi: 10.1093/aob/mct071

Dormann, C.F. (2011). How to be a specialist? Quantifying specialization in pollination networks. Network Biology, 1: 1-20.

Dormann, C.F. & Fruend, J. (2008). Introducing the bipartite Package: Analysing Ecological Networks. R news, 8: 8-11.

Dormann, C. F., Fruend, J. & Bluethgen, N. (2009). Indices, graphs and null models: analyzing bipartite ecological networks. The Open Ecology Journal, 2: 7-24.

Duffy, J. E. & Hay, M. E. (2010). The Ecology and Evolution of Ant-plant Interactions. Austral Ecology, 35: 116-117. doi: 10.1111/j.1442-9993.2009.02045.x

Fiala, B. & Linsenmair, K. E. (1995). Distribution and abundance of plants with extrafloral nectaries in the woody flora of a lowland primary forest in Malaysia. Biodiversity and Conservation, 4: 165-182. doi: 10.1007/BF00137783

Floren, A. & Linsenmair, K. E. (2000). Do ant mosaics exist in pristine lowland rain forests? Oecologia, 123: 129-137.

Gomez, J. M. & Perfectti, F. (2012). Fitness consequences of centrality in mutualistic individual-based networks. Proceedings of the Royal Society B: Biological Sciences, 279: 1754-1760. doi: 10.1098/rspb.2011.2244

Guimarães, P. R., Rico-Gray, V., Dos Reis, S. F. & Thompson, J. N. (2006). Asymmetries in specialization in ant-plant mutualistic networks. Proceedings of the Royal Society of London B: Biological Sciences, 273: 2041-2047. doi: 10.1098/ rspb.2006.3548

Heil, M. & McKey, D. (2003). Protective ant-plant interactions as model systems in ecological and evolutionary research. Annual Review of Ecology Evolution and Systematics, 34: 425-453. doi: 10.1146/132410

Koptur, S. (1994). Floral and extrafloral nectars of costa rican inga trees: A comparison of their constituents and composition. Biotropica, 26: 276-284. doi: 10.2307/2388848

Lange, D., Calixto, E. S. & Del-Claro, K. (2017). Variation in Extrafloral Nectary Productivity Influences the Ant Foraging.

PloS one, 12: e0169492. doi:10.1371/journal.pone.0169492

Lange, D., Dáttilo, W. & Del-Claro, K. (2013). Influence of extrafloral nectary phenology on ant-plant mutualistic networks in a neotropical savanna. Ecological Entomology, 38: 463-469. doi: 10.1111/een.12036

Martín-González, A. M., Dalsgaard, B. & Olesen, J. M. (2010). Centrality measures and the importance of generalist species in pollination networks. Ecological Complexity, 7: 36-43. doi: 10.1016/j.ecocom.2009.03.008

Maruyama, P. K., Vizentin-Bugoni, J., Dalsgaard, B., Sazima, I. & Sazima M. (2015). Nectar robbery by a hermit hummingbird: association to floral phenotype and its influence on flowers and network structure. Oecologia, 178: 783-793. doi: 10.1007/s00442-015-3275-9

Maruyama, P. K., Vizentin-Bugoni, J., Oliveira, G. M., Oliveira, P. E. & Dalsgaard, B. (2014). Morphological and spatio-temporal mismatches shape a neotropical savanna plant-hummingbird network. Biotropica, 46: 740-747. doi: 10.1111/btp.12170

Mayer, V. E., Frederickson, M. E., Mckey, D. & Blatrix, R. R. (2014). Current issues in the evolutionary ecology of ant – plant symbioses. New Phytologist, 202: 749-764. doi: 10.1111/nph.12690

Mondal, A. K., Chakraborty, T. & Mondal, S. (2013). Ant foraging on extrafloral nectaries [EFNs] of *Ipomoea pescaprae* (Convolvulaceae) in the dune vegetation: Ants as potential antiherbivore agents. Indian Journal of Marine Sciences, 42: 67-74. doi: 10.1007/BF00379363 Nielsen, A. & Bascompte, J. (2007). Ecological networks, nestedness and sampling effort. Journal of Ecology, 95: 1134-1141. doi: 10.1111/j.1365-2745.2007.01271.x

Oksanen, J., Blanchet, F. G., Friendly, M., Kindt, R., Legendre, P., McGlinn, D., Minchin, P. R., O'Hara, R. B., Simpson, G. L., Solymos, P., Stevens, M. H. H., Szoecs, E. & Wagner, H. (2007). Vegan: Community Ecology Package.

Oliveira, P. S. (1997). The ecological function of extrafloral nectaries: Herbivore deterrence by visiting ants and reproductive output in *Caryocar brasiliense* (Caryocaraceae). Functional Ecology, 11: 323-330. doi: 10.1046/j.1365-2435.1997.00087.x

Paiva, E. A. S. (2009). Ultrastructure and post-floral secretion of the pericarpial nectaries of *Erythrina speciosa* (Fabaceae). Annals of botany, 104: 937-44. doi: 10.1093/aob/mcp175

R Core Team (2016). R: A language and environment for statistical computing. R Foundation for Statistical Computing, Vienna, Austria. url: https://www.R-project.org/.

Ratter, J., Ribeiro, J. F. & Bridgewater, S. (1997). The Brazilian Cerrado Vegetation and Threats to its Biodiversity. Annals of Botany, 80: 223-230. doi: 10.1006/anbo.1997.0469

Silberbauer-Gottsberger, I., Gottsberger, G. & Ehrendorfer, F. (1992). Hybrid speciation and radiation in the neotropical woody genus *Tocoyena* (Rubiaceae). Plant Systematics and Evolution, 181: 143-169. doi: 10.1007/BF00937441

