

Sociobiology

An international journal on social insects

RESEARCH ARTICLE - ANTS

Insecticidal effect of volatile compounds from fresh plant materials of *Tephrosia vogelii* against *Solenopsis invicta* workers

WS LI ¹, Y ZHOU ¹, H LI ¹, K WANG ¹, DM CHENG ^{1, 3}, ZX ZHANG ^{1, 2*}

1. Key Laboratory of Natural Pesticide and Chemical Biology, Ministry of Education, South China Agricultural University, Guangzhou, China, 510642

2. State Key Laboratory for Conservation and Utilization of Subtropical Agro-Bioresources, Guangzhou, China, 510642

3. Department of Plant Protection, Zhongkai University of Agriculture and Engineering, Guangzhou, China, 510225

Article History Edited by

Evandro N Silva, UEFS, Brazil Received 22 June 2013 Initial acceptance 06 November 2013 Final acceptance 19 December 2013

Keywords

volatile compounds, Red imported fire ant

Corresponding Author

Zhixiang Zhang Key Laboratory of Natural Pesticide and Chemical Biology, Ministry of Education South China Agricultural University Guangzhou, China, 510642 E-mail: zdsys@scau.edu.cn

Abstract

The effect of volatile compounds from the mashed fresh bean pods (B) as well as the branches and leaves (L) of *Tephrosia vogelii* on the behavior of *Solenopsis invicta* workers was investigated by fumigation toxicity bioassay. Gas chromatography–mass spectrometry analysis was used to identify and quantify the volatile compounds. α -pinene, thujene, caryophyllene, and d-limonene were identified as major components of the volatile compounds, which were found toxic to workers when applied by fumigation. Responses varied according to worker size, exposure time, and plant material. An increase in exposure time from 1h to 12h led to increases in mortality from 18.33% to 100.00% (B) and 13.33% to 100.00% (L) in minor workers as well as increases from 1.67% to 95.00% (B) and 15.00% to 98.33% (L) in major workers. The volatile compounds were also found to exert a behavioral effect against *S. invicta* in an A4 paper test. Walking and grasping abilities decreased at exposure times ranging from 40 min to 280 min. These findings suggest that the volatile compounds of *T. vogelii* can be used to control *S. invicta*.

Introduction

The red imported fire ant (RIFA), *Solenopsis invicta*, is one of over 280 species in the widespread genus *Solenopsis*. Although RIFA is native to South America, it has become a pest in the southern United States, Australia, Thailand, Taiwan, the Philippines, Hong Kong, and the southern Chinese Provinces of Guangdong, Guangxi and Fujian. There are also reports of ant hills in Macau. RIFA are known to have a strong, painful and persistent irritating sting that often lead a pustule on the skin (Laura & Rudolf, 2001). The ant stings humans, pets, farm animals and wildlife, as well as damaging farm, electrical equipments and irrigation systems. Moreover, besides destroying crops and fruits directly or indirectly, they negatively affect the local biodiversity and cause approximately US\$5 billion losses in urban and agricultural areas yearly in the USA (Cheng et al., 2008). Many botanical insecticidal compounds possessed good toxicity against RIFA, and it is potential for applying botanical insecticides to control RIFA.

Tephrosia vogelii is native to West Africa, but is found in India, Asia and other tropical regions (Dalziel, 1937; Lambert et al., 1993). It is widespread in tropical Africa from Sierra Leone and Ethiopia southwards to Angola, the Flora Zambesiaca area and the Comoro Islands, also from Assam to Indonesia. It was introduced into China by 1986 and planted over a large area in Guangdong province. It is a shrubby plant used as a fallow plant to improve soil fertility and to reduce erosion, particularly in higher areas. The leaf macerate is purgative and emetic (Walker, 1961; Burkill, 1995). Powders of *T. vogelii* are effectively used in the Congo against the stored ground nut pest *Caryedon serratus* (Delobel, 1987). It is also applied directly to treat head lice, fleas, scabies and other ectoparasites (Klaassen, 1996; Nwude, 1997). The water extract of the dried leaf possessed molluscicidal activity



against *Bulinus globosus* (Chiotha, 1986). Water extract of oven dried stem, leaf and seed showed weak molluscicidal activity against *Biomphalaria pfeifferi* (Kloos, 1987). Acetone extract of the leaf showed feeding deterrent activity against the insect *Pieris rapae* (Shin, 1989). This study is the first to report on the toxicity of the volatile compounds released from the mashed fresh bean pods (B) as well as the branches and leaves (L) of *T. vogelii* against RIFA workers. In addition, this study aims to investigate the effects of the volatile compounds from the fresh plant materials of *T. vogelii* on the RIFA workers and analyze the volatile compounds by gas chromatographymass spectrometry (GC–MS).

Materials and Methods

Plant materials

T. vogelii (Family: Legume, Papilionacea; Genus: *Tephrosia*) was planted in the sample region of insecticidal plants at South China Agricultural University in April 2010. The B and L were cut off in April 2013 and immediately sent to the laboratory.

Insects

S. invicta colonies were obtained from a suburb in Guangzhou and maintained in the laboratory for bioassays in plastic containers under the following conditions: 25 ± 2 °C, $65\%\pm5\%$ relative humidity and constant darkness. Colonies were fed with a mixture of live insects (*Tenebrio molitor*) and 10% honey. A test tube ($25\text{mm} \times 200 \text{ mm}$) partially filled with water and plugged with cotton was used as the water source. Experiments were performed under similar environmental conditions.

Fumigation toxicity bioassay

Indoor test of the toxicity of mashed fresh bean pods (B) as well as branches and leaves (L) of *T. vogelii* against RIFA workers

B (500 g) and L (500 g) *T. vogelii* were mashed with a high-speed organization stamp mill for 5 min. Mashed plant materials (5 g) were weighed and placed at the bottom of the beaker (1000 mL). Red imported fire ants were classified into minor workers (body length = 2.8 mm to 3.0 mm, head width = 0.6 mm to 0.7 mm) and major workers (body length = 4.3 mm to 4.5 mm, head width = 1.0 mm to 1.1 mm). Twenty workers settled on the bottom of the beaker (100 mL), which had an inside vertical wall coated with Fluon emulsion that was allowed to dry for 24 h to prevent the ants from escaping. The 100 mL beaker was allowed to settle on the bottom of the 1000 mL beaker was sealed with a plastic wrap. The

worker was maintained at 25 ± 2 °C and $65\%\pm5\%$ relative humidity. Experiments 1 (fumigant toxicity bioassay), 2 (walking ability test), and 3 (grasping ability test) were conducted. All treatments were replicated thrice. The contrast was the absence of mashed plant materials in the 1000mL beaker.

Outdoor test of the toxicity of live bean pods (B) as well as branches and leaves (L) of *T. vogelii* against RIFA workers

Twenty workers settled on the bottom of the beaker (100mL) sealed with gauze. One live branch of *T. vogelii* (not cut off from the shrub) with about 10 bean pods or 100 leaves was slipped into a transparent plastic bag ($40 \text{cm} \times 29 \text{ cm} \times 10 \text{ cm}$) with two open ends. The beaker (100 mL) was tied upside down in the bag, and the other open end was sealed. Experiments 1 (fumigant toxicity bioassay), 2 (walking ability test), and 3 (grasping ability test) were conducted. The average temperature was set between 25°C and 30°C , average humidity was 70% to 90%, and average wind velocity was <0.5m/s during the test.

Physiological index observation of RIFA workers

The cumulative mortalities of fumigant toxicity were determined 1, 2, 4, 6, 8, 10, and 12h after testing. Behavioral observation on the walking ability of the workers was determined 40, 80, 120, 160, 200, 240, and 280min after testing. The workers were placed on an A4 paper. If the workers could walk continuously for 10 cm without falling, these workers were regarded to possess walking ability. We used the following equation: walking rate = (number of workers possessing walking ability/number of workers per replicate) × 100.

Behavioral observation on the grasping ability of the workers was determined 40, 80, 120, 160, 200, 240, and 280 min after testing. The workers were placed on an A4 paper, which was softly rotated in 180° after 10s. The workers that did not fall from the A4 paper were regarded to possess grasping ability. We used the following equation: grasping rate = (number of workers possessing grasping ability/number of workers per replicate) × 100.

Chemical analysis of the volatile compounds

Isolation, identification, and quantification of the component of the volatile compounds from the mashed fresh plant materials of *T. vogelii* were analyzed using GC–MS. The indoor test method was conducted following the procedure in 2.3; however, the 20 workers were replaced with a 2g adsorbents. The adsorbents were silicone (200 mesh to 300 mesh). The adsorbent was inserted into the injector (length = 20cm, diameter = 0.5cm) 6h after the treatment. The volatile

compounds were absorbed by the silicone, which was eluted with 5ml petroleum ether or acetone. The analytical conditions of the GC–MS are shown in Table 1. Most compounds were identified based on GC–MS retention times, Kovats indices, and mass spectra.

Statistical analysis

Data were transformed into arcsine square root values for a three-way analysis of variance (ANOVA) to determine the significance of the effects of plant material, exposure time, and worker size on the mortalities, walking rate, and grasping rate of the minor and major workers as well as various interactions. The differences in the data were also assessed using Duncan's multiple range test, with P < 0.05 considered statistically significant. The figures were generated using the Microsoft Office Excel 2007 program.

Table1. The analytical conditions of GC-MS

| | | |)N-5957 |
|------------------------|----------|-------------------|----------------------|
| Gas chromatography | | series plus | s (Agilent) |
| Carrier Gas | | Helium | |
| Injector Temp | | 280°C | |
| Detector Temp | | 230°℃ | |
| Capillary column | | HP-5MS or DB-5 | (Agilent) 5 (J&W) |
| Head Pressure | | 100 kPa | |
| Oven Program | | | |
| Initial Temp | | 60℃ | |
| Initial Time | | 1 min | |
| | Rate | Final Temp. | Final Time |
| | (°C/min) | (°C) | (min) |
| | 25 | 210 | 5 |
| | 10 | 280 | 10 |
| Mass spectrometer | | HP 5972 | (Agilent) |
| EI voltage | | 70 Ev | |
| Mass spectrum database | | NBSLI-BRAR | Y |

Results

Indoor test

When B and L of T. vogelii were bioassayed, the mortalities, walking rate, and grasping rate of minor and major workers varied significantly according to plant material, exposure time, and worker size (ANOVA, P<0.05). The results reveal that the three main effects and the partial interactions were significant (Table 2). Marked variations in the mortality of fumigant toxicity as well as the walking and grasping abilities were observed at different plant material, exposure time, and worker size (Table 3). The mortality of RIFA was significant at different plant material (F = 10.272, P = 0.0022), exposure time(F = 235.652, P < 0.0001), and worker size(F = 54.450, P = 0.0001). However, there was no difference in the percentage of mortality between the interaction exposure time×worker size (F = 1.341, P = 0.2547) and the interaction plant material×exposure time×worker size (F = 1.230, P =0.3052). In addition, significant differences were found at walking rate and grasping rate of RIFA: developing from different exposure time (F = 312.108, P < 0.0001; F = 286.326, < 0.0001) and worker size (F = 49.371, P = 0.0001; F = 9.496, P=0.0032).

Fumigant toxicity

The indoor test of the mashed B and L of *T. vogelii* showed effective fumigant activity against the RIFA workers; by contrast, the outdoor test showed no such activity (Fig. 1). The volatile compounds released from the live B and L of *T. vogelii* caused no mortality in the fumigant toxicity assay, even after 12h exposure, there were no dead individuals. However, in all cases of the indoor test, a marked variation in insect mortalities was observed with the increase in exposure time. A significant difference in the mortalities between the minor and the major workers was indicated, with the volatile compound of the B and L of *T. vogelii* being significantly more toxic to the RIFA minors than the majors. After a 1h exposure, the volatile compounds of B and L resulted in 13.33% (B) and 18.33% (L) mortality rates in minor workers as well as

| Table 2. ANOVA | for the main | factors of th | e indoor test | affecting the | behaviors of RIFA |
|----------------|--------------|---------------|---------------|---------------|-------------------|
| | | | | | |

| Factors | | Mortality | / | | Walking abi | lity | | Grasping a | bility |
|-----------------------|----|-----------|----------|----|-------------|----------|----|------------|----------|
| 1 400015 | DF | F values | P values | DF | F values | P values | DF | F values | P values |
| А | 1 | 10.272 | 0.0022 | 1 | 0.610 | 0.4383 | 1 | 4.845 | 0.0319 |
| В | 6 | 235.652 | 0.0001 | 6 | 312.108 | 0.0001 | 6 | 286.326 | 0.0001 |
| С | 1 | 54.450 | 0.0001 | 1 | 49.371 | 0.0001 | 1 | 9.496 | 0.0032 |
| A×B | 6 | 3.000 | 0.0130 | 6 | 0.876 | 0.5183 | 6 | 1.390 | 0.2347 |
| A×C | 1 | 5.339 | 0.0246 | 1 | 0.343 | 0.5605 | 1 | 0.628 | 0.4315 |
| B×C | 6 | 1.341 | 0.2547 | 6 | 2.660 | 0.0243 | 6 | 0.796 | 0.5772 |
| $A \times B \times C$ | 6 | 1.230 | 0.3052 | 6 | 0.521 | 0.7902 | 6 | 1.008 | 0.4296 |

A: Plant material, B: Exposure time, C: Worker size (P=0.05)

1.67% (B) and 15.00% (L) mortality rates in major workers. However, the mortality rates were 100% (B) and 100.00% (L) for the minors as well as 95.00% (B) and 98.33% (L) for the majors at 12h of treatment.

Walking and grasping abilities

The volatile compound from the mashed B and L exhibited good fumigant activity observed at different exposure times against the RIFA workers. However, the volatile compounds released from the live B and L of T. vogelii caused no reduction in the walking and grasping abilities of the RIFA workers (Figs. 2 and 3). The minor and major workers showed good walking and grasping abilities with the live plant materials in outdoor test. And the walking and grasping abilities of the RIFA workers decreased with longer exposure in indoor test (Table 3). At exposure times ranging from 40 min to 280 min, the walking abilities decreased from 98.33% to 20.00% (B) and 96.67% to 21.67% (L) for the major workers and from 96.67% to 13.33% (B) and 95.00% to 16.67% (L) for the minor workers: the grasping abilities was reduced from 96.67% to 15.00% (B) and 95.00% to 13.33% (L) for the major workers and from 91.67% to 15.00% (B) and 96.67% to 15.00% (L) for the minor workers (Table 3).

Chemical components of the volatile compounds

The data from the GC–MS analysis demonstrated that the volatile compound from the mashed B and L of *T. vogelii* contains 17 and 14 major constituents, respectively (Table 4). The major components comprising 88.46% (B) and 75.37% (L) of the total volatile compound were identified as α -pinene, thujene, caryophyllene, and d-limonene. Other major components of the volatile compound included eucalyptol, α -cubebene, β -pinene, sabinene, and α -guaiene. α -Pinene is the major component, accounting for 63.44%(B) and 65.82%(L).

Discussion

T. vogelii is a shrubby plant used as a fallow plant in southern China. Our data show that the volatile compounds released from live B and L show no toxicity against RIFA workers and can not reduce the walking and grasping abilities of the RIFA workers despite abundant insecticidal contents. However, the volatile compounds released from the mashed B and L exhibited high toxicity against the RIFA workers and evidently reduced the walking and grasping abilities of the RIFA workers. This reduction indicated that the volatile

| Table 3. Influences of mashed B and L of T | ' <i>vogelii</i> on mortality | walking and graspin | g abilities of workers | $(Mean \pm SE \%)$ |
|--|-------------------------------|-----------------------|------------------------|--------------------|
| Tuble 5. Influences of mushed b und E of f | | , manning and graspin | | (110001 - 01, 70) |

| | 117 1 | | Mortality | Wa | lking ability | Gras | ping ability |
|----------|----------------|-------------|--------------|---------------|-------------------|---------------|--------------|
| Material | Worker size | Time (h) | Percentage | Time (min) | Percentage | Time (min) | Percentage |
| D | Major | | 1.67±1.67b | | 98.33 ±1.67a | | 96.67±1.67ab |
| В | Minor | 1 | 13.33±1.67a | 40 | 96.67±1.67a | 10 | 91.67±1.67 b |
| т | Major | 1 | 15.00±2.89a | 40 | 96.67±1.67a | 40 | 95.00±2.89ab |
| L | Minor | | 18.33±1.67a | | 95.00±2.89a | | 96.67±3.33ab |
| D | Major | | 6.67±1.67b | | 91.67±1.67b | | 90.00±2.89ab |
| В | Minor | 2 | 30.00±5.77a | 00 | 86.67±1.67bc | 0.0 | 83.33±4.41b |
| т | Major | 2 | 30.00±7.64a | 80 | 88.33±3.33bc | 80 | 85.00±5.77b |
| L | Minor | | 35.00±2.89a | | 81.67 ±3.33c | | 81.67±3.33b |
| | Major | | 16.67±4.41b | | 80.00±2.89bc | | 76.67±4.41b |
| В | Minor | 4 | 40.00±5.77a | 120 | 73.33±1.67bc | 120 | 71.67±1.67b |
| r | Major | 4 | 35.00±7.64a | 120 | 81.67 ±4.41b | 120 | 80.00±5.00b |
| L | Minor | | 45.00±2.89a | | 71.67 ±3.33c | | 73.33±4.41b |
| D | Major | | 36.67±4.41b | | 65.00 ±5.77b | | 60.00±2.89b |
| В | Minor | 6 | 61.67±4.41a | 1(0 | 58.33 ±3.33b | 1(0 | 58.33±3.33b |
| r | Major | 6 | 51.67±4.41a | 160 | $70.00 \pm 5.77b$ | 160 | 70.00±5.77b |
| L | Minor | | 60.00±5.77a | | 61.67 ±4.41b | | 61.67±4.41b |
| D | Major | | 66.67±4.41a | | 60.00 ±2.89b | | 43.33±4.41bc |
| В | Minor | 0 | 76.67±6.67a | 200 | $40.00 \pm 2.89c$ | 200 | 41.67±4.41c |
| т | Major | 8 | 63.33±4.41a | 200 | 60.00±5.77b | 200 | 53.33±3.33b |
| L | Minor | | 76.67±3.33a | | 45.00±2.89c | | 48.33±1.67bc |
| В | Major | | 85.00±5.77ab | | 41.67 ±1.67b | | 23.33±1.67c |
| | Minor | 10 | 95.00±2.89a | 240 | 23.33±4.41d | 240 | 21.67±4.41c |
| L | Major | 10 | 76.67±1.67b | 240 | 40.00±2.89b | 240 | 36.67±1.67b |
| | Minor | | 91.67±4.41a | | 31.67 ±1.67c | | 20.00±2.89c |
| В | Major | | 95.00±2.89ab | | 20.00±2.89b | | 15.00±2.89b |
| | Minor | 10 | 100.00±0.00a | 280 | 13.33±1.67c | 280 | 15.00±2.89b |
| L | Major | 12 | 98.33±1.67ab | 280 | 21.67±1.67b | 280 | 13.33±3.33b |
| | Minor | | 100.00±0.00a | | 16.67±1.67bc | | 15.00±2.89b |

Values sharing same letters means they are not significantly different from each other (P>0.05, Duncan's Multiple Range Test).

| n silicon(2g) of indoor test. |
|------------------------------------|
| vogelii adsorbed on silicon(2g) of |
| (5 g) of <i>T. vo</i> g |
| or L (5 g) |
| ompounds from mashed B c |
| 1. The volatile of |
| Table 4 |

| | | 1 (2 2) 01 1. 1080111 uu | 100000 10 1971 10 197 10 100 100 100 100 100 100 100 100 100 | | |
|---|-------------------------|--------------------------|--|-------------------------|----------------------|
| The volatile compounds from 5 g mashed fresh bean pods(B) | ods(B) | | The volatile compounds 5 g mashed fresh branches and leaves(L) | h branches and leaves(L | |
| Volatile compound | Retention time (min) | Relative content (%) | Volatile compound | Retention time (min) | Relative content (%) |
| thujene | 3.379 | 0.88 | 1R-α-pinene | 3.459 | 65.82 |
| 1R-α-pinene | 3.454 | 63.44 | ß-terpinene | 3.746 | 0.23 |
| β-phellandrene | 3.741 | 2.21 | 2-propyl pyridine | 3.827 | 0.69 |
| 4-methylene-1-(1-methylethyl)-cyclohexene | 3.784 | 2.56 | d-limonene | 4.145 | 0.74 |
| β-pinene | 3.822 | 5.66 | eucalyptol | 4.178 | 1.28 |
| d-limonene | 4.146 | 0.96 | decamethylcyclopentasiloxane | 4.842 | 3.99 |
| tridecane | 5.799 | 0.17 | 2,3-dihydro-5-methyl-1H-indene | 4.945 | 0.50 |
| cyclohexene | 6.123 | 0.39 | azulene | 5.285 | 0.41 |
| α-cubebene | 6.371 | 1.59 | copaene | 6.366 | 0.21 |
| aristolene | 6.436 | 1.07 | αguaiene | 6.431 | 0.11 |
| (-)-isocaryophyllene | 6.560 | 0.44 | caryophyllene | 6.636 | 0.69 |
| caryophyllene | 6.641 | 5.77 | calarene | 6.674 | 0.16 |
| 1H-cyclopenta[1,3]cyclopropa[1,2] benzene,octahydro- | | | | | |
| 7-methyl-3-methylene-4-(1-methylethyl)[3aS($3a.\alpha.3b.$ 6.679 | 6.679 | 0.64 | germacrene | 6.955 | 0.39 |
| $[\beta,4;\beta,7:\alpha,7aS^*)]$ | | | | | |
| (-)-g-cadinene | 6.820 | 0.79 | hexadecane | 7.376 | 0.15 |
| β-sesquiphellandrene | 6.955 | 1.30 | | | |
| germacrene | 7.036 | 0.31 | | | |
| 10s,11s-himachala-3(12),4-diene | 7.063 | 0.28 | | | |
| | | | | | |

compounds could produce and release insecticidal compounds that could be defensive compounds, with functions varying from those in the B and L. The volatile compounds can be used to ward off pests when branches and leaves were harmed. The fumigant activity as well as walking and grasping abilities were influenced by the worker size, exposure time, and plant material.

To the best of our knowledge, no previous studies have been reported regarding the effects of volatile compounds from fresh plant materials of *T. vogelii* on the fumigant activity as well as the walking and grasping abilities of RIFA workers. However, earlier studies indicated that the insecticidal activity of the acetone extract of the leaf showed feeding deterrent activity against the insect *Pieris rapae* (Shin, 1989).

Plant-derived essential oils may contain hundreds of

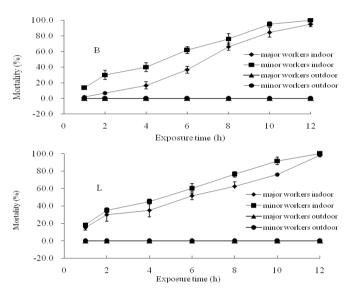


Fig. 1 Mortalities of workers after treated with fresh B or L of *T. vogelii* (Indoor test5g mashed fresh plant material, Outdoor test one live branch with about 10 bean pods or 100 leaves)

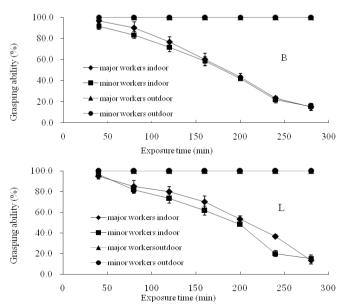


Fig. 2 - The grasping abilities of workers after treated with fresh B or L of *T. vogelii* (Indoor test: 5g mashed fresh plant materials, Outdoor test: one live branch with about 10 bean pods or 100 leaves)

different constituents but only few components predominate (Rajendran & Sriranjini, 2008). The results of the GC–MS analysis showed thujene, α -pinene, caryophyllene, eucalyptol, and d-limonene were found in the compounds from the mashed B and L. Eucalyptol, one of the monoterpenoids of the volatile compounds, is widely known for its high insecticidal property. α -pinene(64.63%)as its major components, is also found in other plants exhibiting biological activity against various insect species (Ojimelukwe & Alder, 1999; Choi et al., 2006).

The L of *T. vogelii* could have abundant insecticidal compounds and aboveground biomass (dry matter) produced by *T. vogelii* during the six-month growth period of 5.3 t/ ha with an L:stem ratio = 1:2 (Venant, 1999). This finding indicates that *T. vogelii* can potentially control RIFA. The dry matter of *T. vogelii* is often prepared in the production of rotenone-based insecticides. However, this study suggests that the mashed B and L of *T. vogelii* are more suitable than dry matter for producing insecticides.

The volatile compounds from the mashed B and L of *T. vogelii* possess high toxicity against the RIFA workers and can reduce the walking and grasping abilities of these workers. Compared with dry matter, the mashed B and L of *T. vogelii* exhibit greater potential for producing insecticides.

Acknowledgments

This study was supported by the Science and Technology Planning Project of Guangdong Province, China (No.2012B020309004). The authors acknowledge the technical support provided by Mr. Hai Hong (South China Agricultural University, China) for GC–MS.

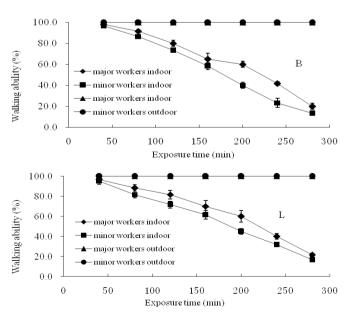


Fig. 3 - The walking abilities of workers after treated with fresh B or L of *T. vogelii* (Indoor test: 5g mashed fresh plant materials, Outdoor test: one live branch with about 10 bean pods or 100 leaves)

References

Burkill, H.M. Ed.(1995). Useful plants of west tropical africa. Kew: Royal Botanical Gardens. http://www.nhbs.com/useful_ plants_of_west_tropical_africa_sefno_39683.html

Cheng, S. S., J. Y. Lin, C. Y. Lin, Y. R. Hsui, M. C. Lu, W. J. Wu. & S. T. Chang. (2008). Terminating red imported fire ants using *Cinnamomum osmophloeum* leaf essential oil. Bioresource Technology, 99: 889-893. doi: 10.1016/j.biortech.2007.01.039

Chiotha, S. S., & J. D. Msonthi. (1986). Screening of indigenous plants for possible use in controlling bilharzias transmitting snails in Malawi. Fitoterapia, 57: 193-7.

Choi WS, Park BS, Lee YH, Jang DY, Yoon HY, Lee SE (2006). Fumigant toxicities of essential oils and monoterpenes against *Lycoriella mali* adults. Crop Protection, 2: 398-401. doi: 10.1016/j.cropro.2005.05.009

Dalziel, J. M. (1937). Useful plants of west tropical africa. London Crown Agents. http://www.nhbs.com/useful_plants_ of_west_tropical_africa_sefno_39683.html

Delobel, A., & P. Malonga. (1987). Insecticidal properties of six plant materials against *Caryedon serratus*. Journal of Stored Products Research, 23: 173-6. doi: 10.1016/0022-474X(87)90048-8

Klaassen, C. D. (1996). Nonmetallic environmental toxicants: Air pollutants, solvents, vapors and pesticides. Pharmacological Basis of Therapeutics 9th edn. New York: McGraw-Hill. 1651-1652.

Kloos, H., F. W. Thiongo, J. H. Ouma & A. E. Butterworth. (1987). Preliminary evaluation of some wild and cultivated plants for snail control in Machakos district, Kenya. Journal of Tropical Medicine and Hygiene, 90: 197 -204.

Lambert, N., M. F. Trouslot, C. Nef-Campa. & H. Chrestin. (1993). Production of rotenoids by and photomixotrophic cell cultures of *Tephrosia vogelii*. Phytochemistry, 34: 15-20. doi: 10.1016/S0031-9422(00)90838-0

Nwude, N. (1997). Ethnoveterinary pharmacology and ethnoveterinary practices in Nigeria: an overview. Tropical Veterinary, 15: 17-23.

Ojimelukwe P.C., & C. Alder. (1999). Potential of zimtaldehyde,4-allyl-anisol, linalool, terpineol and other phytochemicals for the control of the confused flour beetle (*Tribolium confusum* J.d. V.) (Col: Tenebrionidae). Journal of Pesticide Science, 72: 81-86.

Rajendran, S., & V. Sriranjini. (2008). Plant products as fumigants for stored product insect control. Journal of Stored Products Research, 44:126-135. doi:10.1016/j.jspr.2007.08.003

Shin, F. C. (1989). Studies on plants as a source of insect growth regulators for crop protection. Journal of Applied Entomology, 107: 85-92. doi: 10.1111/j.1439-0418.1989.tb00247.x

Laura, C. & Rudolf, H. S.(2001). Red imported fire ant, *Solenopsis invicta* Buren. UF/IFAS Featured Creatures. http://entnemdept.ufl.edu/creatures/urban/ants/red_imported_fire_ant.htm

Walker, A. R., & R. Sillans. (1961). Plants used in Gabon. Paris: Encyclopedie Biologique.

Venant R., K. K. Nancy, K. K Charles, Gachene. & P. Cheryl. (1999). Biomass production and nutrient accumulation by *Tephrosia vogelii* (Hemsley) A. Gray and *Tithonia diversifolia* Hook F. fallows during the six-month growth period at Maseno, Western Kenya. Biotechnology, Agronomy, Society and Environment, 3: 237-246.

