# THE PERCEPTIONS OF EMPLOYMENT EQUITY AND BLACK ECONOMIC EMPOWERMENT AS PREDICTORS OF ORGANISATION-RELATED COMMITMENT

KAREN JANSE VAN RENSBURG

GERT ROODT gertr@uj.ac.za Department of Human Resource Management University of Johannesburg

# ABSTRACT

The purpose of the study was to test whether the perceptions of employment equity (EE) and black economic empowerment (BEE) are related to organisation-related commitment and whether the perceptions about the mentor's role significantly mediate this said relationship. The sampling frame for the study constituted 1200 employees of a division of a large transport organisation and a convenience sample including all 1200 employees yielde 637 fully completed records (a 53% response rate). The results of the study indicate that the perceptions of EE and BEE are significantly related to organisation-related commitment and that perceptions of the mentor's role do not mediate this relationship. More detailed findings on the study are reported.

# **OPSOMMING**

Die doel van die studie was om vas te stel of die persepsies van werkgelykheid (EE) en Swart ekonomiese bemagtiging (BEE) verband hou met organisasie-verwante verbondenheid en of die persepsies omtrent die mentorrol hierdie verhouding beduidend medieer. Die steekproefraamwerk van die studie het bestaan uit 1200 werknemers uit 'n divisie van 'n groot vervoeronderneming en 'n gerieflikheidsteekproef wat al 1200 werknemers ingesluit het, het 637 volledige rekords opgelewer ('n 53% responskoers). Die resultate van die studie dui daarop dat die persepsies van EE en BEE beduidend verwant is aan organisasie-verwante verbondenheid, maar dat persepsies van die mentorrol nie hierdie verhouding medieer nie. Meer gedetaileerde bevindinge van die studie word gerapporteer.

The transport organisation in the current study, like most other organisations today, is striving to become a world-class organisation and to compete globally (El Toukhy, 1998; Ensor, 1997). In order to achieve this, organisations need committed employees (Mayfield & Mayfield, 2002; Roodt, 2004; Rosen, 1992). This commitment is a desirable organisational outcome (Luthans, Baack & Taylor, 1987) in order to achieve organisational performance. This argument provides the rationale and motivation for the current study.

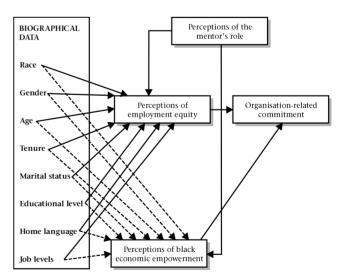
Having committed employees is, however, not the only prerequisite for organisational performance. Organisations have to be able to adapt successfully to internal and external forces of change (Robbins, Odendaal & Roodt, 2003). Government legislation is also such an external force of change (Pfeffer, 1994).

The management of the transport organisation is also experiencing pressure to change. One force of change in the form of government legislation is the Employment Equity (EE) Act. The EE Act (No 55 of 1998)(Republic of South Africa, 1998) was implemented with the purpose of promoting equal employment opportunity and the fair treatment of people. Black economic empowerment (recently promulgated) is a multi-layered, multi-pronged strategy that requires achievement at a higher level while simultaneously contributing to the development of disadvantaged individuals and groups (De Witt, 2003).

Different employees may respond differently to a particular force of change. For some it may be satisfactory, but for others it will bring pain, stress and disadvantages (Human, 2000; Yousef, 2000). Research shows that higher committed employees will accept change more easily (Guest, 1995; Iverson, 1996; Lau & Woodman, 1995). For South African organisations to be successful, their employees must also accept the legislation and the change that goes along with it.

Requests for copies should be addressed to: Gert Roodt, gertr@uj.ac.za

With the EE Act aiming at providing a more productive workforce, that is better trained and motivated employees and helping to make a company more efficient and competitive (Republic of South Africa, 1998), the question that can be asked is whether all employees are experiencing the outcome of the implemented Act as positive and equally challenging. This study will empirically test which biographical variables are significantly related to the perceptions of EE (see Figure 1).



**Figure 1: Predictive model of employee commitment** [Adapted from Guest (1995); Innes (2002); Iverson (1996); Lau and Woodman (1995); Müller and Roodt (1998); Republic of South Africa (55 of 1998); Roodt et al. (1993) and Storm and Roodt (2002).]

With the aim of the Broad-based Black Economic Empowerment (BBEE) Act to transfer the ownership of assets into black hands (Innes, 2002), the same question as with the

Employment Equity Act can be asked. Experience in practice has shown that employees are not equally enthusiastic about the change and that this might also affect their commitment levels. This study will empirically test which biographical variables are significantly related to the perceptions of BEE (see Figure 1). The next section will provide some research evidence on the relationship between biographical variables, EE and BEE.

## Biographical variables, EE and BEE

Some of the research that has been published will highlight the relationship between biographical variables and EE and, to a lesser extent, BEE because this legislation has just recently been promulgated.

#### Race

Easton-Leadly (1994) has reported that the perceptions of racism are more negative and black respondents claim even more experiences of discrimination. Jordaan (2002) is of the opinion that whites are to experience reverse discrimination, because black workers are given preference. Mahanyele (1993) reflects the frustration that organisations only talk about EE, but deny blacks the opportunity.

## Gender

Müller and Roodt (1998) found women to be more negative than men about affirmative action (EE), because they have fewer opportunities. Contrary to this, Van Zyl and Roodt (2003) found women to be more positive than men about EE. This inconsistency is probably attributable to the differences in the country's development stages.

# Age

Walbrugh and Roodt (2003) reported that younger groups (<35 years) feel progressively more positive about EE than older groups (35-50). The older group (>50) again felt more positive about EE.

### Tenure

Tenure is strongly related to age. The reason for the group in their mid-career to be more negative about EE may be related to their career demands and the typical mid-career crisis as pointed out by Walbrugh and Roodt (2003).

# Marital status

No research could be found to shed more light on this relationship.

#### Education levels

No research was found to shed more light on this relationship.

#### Home language

Müller and Roodt (1998) found that English- and Afrikaansspeaking respondents were more negative about affirmative action (EE) than the group speaking African languages.

# Job level

Several authors have commented on the excessive job mobility of black managers (Matuna, 1996; Primos, 1994; Sibanda, 1995). Innes (2001) and Roberts (1997) found that black managers were poached at high salaries that are higher than those paid by the market. Vallabh and Donald (2001) reported on the following perceptions of black managers:

- a. They place a high value on being trusted and recognised for their work, though their values are not recognised.
- b. They are placed in positions that do not meet their academic background.
- c. They do not have the opportunity to use their knowledge and skills.
- d. They are second-guessed by their colleagues and supervisors.

The above research results indicate that people have different experiences and expectations regarding EE and BEE, which will have a definite impact on their commitment. Commitment is an integral part of a successful organisation (Mowday, Porter & Steers, 1982). For the purpose of this study organisation-related commitment is defined as: 'a cognitive predisposition towards a particular focus (the organisation), insofar this focus has the potential to satisfy needs, realise values and achieve goals' (Roodt, 2004, p. 85). If companies want to remain competitive, they have to incorporate black economic empowerment (De Witt, 2003). For this reason, it is essential that employees are committed, not only in terms of their jobs and the organisation, but also in terms of the perceptions of the EE Act and the BBEE Act. The role of the mentor as a vehicle to assist the organisation in the successful implementation of the EE Act and the BBEE Act and increased commitment will be vital.

With reference to the theoretical model (Figure 1) the next section deals with the relationship between biographical variables and commitment.

# Biographical variables and commitment

Race

Vallabh and Donald (2001) found that white employees are more committed than their black colleagues.

## Gender

There are contradictory research findings with regard to gender and commitment. A significant relationship exists between gender and organisation commitment (Roodt, 1992). Some researchers found that women are more committed than men (Angle & Perry, 1981; Gould, 1975; Grusky, 1966; Hrebiniak & Alutto, 1972; Mathieu & Zajac, 1990; McFarlin & Sweeney, 1992). Other researchers have found no relationship between gender and commitment (Aven, Parker & McEvoy, 1993; Blau & Boal, 1989; Cohen & Lowenberg, 1990; Kacmar & Carlson, 1999). Finally, other researchers have found that men are more committed than women (Graddick & Farr, 1983; Lacy, Bokemeier & Shepard, 1983; Mathieu & Hamel, 1989).

# Age

There are inconsistent findings in the relevant literature about the relationship between age and commitment. Some studies have reported no relationship between age and commitment. This was supported by Batlis (1978); Cohen and Lowenberg (1990); Gechman and Wiener (1975); Kanungo (1982); Knoop (1986); Mannheim (1975); Müller and Roodt (1998); Roodt (1992) and Roodt, Bester and Boshoff (1993).

Other researchers have found that commitment has been related positively to age (Angle & Perry, 1981; Arnold & Feldman, 1982; Buchanan, 1974; DeCotiis & Summers, 1987; Dornstein & Matalon, 1989; Hrebiniak, 1974; Hrebiniak & Alutto, 1972; Jones, James & Bruni, 1975; Kacmar & Carlson, 1999; Lee, 1971; Lodahl & Kejner, 1965; Lok & Crawford, 1999; Luthans et al., 1987; Mathieu & Zajac, 1990; McKelvey & Sekaran, 1977; Morris & Sherman, 1981; Newton & Keenan, 1983; Rabinowitz, Hall & Goodale, 1977; Saal, 1978, 1981; Schwyart & Smith, 1972; Sekaran & Mowday, 1981; Sheldon, 1971; Staw & Ross, 1977; Steers, 1977; Van Rooyen, 1981; Williams & Hazar, 1986). Lacy et al. (1983) and Mathieu and Hamel (1989) have found a negative relationship between age and commitment.

# Tenure

Inconsistent findings are reported in the relevant literature. Angle and Perry (1981); Brown (1969); Buchanan (1974); DeCotiis and Summers (1987); Grusky (1966); Hall, Schneider and Nygren (1970); Hrebiniak (1974); Hrebiniak and Alutto (1972); Lee (1971); Luthans et al. (1987); March and Simon (1958); Meyer and Allen (1984); Morris and Sherman (1981); Mowday et al. (1982); Mowday, Steers and Porter (1979); Porter, Steer, Mowday, Boulian (1974); Sheldon (1971) and Welsch and La Van (1981) reported that the longer employees worked in an organisation the higher the levels of commitment. Contradictory to the above findings, in a South African study Roodt (1992) found no significant relationship between tenure and organisation commitment. Cohen and Lowenberg (1990) also found no relationship between tenure and organisation commitment.

# Marital status

While some studies show a positive relationship between married people and organisation commitment (Angle & Perry, 1981; Hrebiniak & Alutto, 1972; Kacmar & Carlson, 1999; Kanungo, Misra & Dayal, 1975; Knoop, 1986; Luthans et al., 1987; Mathieu & Hamel, 1989; Mathieu & Zajac, 1990; Meyer & Allen, 1988), others have indicated no relationship between marital status and commitment (Cohen & Lowenberg, 1990; Lodahl & Kejner, 1965; Rabinowitz et al., 1977; Roodt et al., 1993; Saal, 1978, 1981).

# Educational level

There is conflicting evidence with regard to education and commitment level (Angle & Perry, 1981; DeCotiis & Summers, 1987; Koch & Steers, 1978; Lee, 1971; Lok & Crawford, 1999; Mathieu & Zajac, 1990; Morris & Sherman, 1981; Morris & Steers, 1980; Mowday et al., 1982; Staw & Ross, 1977; Steers, 1977; Steers & Spencer, 1977).

Some studies have shown that education is inversely related to commitment (Angle & Perry, 1981; DeCotiis & Summers, 1987; Koch & Steers, 1978; Mathieu & Hamel, 1989; Mathieu & Zajac, 1990; Meyer & Allen, 1988; Morris & Sherman, 1981; Mowday et al., 1982; Ruh, White & Wood, 1975; Saal, 1978, 1981; Sekaran & Mowday, 1981; Staw & Ross, 1977; Steers, 1977). Lee (1971) and Steers and Spencer (1977) have found these results to be inconsistent. Lacy et al. (1983) found higher educated people to be more committed to work. Knoop (1986); Luthans et al. (1987); Mannheim (1975); Newton and Keenan (1983) and Siegel and Ruh (1973) found a positive relationship between education and commitment. Lok and Crawford (1999) found a near zero relationship between education and commitment. A similar finding was obtained by Cohen and Lowenberg (1990); Gould and Werbel (1983); Jones et al. (1975); Kanungo (1982) and Rabinowitz et al. (1977) who found no relationship between education and commitment.

# Home language

Research findings in this category are also contradictory. Müller and Roodt (1998) found in their study that proportionally more English- than Afrikaans-speaking respondents were less committed to their work than the black language respondents. The results of the study of Müller and Roodt (1998) were partially supported in the studies that Roodt (1991, 1993) undertook on mainly English- and Afrikaans-speaking people. Roodt et al. (1993) also supported the findings that Afrikaans-speaking employees are more committed to their jobs than Englishspeaking employees.

# Job level

In this category the research findings are also contradictory. Müller and Roodt (1998) found that there is a relationship between commitment and work status. They found that clerks were more committed than seniors as a result of too high work expectations and the hope of being promoted quickly. This is in opposition to the results of Mannheim (1975). Roodt et al. (1993) also found that higher-level jobs lead to higher work commitment.

# Commitment and mentorship

One of the key success factors in managing change and diversity is mentorship (Clutterbuck & Abbott, 2003; Jordaan, 2002; Singh, Bains & Vinnicombe, 2002; Wingrove, 2002). Mentors influence the level of the commitment of protégés (Clutterbuck, 1997; Mowday et al., 1979).

Wingrove (2002) pointed out that it is a demographic imperative for organisations to have skilled employees ten years from now and that mentorship can assist in this respect. Jordaan (2002) concurred by suggesting that promotable black candidates should work with mentors on strategic projects in order to develop their skills.

One context in which mentorship can work is within BEE. If one departs from the vantage point that mentoring is an equal relationship between the mentor and protégé, then entrepreneurial and managerial skills can be transferred while allowing the new manager or entrepreneur to develop the right competencies (Clutterbuck & Abbott, 2003).

According to Storm and Roodt (2002) and Wingrove (2002), white, middle-aged mentors may be cynical and negative about EE and this negativity may be projected to the protégé, which can again lead to lower commitment levels. Little empirical evidence could be found to support this rationale, except for the exploratory research by Storm and Roodt (2002).

# Objectives of the study

Against this background, the <u>primary</u> objective of this research will be to determine whether the perceptions of EE and BEE are related to organisation-related commitment.

The secondary objectives of the study will be:

- a. to determine whether this relationship is mediated by the perceptions of the mentor's role; and
- b. to determine which biographical variables are significant predictors of the perceptions of EE and BEE.

The objectives of the study can be inferred from the theoretical model (Figure 1) compiled from the research literature.

# **RESEARCH DESIGN**

# Research approach

The research approach followed in the study is from the quantitative paradigm and the application of measuring instruments in a cross-sectional, non-random field survey generated the primary data for the study. An *ex post facto* approach to data analysis was used in exploring the interrelationships between variables in the data set.

# Research methodology

The research methodology followed, is described according to the following three headings:

# Sample of participants

The largest division of this organisation was targeted for the research. A convenience sample including all employees from a sampling frame of 1200 employees yielded 637 completed questionnaires. A response rate of 53% was obtained. Only fully completed records were used for the data analyses.

As indicated in Table 1, the majority of the respondents were Whites (62%) followed by Africans (24%) and Coloureds/Indians/Asians (13,5%). Most of the respondents were male (80,5%) and a smaller group (19,5%) female.

### Measuring instrument

A comprehensive measuring instrument was designed for the purposes of the study. The Employee Commitment Questionnaire consisted of 127 items measured on a five-point intensity scale (excluding the biographical questions). Examples of the items can be seen in Figure 2.

 TABLE 1

 BACKGROUND INFORMATION OF THE RESPONDENTS

Background Information	Respondents	Percentage (%)
Race		
Africans	154	24,2
Coloureds/Indians/Asians	86	13,5
Whites TOTAL	397 637	62,3 100%
Gender	037	100 %
Males	513	80,5
Females	124	19,5
TOTAL	637	100%
Age 30 years and younger	104	16,3
31-35	92	14,4
36-40	82	12,9
41-45	141	22,1
46-50 Older than 50	115 103	18,1 16,2
TOTAL	637	100%
Tenure		
10 years or less	158	24,7
11-20 years	130	20,4
21-25 years 26-30 years	124 100	19,5 15,7
More than 30 years	125	19,7
TOTAL	637	100%
Marital Status	171	26.0
Single, divorced or widowed Married or living together	171 466	26,8 73,2
TOTAL	637	100%
Educational Level		
Standard 9 or lower	131	20,6
Standard 10 Post matric diploma/cortificate	179 218	28,1 34,2
Post-matric diploma/certificate Degree or higher	109	17,1
TOTAL	637	100%
Home Language		
Afrikaans	320 162	50,2 25,4
English African	155	23,4 24,4
TOTAL	637	100%
Job level		
Junior employees	173 464	73 27
Management TOTAL	404 637	100%
Union Membership Do not belong to a union	188	29,5
Belong to a union	449	70,5
TOTAL	637	100%
<b>Type of Mentor</b> Hierarchical mentor in a higher grade	119	18,7
Hierarchical mentor in a lower grade	119	1,7
Supervisor as mentor	88	13,8
Peer mentor (same grade)	30	4,7
Executive mentor No mentor	13 376	2,1 59
TOTAL	637	100%
Mentor Type		
Same race	98	15%
Different race Same sex	63 61	10% 10%
Opposite sex	39	6%
No mentor	376	59%
TOTAL	637	100%
Mentor Phase Initial	61	10%
Learning	72	10%
Independency	64	10%
Redefinition	64	10%
No mentor TOTAL	376 <b>637</b>	59% 100%
1011L	037	10070

Mentor Age		
<25	6	1%
25-30	17	3%
31-35	41	6%
36-40	31	5%
41-45	61	10%
46-50	45	7%
51-55	45	7%
56-63	15	2%
No mentor	376	59%
TOTAL	637	100%

THE ORGANISATION-RELATED	COMMITMENT	QUESTIONNAIRE
EXAMPLES		

QUESTION C5: TO WHAT EXTENT DOES YOUR OCCUPATION HAVE SPECIAL PERSONAL VALUE TO YOU?

No personal	value
value	

I don'

To no extent

To no extent

I

2 3 4 5

Extreme personal

To a very large extent

QUESTION C7: HOW MUCH DO YOU GIVE TO YOUR CAREER?

1

t give anything	1	2	3	4	5	I give everything

THE PERCEPTIONS OF EMPLOYMENT EQUITY QUESTIONNAIRE EXAMPLES

QUESTION E5: TO WHAT EXTENT DO ALL EMPLOYEES AT THE ORGANISATION HAVE THE SAME OPPORTUNITIES FOR PROMOTION?

1

QUESTION E3: TO WHAT EXTENT DOES YOUR SUPERVISOR KNOW WHAT YOUR TRAINING NEEDS ARE?

2

2 3 4 5

3	4	5	To a very large extent
---	---	---	------------------------

# THE PERCEPTIONS OF BLACK ECONOMIC EMPOWERMENT QUESTIONNAIRE EXAMPLES

1

QUESTION F5: IN YOUR OPINION HOW MUCH DOES THE ORGANISATION BENEFIT FROM APPLYING BLACK ECONOMIC EMPOWERMENT STRATEGIES?

No benefit	1	2	3	4	5	Benefit largely
QUESTION F15: HOW MUCH	DC	) YC	DU 1	THIN	NK E	BLACK WOMEN WILL
BENEFIT FROM BLACK ECON	JON	1IC	EMI	POW	VERI	MENT?

ittle benefit	1	2	3	4	5	Large benefit

THE PERCEPTIONS	OF THE MENTOR'S ROLE QUESTIONNAIRE	
EXAMPLES		

QUESTION G18: TO WHAT EXTENT SHOULD A MENTOR ENCOURAGE ONE TO COMMUNICATE OPENLY ABOUT ANXIETY AND FEARS THAT DISTRACT ONE FROM WORK?

To no extent	1	2	3	4	5	To a very large extent
QUESTION G23: TO WHAT E Model for protégés?	XTF	NT	SHO	JUL	D A	A MENTOR SERVE AS A ROLE

To no extent

2 3 4 5

To a very large extent

# Figure 2: Item examples of the Employee Commitment Questionnaire

1

The questionnaire consisted of seven sections: Section A and B the background information of the respondent; Section C – the 18 item Organisation-related Commitment questionnaire (Roodt, 1997); Section D – the 16 item Union Commitment questionnaire (Roodt, 1997) (not discussed for the purposes of this article); Section E – the 25 item Perceptions of Employment Equity Scale [a radically adapted version based on Martins' (1999) Employment Equity Questionnaire]; Section F – an 18 item Perceptions of Black Economic Empowerment scale; and Section G – The Perceptions on the Mentorship Role Scale - a 26 item questionnaire. The perceptions on EE, BEE and the role of the mentor scales were designed by the authors. The questionnaires will be discussed in more detail next focussing on the rationale for inclusion in the study, the composition of the questionnaire as well as the reliability and validity of the instruments.

### Organisation-related Commitment Questionnaire (Roodt, 1997)

The Organisation-related Commitment Questionnaire of Roodt (1997) was used, which initially consisted of 38 items, but was reduced to 18 items for purposes of this study. The questionnaire is based on Kanungo's (1979, 1981, 1982) theorisation of involvement, which proposes a motivational approach to commitment as a cognitive predisposition (Kanungo, 1982). The Organisation-related Commitment Questionnaire will be used to measure an employee's level of commitment to work-related foci such as job, work, career, occupation and organisation. Given the findings of Roodt (1997) and Storm and Roodt (2002) as well as the feedback from the pilot group, it was decided not to differentiate between organisation-related commitment foci like work, job, occupation, career and organisation. The Cronbach Alpha coefficient of 0,914 by Roodt (1997) indicates an acceptable reliability. The construct (factorial) validity can be inferred from the results of the factor and reliability analysis.

# The Perceptions of Employment Equity Questionnaire (adapted from Martins, 1999)

A radically, adapted version of the Employment Equity Questionnaire based on Martins' (1999) theorisation was used for this study. Statements were converted into questions and most of the limitations in items-construction as identified by Smith and Roodt (2003); Van Zyl and Roodt (2003) and Walbrugh and Roodt (2003) were addressed. The 41 statements that were used in the initial instrument were adapted into 25 items in question format. Martins' (1999) questionnaire has a Cronbach Alpha of 0,959 and it can be concluded that this questionnaire measures employment equity practices consistently and reliably. Construct validity is defined as the extent to which the instrument measures the theoretical contract that is designed to measure (Allen & Yen, 1979; Schepers, 1992). According to Smith and Roodt (2003), the Employment Equity Questionnaire meets this requirement. According to Smith and Roodt (2003), the Employment Equity Questionnaire has face validity, because it seems that the instrument covers the practices as indicated in the Employment Equity Act. Walbrugh and Roodt (2003) also support the face validity of the instrument. There is also evidence of limited discriminant validity (Smith & Roodt, 2003), but the discriminant validity is also questioned by Van Zyl and Roodt (2003) and Walbrugh and Roodt (2003).

# The Perceptions of Black Economic Empowerment Questionnaire

The questionnaire developed by the authors consists of 18 items and was based on existing literature on black economic empowerment. No information regarding the reliability and validity (except face and content validity) of the questionnaire is available yet, but findings of this study will be reported under the results section.

# The Perceptions of the Mentor's Role Questionnaire (adapted from Dreher & Ash, 1990)

The questionnaire of Dreher and Ash (1990) was adapted for this study, because it supported the theory of Kram (1988) – nine roles of a mentor and it was a shorter version of Noe's (1988) questionnaire based on the same theory. Twenty-nine items in question format were included in this questionnaire. No information on the reliability is available on this instrument, but findings of this study will be reported under the results section. This instrument seems to have content and face validity based on the item content.

### Research procedure

The measuring instrument was distributed via the organisation's intranet to all individuals in the division, excluding those on the lowest levels who were not able to read or write. A hard copy was also sent to employees via Human Resources Practitioners. All the ethical codes, e.g. control procedures, were adhered to. A letter of reminder was sent at a later stage to urge individuals to

participate in the study. Individuals could respond anonymously and all the returned responses were treated with the utmost confidentiality. The identity of all the individuals was thus protected to ensure reliable responses.

# RESULTS

The data analyses were conducted in two stages. The objective of the first stage was to establish whether all the variables were robust and reliable. In order to achieve this objective, all the measuring instruments were factor analysed separately on two levels. This procedure, as suggested by Schepers (1992) was followed to avoid the creation of artificial factors, resulting from differential item skewness.

In the first level factor analyses, all the items of each instrument were intercorrelated and an anti-image correlation was executed to test the suitability of the matrices for factor analyses by referring to the Kaiser-Meyer-Olkin Measure of Sampling Adequacy and Bartlett's Test of Sphericity. Eigenvalues were calculated on the unreduced item inter-correlation matrix and a number of factors were postulated according to Kaiser's (1970) criterion of eigenvalues larger than unity.

In the second level factor analyses, sub-scores for each postulated factor were calculated and the same procedure as explained above was again conducted on the sub-score intercorrelation matrices. Items on each of the obtained second level factors (scales) were subjected to an iterative item analysis to establish the internal consistency of each scale. Based on this procedure, the following reliabilities were obtained for each scale:

The Organisation-related Commitment (OC) Questionnaire of Roodt (1997) yielded a Cronbach alpha of 0,89. The Perceptions of Employment Equity Questionnaire yielded a Cronbach alpha of 0,92 and the Perceptions of Black Economic Empowerment yielded a Cronbach alpha of 0,91. The Perceptions of the Mentor's Role Scale yielded a high Cronbach alpha of 0,97. All the scales thus have acceptable reliabilities and can therefore be included for further analyses.

The second stage of the analyses was focused on the coefficients of association (Cramer's V) between biographical variables and the intercorrelations of the different scales' total scores. From Table 2 it can be seen that race and home language are associated as well as job level and level of education. Tenure and race and tenure and age are also strongly associated. It is highly unlikely that variables that are strongly related, will display interactive effects.

# TABLE 2 COEFFICIENTS OF ASSOCIATION (CRAMER'S V) BETWEEN BIOGRAPHICAL VARIABLES

	Race	Gender	Age	Te- nure	tal	Level o Educa- tion	lang-	0	Mentor Y/N
Race	-								
Gender	0,160	-							
Age	0,447	0,273	-						
Tenure	0,509	0,324	0,590	-					
Marital Status	0,324	0,194	0,466	0,455	-				
Level of education	'	0,158	0,185	0,167	0,125	-			
Home language	0,681	0,051	0,304	0,351	0,285	0,132	-		
Job level	0,098	0,160	0,159	0,072	0,131	0,653	0,111	-	
Mentor Y/	'N0,193	0,090	0,214	0,185	0,057	0,053	0,116	0,049	-

Key for interpreting effect sizes:

< 0,1 – no effect 0.1 to 0.3 – small effect

0,3 to 0,5 – moderate effect

> 0,5 - large effect

The intercorrelation matrix of scale total scores (Table 3) indicates that OC is significantly related to the perceptions of EE (0,642) and BEE (0,377) as well as the mentor's role (0,205). EE and BEE are positively correlated (0,509). All the correlations are significant on the 0,01 level.

 TABLE 3

 Intercorrelations of scale total scores of the employee commitment questionnaire

		tion	ment	Black Economic Empower- ment	Mentor Role
Organisation Commitment	Pearson Correlation	1			
Employment Equity	Pearson Correlation	0,642	1		
Black Economic Empowerment	Pearson Correlation	0,377	0,509	1	
Mentor Role	Pearson Correlation	0,205	0,237	0,220	1

All Correlations are significant at the 0,01 level (2-tailed).

For the next stage in the analyses, a multi-factor analysis of variance (ANOVA) was applied to predict a particular criterion variable. A model modification process was followed whereby the most parsimonious model was extracted. Residuals were systematically investigated to establish any possible interaction effects with the predictor variables.

The following biographical variables were included in the final summary model of the multi-factor analysis of variance (ANOVA) for predicting the perceptions of EE, namely gender, race and mentor Y/N. No significant interaction effects were detected. These three variables explain 7,4% of EE's variance. See Figures 3-5 for the significant predictors.

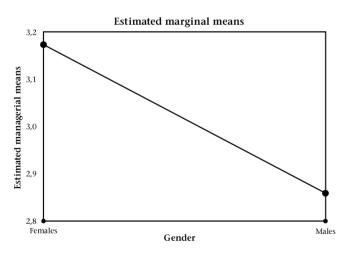


Figure 3: Biographical variable: Gender as predictor of the perception of employment equity

As can be seen from Figure 3, females are more positive in terms of their perceptions of employment equity than males.

As can be seen from Figure 4, Coloured/Indian/Asian employees are the most positive in terms of their perceptions of employment equity, than African employees, and White employees are the least positive in terms of their perceptions of employment equity.

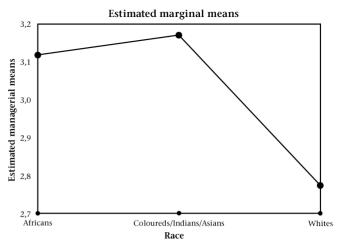


Figure 4: Biographical variable: Race as predictor of the perception of employment equity

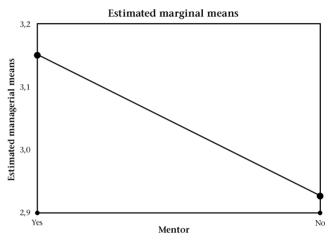


Figure 5: Biographical variable: Having a mentor or not as predictor of the perception of employment equity

As can be seen from Figure 5, employees who have a mentor are more positive in terms of their perceptions of employment equity than those without a mentor.

The following biographical variables were included in the final summary model of the multi-factor analysis of variance (ANOVA) for predicting the perceptions of BEE, namely race, home language, gender x race, age x race and age x home language. These variables explain 40% of BEE's variance. See Figures 6-10 for the significant predictors.

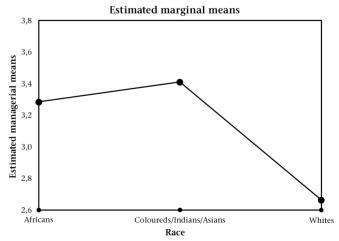


Figure 6: Biographical variable: Race as predictor of the perceptions of black economic empowerment

As can be seen from Figure 6, Coloured/Indian/Asian employees are more positive in terms of their perceptions of black economic empowerment than African employees, and White employees are the least positive in terms of their perceptions of black economic empowerment.

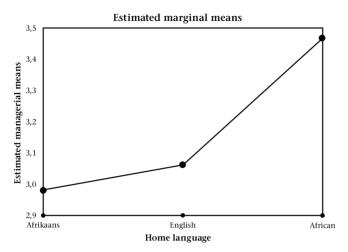


Figure 7: Biographical variable: Home language as predictor of the perceptions of black economic empowerment

As can be seen from Figure 7, employees speaking African languages are more positive in terms of their perceptions of black economic empowerment than English-speaking employees, and Afrikaans-speaking employees are the least positive in terms of their perceptions of black economic empowerment.

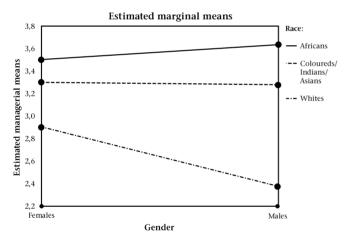


Figure 8: Biographical variables: Gender × Race as predictors of the perceptions of black economic empowerment

As can be seen from Figure 8, White female employees are more positive in terms of their perceptions of black economic empowerment than white males. Coloured/ Indian/Asian and African male and female employees are equally positive in terms of their perceptions of black economic empowerment, but more than White male/female employees.

As can be seen from Figure 9, African employees in the age group 31-35 years of age are the most positive in terms of their perceptions of black economic empowerment and 36-40 years of age are the least positive in terms of their perceptions of black economic empowerment. Coloured/Indian/Asian employees are the most positive in terms of their perceptions of black economic empowerment in the age group 30 years of age and younger and the Coloured/Indian/Asian employees in the age group 31-35 years of age are the least positive in terms of their perceptions of black economic empowerment. White

employees 31-35 years of age are the most positive in terms of their perceptions of black economic empowerment and White employees in the age group 30 years of age and younger are the least positive in terms of their perceptions of black economic empowerment. African and Coloured/Indian/Asian employees are also more positive in terms of their perceptions of black economic empowerment than the White employees.

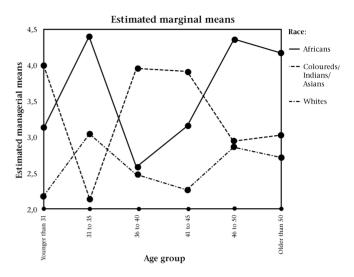


Figure 9: Biographical variables: Age × Race as predictors of the perceptions of black economic empowerment

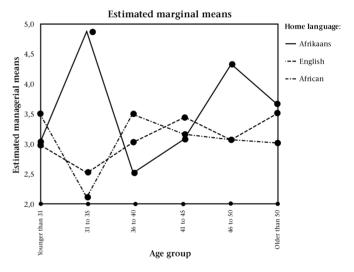


Figure 10: Biographical variables: Age × Home language as predictors of the perceptions of black economic empowerment

As can be seen from Figure 10, Afrikaans-speaking employees in the age group 31-35 years of age are the most positive in terms of their perceptions of black economic empowerment and Afrikaans-speaking employees 36-40 years of age are the least positive in terms of their perceptions of black economic empowerment. English-speaking employees in the age group 41-45 years of age are the most positive in terms of their perceptions of black economic empowerment and Englishspeaking employees 31-35 years of age are the least positive in terms of their perceptions of black economic empowerment. Employees speaking African languages between 30 years of age and younger are the most positive in terms of their perceptions of black economic empowerment and employees 31-35 years of age speaking African languages are the least positive in terms of their perceptions of black economic empowerment.

In applying a univariate General Linear Model (GLM) (ANCOVA) with all biographical variables, the perceptions of employment equity (EE) and the perceptions of black economic empowerment (BEE) as well as the perceptions of the mentor's role (MR) as predictors of organisation-related commitment, the following emerged from the model modification process: 44% of the variance was explained by respectively educational level, the perceptions of employment equity (EE), and the interaction between the perceptions of black economic empowerment (BEE) and the perceptions of the mentor's role (MR).

The results of the final summary model are depicted in Table 4.

TABLE 4 **RESULTS OF THE FINAL SUMMARY MODEL FOR ORGANISATION-RELATED COMMITMENT** 

Model	R	R Square	Adjusted R Square	Std. Error of The Estimate
1	0,641a	0,411	0,410	0,54240
2	0,656b	0,431	0,429	0,53379
3	0,661c	0,438	0,435	0,53096
4	0,665d	0,442	0,438	0,52930

a. Predictors: (Constant), (New factor) E: Employment equity b. Predictors: (Constant), (New factor) E: Employment equity, STD9

c. Predictors: (Constant), (New factor) E: Employment equity, STD9, STD10 d. Predictors: (Constant), (New factor) E: Employment equity, STD9, STD10, GF (MRxBEE)

e. Dependent Variable: (New factor) C: Organisation

The statistical parameters of the final summary model are depicted in Table 5.

# TABLE 5 **S**TATISTICAL PARAMETERS FOR PREDICTING **ORGANISATION-RELATED COMMITMENT**

Coefficients <sup>a</sup>								
	Unstandardised Coefficients		Standardised Coefficients	t	Sig.			
Model	В	Std. Error	Beta					
(Constant)	1,482	0,089		16,590	0,000			
STD9	0,599	0,034	0,600	17,523	0,000			
STD10	0,296	0,055	0,169	5,394	0,000			
(New factor) E: Employment equity	0,145	0,049	0,092	2,934	0,003			
GF (MRxBEE)	0,0118	0,005	0,076	2,230	0,026			

Dependent Variable: (New factor) C: Organisation

As can be seen from Table 5, the statistical parameters for the prediction of organisation-related commitment (OC) are as follows:

OC = 1,482 + 0,296 [Std. 9] + 0,145 [Std. 10] + 0,599 [E] + 0,0118 [GF (MRxBEE)].

The results of the above model can be graphically illustrated in Figure 11.

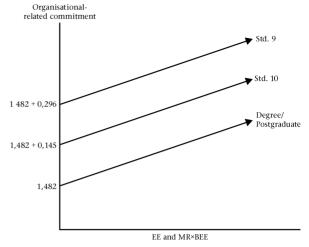


Figure 11: Graphical representation of the predictors of organisation-related commitment

It is clear from the above figure that commitment levels vary according to education levels.

# DISCUSSION

The first and second level factor analyses of the different measuring instruments, followed by iterative item analyses, yielded scales with acceptable coefficient alphas (ranging from 0,89 to 0,97), indicating that the variables were suitable for inclusion in the second phase of the data analysis.

The second phase of the data analysis indicated the following significant associations (Cramer's V) or effect sizes (displayed in Table 2):

- a. Race and home language The Africans speak African languages, the Coloureds/Indians/Asians speak English and the majority Whites speak Afrikaans, which were expected from the culture of this organisation.
- b. Job level and education The majority of managers have a higher level of education, which is expected.
- c. Tenure and race The African employees have less years of service compared to the White employees with longer years of service.
- d. Tenure and age The younger employees have less years of service, which is self-explanatory.

As a result of these associations, one would expect that there would be no interaction effects between these mentioned variables.

The intercorrelations of the scale total scores (displayed in Table 3) indicated that the mentioned variables were all significantly correlated, ranging from 0,205 to 0,642. BEE and EE were positively correlated.

If EE was predicted with all biographical variables by using a multi-factor analysis of variance (ANOVA), only the following biographical variables emerged as predictors in the final summary model, namely gender, race and mentor Y/N. These variables explain 7,4% of the variance in EE.

If BEE was predicted with all biographical variables by using a multi-factor analysis of variance (ANOVA), only the following biographical variables emerged as predictors in the final summary model, namely race, home language, gender x race, age x race and age x home language where 40% of the variance was explained.

The findings of the above two multi-factor ANOVA's indicated that biographical variables were predictors of EE and BEE. Hereby, the second secondary objective of the study was achieved.

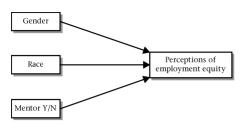


Figure 12: Biographical variables as predictors of the perceptions of employment equity

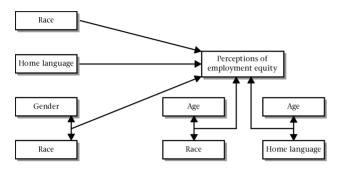


Figure 13: Biographical variables as predictors of the perceptions of black economic empowerment

When a univariate General Linear Model (GLM)(ANCOVA) was used, educational level, the perceptions of EE and the interaction between the perceptions of BEE and the role of the mentor were significant predictors of OC in the final summary model where 44% of the variance was explained. See Figure 14 for a graphic illustration of this relationship.

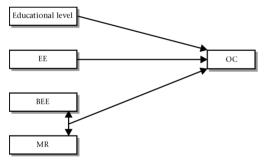


Figure 14: Results of a predictive model for organisationrelated commitment

Limited literature was found that could shed light on this finding. The finding indicates that EE and the interaction between BEE and the mentor's role are important predictors of OC. What is disturbing, however, is the possible role mentors play in lowering commitment levels. These findings support the views of Mowday et al. (1979) and partially of Storm and Roodt (2002). It also seems that people with higher qualifications show lower commitment levels. These findings support the views of Mowday et al. (1982) and many others. It is nearly impossible to envisage an organisation where the leadership is not committed to its vision. This clearly spells trouble for the organisation. This situation needs specific management attention to create an organisational setting where all individuals feel equally valued.

The findings on the prediction of organisation commitment suggest that the perceptions of EE and BEE are significant predictors of the criterion variables. These findings support the primary objective of the study. However, no empirical proof was obtained that perceptions of the mentorship role mediate the relationship between EE, BEE and OC. However, perceptions of the mentorship role interacted with BEE in the prediction of OC. This finding does not support the first secondary objective of the study.

This situation creates an unique challenge for the top management of organisations to create a context that will address this dichotomy between lower and higher education levels, those who have a mentor or not in the organisation as well as the polarising perceptions of EE and BEE. Another way needs to be explored as a solution that will engage people at all levels of the organisation. This solution must involve all employees and pose a challenge for everyone in the organisation, and should not be viewed as punitive or as livelihood threatening. The current EE and BEE approach is heading for a disaster, if those who are supposed to provide leadership are alienated from the very organisation they are supposed to lead and the organisational vision they are supposed to create.

If the different models as displayed in Figures 12-14 are combined, the following empirical model as displayed in Figure 15 emerges from the data:

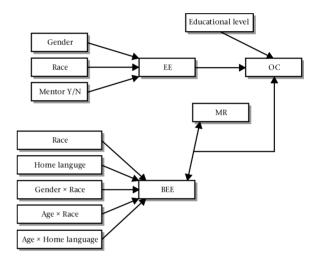


Figure 15: An Integrated predictive model of organisation commitment

This model indicates that organisation-related commitment is mainly predicted by the perceptions of employment equity (EE) and the perceptions of black economic empowerment (BEE) in interaction with perceptions of the mentor's role. These perceptions probably have a strong bearing on people's beliefs, values and needs. This could be a possible reason for the large amount of variance that is explained. This model is also different from the initial theoretical model that was used as a basis of departure for the study.

The study has little nomothetic value, as it was limited to a single organisation. Further research needs to be conducted across different organisations in similar contexts to establish the external validity of the findings. The findings have some theoretical value as the perceptions of employment equity and the perceptions of black economic empowerment were for the first time included as predictors of organisation-related commitment. Furthermore, a more sophisticated multi-variate General Linear Model (GLM) was used for the prediction of organisation-related commitment. Besides providing a parsimonious prediction model by isolating predictors that are significantly explaining variance in the criterion, this model also illustrates possible significant interaction effects between the different predictor variables. In doing so the model serves as a good point of departure for understanding and explaining organisation-related commitment in a diverse workforce setting, where the perceptions of employment equity (EE) and the perceptions of black economic empowerment (BEE) are applied.

- Allen, M.J. & Yen, W.M. (1979). Introduction to measurement theory. Monterey, CA: Brooks/Cole Publishing Company.
- Angle, H.L. & Perry, J.L. (1981). An empirical assessment of organizational commitment and organizational effectiveness. *Administrative Science Quarterly*, 26, 1-14.
- Arnold, H.J. & Feldman, D.C. (1982). A multivariate analysis of the determinants of job turnover. *Journal of Applied Psychology*, 67, 350-360.
- Aven, F.F., Parker, B. & McEvoy, G. (1993). Gender and attitudal commitment in organizations: A meta-analysis. *Journal of Business Research*, 26, 63-73.
- Batlis, N.C. (1978). Job involvement as predictor of academic performance. *Education and Psychological Measurement, 38*, 1177-1180.
- Blau, G. & Boal, K. (1989). Using job involvement and organizational commitment interactively to predict turnover. *Journal of Management*, *15*, 115-127.
- Brown, M.E. (1969). Identification and some conditions of organizational involvement. *Administrative Science Quarterly*, *14*, 346-355.
- Buchanan, B. II. (1974). Building organizational commitment: The socialization of managers in work organizations. *Administrative Science Quarterly*, 19, 533-546.
- Clutterbuck, D. (1997). *Everyone needs a mentor: Fostering talent at work* (2<sup>nd</sup> edition). London: Institute of Personnel and Development.
- Clutterbuck, D. & Abbott, P. (2003). Mentoring as an empowerment tool. *People Dynamics*, 21 (4), April, 24-25.
- Cohen, A. & Lowenberg, G. (1990). A re-examination of the sidebet theory as applied to organizational commitment: A metaanalysis. *Human Relations*, 43 (10), 1015-1050.
- DeCotiis, T.A. & Summers, T.P. (1987). A path analysis of a model of the antecedents and consequences of organizational commitment. *Human Relations*, 40 (7), 445-470.
- De Witt, D. (2003). Black economic empowerment: Hand-outs of business sense. *HR Future*, February, 36-37.
- Dornstein, M. & Matalon, Y. (1989). A comprehensive analysis of the predictors of organizational commitment: A study of voluntary army personnel in Israel. *Journal of Vocational Behavior*, 34, 192-203.
- Dreher, G.F. & Ash, R.A. (1990). A comparative study of mentoring among men and women in managerial, professional and technical positions. *Journal of Applied Psychology*, 75 (5), 539-546.
- Easton-Leadly, S. (1994). Managing polarisation: A dose of reality. *People Dynamics*, *12* (10), 44-48.
- El Toukhy, M.M. (1998). Globalisation and developing countries. *The South African Journal of Economics, 66* (4), 464-491.
- Ensor, L. (1997). Jobless figure not as bad as generally believed survey. *Business Day*, December 7, 15.
- Gechman, A.S. & Wiener, Y. (1975). Job involvement and satisfaction as related to mental health and personal time devoted to work. *Journal of Applied Psychology*, *60* (4), 521-523.
- Gould, S. (1975). *Correlates of organization identification and commitment*. Unpublished doctoral dissertation. East Lansing, Michigan: Michigan State University.
- Gould, S. & Werbel, J.D. (1983). Work involvement: A comparison of dual wage earner and single wage earner families. *Journal of Applied Psychology*, *68* (2), 313-319.
- Graddick, M.M. & Farr, J.L. (1983). Professionals in scientific disciplines: Sex-related differences in working life commitments. *Journal of Applied Psychology*, 68 (4), 461-465.
   Grusky, O. (1966). Career mobility and organizational
- commitment. Administrative Science Quarterly, 10, 488-503.
- Guest, D. (1995). Employee commitment and control. In J.F. Hartley & G.M. Stephenson (Eds), *Employment Relations* (pp. 111-135). Oxford: Blackwell Publishers.
- Hall, D.T., Schneider, B. & Nygren, H.T. (1970). Personal factors in organizational identification. *Administrative Science Quarterly*, 15, 176-190.

- Hartley, J.F. & Stephenson, G.M. (Eds). (1995). *Employment Relations*. Oxford: Blackwell Publishers.
- Hrebiniak, L.G. (1974). Effects of job level and participation on employee attitudes and perception of influence. Academy of Management Journal, 17, 649-662.
- Hrebiniak, L.G. & Alutto, J.A. (1972). Personal and role-related factors in the development of organizational commitment. *Administrative Science Quarterly*, *17*, 555-573.
- Human, L. (2000). *Equity and efficacy: The business case for employment equity.* Talk delivered at the IPM Eastern Cape regional conference, Port Elizabeth.
- Innes, D. (2001). Tracking progress on employment equity. *Innes Labour Brief, 13* (2), October, 10-21.
- Innes, D. (2002). Black economic empowerment. *Innes Labour* Brief, 13 (7), July, 10-12.
- Iverson, R.D. (1996). Employee acceptance of organizational change: The role of organizational commitment. *The International Journal of Human Resource Management*, 7 (1), 122-149.
- Jones, A.P., James, L.R. & Bruni, J.R. (1975). Perceived leadership behavior and employee confidence in the leader as moderated by job involvement. *Journal of Applied Psychology*, *60* (1), 146-149.
- Jordaan, J. (2002). Employment equity can mean money in the bank. *HR Future*, April 28, 28-31.
- Kacmar, K.M. & Carlson, D.S. (1999). Antecedents and consequences of organizational commitment: A comparison of two scales. *Educational and Psychological Measurement*, 59 (6), 976-994.
- Kaiser, H.F. (1970). A second-generation Little Jiffy. *Psychometrika*, 35, 401-415.
- Kanungo, R.N. (1979). The concepts of alienation and involvement revisited. *Psychological Bulletin*, *86* (1), 119-138.
- Kanungo, R.N. (1981). Work alienation and involvement problems and prospects. *International Review of Applied Psychology*, 30, 1-15.
- Kanungo, R.N. (1982). Work Alienation: An integrative approach. New York: Preager.
- Kanungo, R.N., Misra, S.B. & Dayal, I. (1975). Relationships of job involvement to perceived importance and satisfaction of employee needs. *International Review of Applied Psychology*, 24 (1), 49-59.
- Knoop, R. (1986). Job involvement: An elusive concept. *Psychological Reports*, 59, 451-456.
- Koch, J.D. & Steers, R.M. (1978). Job attachment, satisfaction and turnover among public sector employees. *Journal of Vocational Behavior*, 12, 119-128.
- Kram, K.E. (1988). *Mentoring at work: Developmental relationships in organizational life*. Lanham: University Press of America.
- Lacy, W.B., Bokemeier, J.L. & Shepard, J.M. (1983). Job attribute preferences and work commitment of men and women in the United States. *Personnel Psychology*, *36*, 315-329.
- Lau, C. & Woodman, R.C. (1995). Understanding organizational change: A schematic perspective. Academy of Management Journal, 38 (2), 537-554.
- Lee, S.M. (1971). An empirical analysis of organizational identification. Academy of Management Journal, 14, 213-226.
- Lodahl, T.M. & Kejner, M. (1965). The definition and measurement of job involvement. *Journal of Applied Psychology*, 49, 24-33.
- Lok, P. & Crawford, J. (1999). The relationship between commitment and organizational culture, subculture, leadership style and job satisfaction in organizational change and development. *Leadership and Organization Development Journal*, 20 (7), 365-373.
- Luthans, F., Baack, D. & Taylor, L. (1987). Organizational commitment: Analysis of antecedents. *Human Relations, 40* (4), 219-236.
- Mahanyele, M. (1993). Black Economic Empowerment underpinning post apartheid era. *Human Resource Management*, October, 8-13.

Mannheim, B. (1975). A comparative study of work centrality, job rewards and satisfaction. *Sociology of Work and Occupations*, 2 (1), 79-102.

March, J.G. & Simon, H.A. (1958). Organisations. New York: Wiley.

- Martins, N. (1999). *Questionnaire on employment equity in association with Ernest and Young*. Unpublished document. Johannesburg: Organisational Diagnostics.
- Mathieu, J.E. & Hamel, K. (1989). A causal model of the antecedents of organizational commitment among professionals and nonprofessionals. *Journal of Vocational Behaviour*, 34, 299-317.
- Mathieu, J.E. & Zajac, D.M. (1990). A review and meta-analysis of the antecedents, correlates and consequences of organizational commitment. *Psychological Bulletin*, *108* (2), 171-194.
- Matuna, J.M. (1996). *Excessive job mobility among black managers*. Unpublished masters thesis. Johannesburg: University of the Witwatersrand.
- Mayfield, J. & Mayfield, M. (2002). Leader communication strategies critical paths to improving employee commitment. *American Business Review*, 20 (2), 89-94.
- McFarlin, D.B. & Sweeney, P.D. (1992). Distributive and procedural justice as predictors of satisfaction with personal and organizational outcomes. *Academy of Management Journal*, *35*, 626-637.
- McKelvey, B. & Sekaran, U. (1977). Toward a career-based theory of job involvement: A study of scientists and engineers. *Administrative Science Quarterly*, 22, 281-305.
- Meyer, J.P. & Allen, N.J. (1984). Testing a "side bet theory" of organizational commitment: Some methodological considerations. *Journal of Applied Psychology, 69* (3), 372-378.
- Meyer, J.P. & Allen, N.J. (1988). Links between work experiences and organizational commitment during the first year of employment: A longitudinal analysis. *Journal of Occupational Psychology*, *61*, 195-209.
- Morris, J.H. & Sherman, J.D. (1981). Generalizability of an organizational commitment model. *Academy of Management Journal*, *24* (3), 512-526.
- Morris, J.H. & Steers, R.M. (1980). Structural influences on organizational commitment. *Journal of Vocational Behavior*, *17*, 50-57.
- Mowday, R.T., Porter, L.W. & Steers, R.M. (1982). *Employee*organization linkages: The psychology of commitment, absenteeism and turnover. San Diego, CA: Academic Press.
- Mowday, R.T., Steers, R.M. & Porter, L.W. (1979). The measurement of organizational commitment. *Journal of Vocational Behavior*, 14, 224-247.
- Müller, S.M. & Roodt, G. (1998). Die verband tussen werknemers se houding jeens regstellende aksie en hul werksbetrokkenheid: 'n Eksploratiewe studie (The relationship between employees' attitudes against affirmative action and their work involvement: An explorative study). *Journal of Industrial Psychology, 24* (1), 26-32.
- Newton, T.G. & Keenan, A. (1983). Is work involvement an attribute of the person or the environment? *Journal of Occupational Behavior*, *4*, 169-178.
- Noe, R.A. (1988). An investigation of the determinants of successful assigned mentoring relationships. *Personnel Psychology*, 41, 457-479.
- Pfeffer, J. (1994). Competitive advantage through people: Unleashing the power of the work force. Boston, MA: Harvard Business School Press.
- Porter, L.W., Steers, R.M., Mowday, R.T. & Boulian, P.V. (1974). Organizational commitment, job satisfaction and turnover among psychiatric technicians. *Journal of Applied Psychology*, 59 (5), 603-609.
- Primos, L. (1994). Searching for gold: The challenge for affirmative action recruitment. *People Dynamics*, 32-35.
- Rabinowitz, S., Hall, D.T. & Goodale, J.G. (1977). Job scope and individual differences as predictors of job involvement: Independent or interactive? *Academy of Management Journal*, 20 (2), 273-281.

- Renesch, J. (Ed.). (1992). *New traditions in business*. San Francisco: Berrett-Koehler Publishers.
- Republic of South Africa. (1998). Employment Equity Act No. 55 of 1998. *Government Gazette*, 450 (22209).
- Robbins, S.P., Odendaal, A. & Roodt, G. (2003). Organisational Behaviour: Global and Southern African perspectives. Cape Town: Pearson Education.
- Roberts, A. (1997). Affirmative action. Hell for blacks too? *Financial Mail, 144,* February 21, 18-22.
- Roodt, G. (1991). *Die graad van werkbetrokkenheid as voorspeller van persoonlike welsyn: 'n Studie by bestuurders* (The degree of employee involvement as predictor of personal wellbeing: A study of managers). D Admin-proefskrif. Bloemfontein: Universiteit van die Oranje-Vrystaat.
- Roodt, G. (1992). Organisasieklimaat as voorspeller van organisasie-verbondenheid: Getuienis van 'n suiwer kognitiewe definisie? (Organisation climate as predictor of organisational commitment: Evidence of a pure cognitive definition?) *Acta Academica*, 24 (4), 109-122.
- Roodt, G. (1997). Theoretical and empirical linkages between work-related commitment foci. *SA Journal of Industrial Psychology*, 23 (2), 6-13.
- Roodt, G. (2004). Concept redundancy and contamination in employee commitment research: Current problems and future directions. *Journal of Industrial Psychology*, *30* (1), 82-90.
- Roodt, G., Bester, C.L. & Boshoff, A.B. (1993). Die verband tussen biografiese veranderlikes en bestuurders se werkbetrokkenheid (The relationship between biographical variables and managers work involvement). Acta Academica, 25 (2 & 3), 155-172.
- Rosen, R.H. (1992). The anatomy of a healthy company. In J. Renesch (Ed.), *New traditions in business* (pp. 109-122). San Francisco: Berrett-Koehler Publishers.
- Ruh, R.A., White, J.K. & Wood, R.R. (1975). Job involvement, values, personal background, participation in decision making and job attitudes. *Academy of Management Journal*, 18 (2), 300-312.
- Saal, F.E. (1978). Job involvement: A multivariate approach. Journal of Applied Psychology, 63 (1), 53-61.
- Saal, F.E. (1981). Empirical and theoretical implications of a purely cognitive definition of job involvement. *International Review of Applied Psychology*, *30*, 103-120.
- Schepers, J.M. (1992). *Toetskonstruksie: Teorie en praktyk* (Test construction: Theory and practice). Johannesburg: Rand Afrikaans Universiteit.
- Schwyart, W.R. & Smith, P.C. (1972). Factors in the jobinvolvement of middle managers. *Journal of Applied Psychology*, 56 (3), 227-233.
- Sekaran, U. & Mowday, R.T. (1981). A cross-cultural analysis of the influence of individual and job characteristics on job involvement. *International Review of Applied Psychology*, 30, 51-64.
- Sheldon, M.E. (1971). Investments and involvements as mechanisms producing commitment to the organization. *Administrative Science Quarterly*, *16*, 142-150.
- Sibanda, M. (1995). Taking a tilt at pinball wizards. *Weekly Mail & Guardian*, March 31- April 6, 13.
- Siegel, A.L. & Ruh, R.A. (1973). Job involvement, participation in decision making, personal background and job behavior. Organizational Behavior and Human Performance, 9, 318-327.
- Singh, V., Bains, D. & Vinnicombe, S. (2002). Informal mentoring as an organisational resource. *Long Range Planning*, 35, 389-405.
- Smith, H. & Roodt, G. (2003). Are industries' responding differently to the employment equity challenge? *SA Journal of Human Resource Management*, *1* (1), 32-41.
- Staw, B.M. & Ross, J. (1977). Commitment to a policy decision: A multi-theoretical perspective. Administrative Science Quarterly, 23, 40-64.
- Steers, R.M. (1977). Antecedents and outcomes of organizational commitment. *Administrative Science Quarterly*, 22, 46-56.

- Steers, R.M. & Spencer, D.G. (1977). The role of achievement motivation in job design. *Journal of Applied Psychology*, 62 (4), 472-479.
- Storm, L. & Roodt, G. (2002). Die verband tussen organisasiesosialisering en organisasieverbondenheid (The relationship between organisation socialisation and organisation commitment). *SA Journal of Industrial Psychology*, *28* (1), 14-21.
- Vallabh, M. & Donald, F. (2001). A comparison of black and white managers on intent to leave and job mobility. *SA Journal of Industrial Psychology*, 27 (2), 37-42.
- Van Rooyen, J. (1981). Female career commitment (A lifespan perspective). Special Report. Pers 327, Johannesburg: NIPR.
- Van Zyl, B. & Roodt, G. (2003). Female perceptions on employment equity: Is the glass ceiling cracking? *SA Journal of Human Resource Management*, *1* (2), 13-20.

- Walbrugh, A. & Roodt, G. (2003). Different age groups' response to employment equity practices. *SA Journal of Human Resource Management*, 1 (2), 28-39.
- Welsch, H.P. & La Van, H. (1981). Inter-relationships between organizational commitment and job characteristics, job satisfaction, professional behavior and organizational climate. *Human Relations*, *34*, 1079-1089.
- Williams, L.J. & Hazar, J.T. (1986). Antecedents and consequences of satisfaction and commitment in turnover models: A reanalysis using latent variable structural equation methods. *Journal of Applied Psychology*, *71* (2), 219-231.
- Wingrove, T. (2002). Mentoring challenges to sweeten the medicine. *HR Future*, 2 (11), November/December, 10-12.
- Yousef, D.A. (2000). Organizational commitment and job satisfaction as predictors of attitudes toward organizational change in a non-western setting. *Personnel Review*, 29 (5), 567-592.