South Africa's Incident Registration Information System (IRIS)

Peter Alexander, Carin Runciman and Boitumelo Maruping*

palexander@uj.ac.za crunciman@uj.ac.za bmaruping@uj.ac.za

http://dx.doi.org/10.17159/2413-3108/2016/i58a1513

South Africa's Incident Registration Information System (IRIS) is a comprehensive, computerised database maintained by the South African Police Service. In principle, it records all public order policing activity, including all crowd incidents. While IRIS data is, potentially, a unique source for protest event analysis, it should be approached with considerable care. In this article we aim to correct misunderstandings about the data advanced by academics and in the media, and expose its misuse by police chiefs and politicians. In particular, we argue that the incidents that IRIS reports are not protests, although protests can be found in the raw data. This article is based, in part, on records of 156 230 incidents covering the period 1997–2013. We estimate that only about 67 750 of these, 43% of the total, were protests. This may be the largest number of police-recorded protests released anywhere in the world.

How many protests are there in South Africa each year? A compilation of media reports provides one answer, but the South African Police Service's (SAPS) Incident Registration Information System (IRIS) can take us closer to a reliable estimate, because it contains

considerably more records of protests. However, as we will show in this article, IRIS registers all public order incidents, not just protests, which means the data must be interpreted judiciously.

IRIS and its statistics are widely misunderstood and sometimes wilfully misused. One example of the former was a mistake made by Bilkis Omar, who, in 2007, confused SAPS reports of 'crowd management incidents' with protests.¹ A 2013 article by two journalists broadened the problem. Working from actual IRIS data, they claimed the police had recorded more than

^{*} Peter Alexander is a professor of sociology at the University of Johannesburg, where he is Director: Centre for Social Change and holds the DST/NRF South African Research Chair in Social Change. Carin Runciman is a senior researcher at the Centre for Social Change, University of Johannesburg and Boitumelo Maruping is a senior research assistant at the Centre for Social Change, University of Johannesburg.

3 000 service delivery protests in the preceding four years.² Looking more carefully at the data, we found they had incorrectly assumed that crowd incidents that had been assigned the IRIS 'motive' of 'dissatisfied with service delivery', were protests. 'Incidents' and 'protests' had been conflated yet again, and the IRIS category of 'motive' had been misconstrued. We return to this under *Motives on IRIS*, below.

While researchers' and journalists' errors were most likely unintended, the SAPS leadership have knowingly misled the public. They have done this, in particular, around the issue of violence. For instance, in 2014, Lt. General Elias Mawela, head of Operational Response Services (ORS), the SAPS division that included IRIS, told Parliament: 'Violent protest action escalated from 1 226 in 2011/12, and then in 2012/13 it is 1 882, and in the last financial year [2013/14] it escalated to 1 907.'3 This statement elides 'unrest-related incident'. one of two crowd incident classifications used in SAPS annual reports, with 'violent protest', but, as will be shown, they are not the same. Elsewhere, we have demonstrated that the same slippage was present in speeches by Police Minister Nkosinathi Nhleko and President Jacob Zuma. Disturbed by the way that statistics were being used to criminalise non-violent protests and campaign for increased funding, we exposed the matter for public consideration, and were damned by the SAPS for doing so.4

This article arose out of our attempt to make sense of an enormous amount of IRIS data on crowd incidents. We were granted access to this after a request made under the Promotion of Access to Information Act (PAIA).⁵ In total, the data represents 156 230 incidents, divided among 34 Excel spreadsheets. These covered the years 1997 to 2013, and there were separate sheets for 'crowd (peaceful)' and 'crowd (unrest)'. These two classifications, which IRIS calls 'eventualities', are also referred to as 'crowd management (peaceful)' and 'crowd management (unrest)', and they are aligned with the annual report terms 'peaceful incident' and 'unrest-related incident'.⁶ We refer to events falling under these two eventualities as crowd incidents.⁷

When using the data for protest analysis, one has to define and then find the protests. Regarding the former, we defined a protest as 'a popular mobilisation in support of a collective grievance'.⁸ The latter task, of finding the protests, was extremely laborious, and we were only able to reach estimates through a careful reading of a large random sample of the open-ended notes recorded for each crowd incident. Elsewhere, we estimate that about 67 750 (43%) of the recorded crowd incidents were in fact protests.⁹ In terms of scale, to the best of our knowledge, this means that IRIS contains more records of protests than any other publicly available and analysed police data in the world.

In this article, we limit ourselves to explaining IRIS; that is, its history, logic, concepts and biases. This is a necessary precursor to using its data for counting and analysing the protests it records. IRIS can be used for other purposes, and the article has relevance for anyone concerned with public order policing and crowd management in South Africa.

There are four substantive sections. The first summarises the kind of information that IRIS records, and in the process explains the differences between incidents and protests, and between unrest and violence. It also flags the importance of the relationship between IRIS and public order policing. The second section provides a brief account of their shared history. This paves the way for the third section, which examines IRIS's limitations. The most significant defect is its dependence on the capacity of public order policing to record crowd incidents. We then include, as an example of problems and possibilities of IRIS analysis, a section exploring *motives*, one of the many categories of data to be found in the spreadsheets. This highlights the predominance of labour-related incidents and the rapid rise in the number of communityrelated unrest incidents after 2004.

What IRIS records

Registration of incidents on IRIS is the responsibility of public order police (POP) units, and it is one of their major duties.¹⁰ There are two principal logics underpinning what gets registered on IRIS or, more accurately, what should be registered. These are the recording of (1) all crowd management incidents, whether or not POP were involved, and (2) all incidents involving POP, whether or not these were related to crowd management. In a 2006 training manual, the former were described as 'primary tasks' and the latter as 'secondary functions'.¹¹

As we have seen, there are two classifications of crowd management: crowd (peaceful) and crowd (unrest). The distinction between the two is straightforward. If there was police 'intervention', the incident is categorised as crowd (unrest); if not, as crowd (peaceful). As Lt. Col. Vernon Day from the POP Policy, Standards and Research department explained:

Unrest incidents require some form of police intervention. A spontaneous gathering resulting in a crime for which arrests are made and a case docket opened would constitute unrest. However, failure to give notice, resulting in a spontaneous incident, would not; even if a contravention of [the Regulation of Gatherings] Act 205 of 1993, as long as [it] remains peaceful ... Arrests indicate an intervention, while peaceful incidents require only monitoring.¹²

'Intervention' means the police exerted their physical influence in some way. It is not just about arrests, but would include, for instance, pushbacks, tear gas or rubber bullets.¹³ POP do not have to wait until a crowd has actually been violent before intervening. Firstly, they are expected to act if 'life (and property) is in danger', and, secondly, 'if a national road is being blocked'. The blocking of other roads is left to the discretion of the operational commander.¹⁴ This means that certain forms of non-violent disruption can trigger an intervention, and thus lead to a protest being classified as 'unrest'. The critical point is that an incident is defined as 'unrest' or 'peaceful' determined by whether the police intervened, not by whether there was violence.¹⁵

From 1997, in addition to the primary tasks listed in IRIS, it had three main secondary functions, with a fourth added for the FIFA World Cup, which South Africa hosted in 2010. These are:

- Unrest (other). This includes 'incidents of violence [that] cannot be classified as crowd management tasks, [including] taxi violence, gang violence etc.'.¹⁶ According to our informant, these are often unpredictable and very violent.¹⁷
- Crime prevention. This refers to arrests and confiscations made in the course of a crime prevention operation, which might, initially, have been the responsibility of another force (either within the SAPS or the metro police).¹⁸
- Support. This involves assisting other police, for instance in the search and seizure of dagga.¹⁹ The SAPS 2014 National Instruction on public order policing speaks of 'rendering of specialised operation support'. This includes searching for, arresting and escorting dangerous suspects, protecting VIPs, safeguarding National Key Points, handling crowds, and providing tactical reserves.²⁰
- Movement. This was introduced to cover assistance with logistics during the 2010 FIFA World Cup.²¹ By 2013 there had been just over 500 such incidents, and there is no reference to the classification in the National Instruction.²²

Another way to understand IRIS is to consider what it terms 'types' of incident. These are presented in Appendix 1. This draws on two sources: a 2006 code table, which links types to the five main classifications mentioned above, and a 2015 letter signed by Mawela that only covers crowd management incidents. The appendix helps clarify the differences between the classifications. It firmly underscores the point that protests cannot be equated with crowd incidents, which include church and sporting events as well as strikes and barricades.

Protest analysts should keep in mind that IRIS does not exist to help them do their job. It exists to help the SAPS do its job, in particular to plan actions, monitor incidents, distribute resources, publicise activities, and sometimes make a case for additional funding. In 2006 it recorded about 40 classes of information, including weapons used, types of offence, organisations involved and degrees of injury, as well as eventualities, types and motives.²³

Public order policing and IRIS: an historical summary

It is necessary to place IRIS and its development within the context of public order policing in South Africa. IRIS was established at a moment of insurgency and uncertainty in January 1992, just two months after the formation of the paramilitary Internal Stability Division (ISD).²⁴ The idea was to standardise information, linking this to a process of computerisation,²⁵ but it took five years to develop IRIS into a fully functioning system. On the one hand, public order policing was evolving. In 1995, following the Convention for a Democratic South Africa negotiations, numerous reports by the Goldstone Commission, the passing of the Regulation of Gathering Act (1993) and the 1994 election, the ISD was replaced by POP units. This entailed a process of transformation. 'Crowd

control' was replaced by 'crowd management', which emphasised cooperation with protest organisers. There was retraining, a process of re-appointment aimed at weeding out racists (so we understand), and recruitment of black officers.²⁶ On the other hand, computers were not delivered until 1994, and there were teething troubles and debates about how to classify incidents.²⁷ IRIS generated some data in 1995, but less in 1996, and it was only from 1997 that it produced a full set of information.²⁸

Monique Marks, who in the late 1990s undertook ethnographic research with POP units in Durban, described the period from 1995 to 2001 as a 'golden era'.²⁹ In 2002, in the context of declining numbers of crowd incidents and a public outcry over crime, public order policing was relegated in importance. POP members were re-organised into Area Crime Combatting Units (ACCUs) and deployed to assist local stations. The number of officers was cut from about 11 000 in the POP units to 7 327 in the ACCUs, and it is likely that training deteriorated and the quantity and quality of equipment declined.³⁰

In 2006 there was further restructuring. With the aim of strengthening stations, SAPS areas, a middle level in its organisational hierarchy, were disbanded. The ACCUs were placed under national command, becoming Crime Combating Units (CCUs). Staffing was further reduced, to 2 595, and the number of units was cut from 43 in 2002, to 23.³¹ Large parts of the country, including the whole of Mpumalanga, were left without any units.³² For the SAPS, this cut was a serious blunder. As Omar commented at the time, there was a 'growing number and intensity of service delivery protests and riots',³³ and as Burger commented later: 'The short-sightedness of this decision was soon exposed when xenophobic violence erupted in March 2008.' There was a slight increase in CCU numbers,

to 3 306, in 2009, and then a major expansion, to 5 661, in 2010, the year of the World Cup. $^{\rm 34}$

After the World Cup numbers slumped again, to 4 197 in 2011.³⁵ However, there was some reorganisation of public order policing. The CCUs were rebranded under their old POP identity, and the paramilitary units that fell under the ORS were sometimes deployed to undertake public order policing.³⁶ This was especially apparent at Marikana, where members of the Tactical Response Teams (TRT) killed workers at Scene 1.37 In the wake of the massacre. Zuma called for new measures to combat violent protests, and in 2014 the SAPS requested funds to expand POP from 28 to 54 units, to increase personnel from 4 721 to 9 522, and to spend R3.3 billion on re-capitalisation, all over four years.³⁸ The new shape of public order policing is reflected in a plan to provide crowd management training for 992 metro police and 1 140 TRT officers, as well as 1 826 POP members.³⁹ To the best of our knowledge, the full expansion

has not yet been agreed to by South Africa's Treasury, although some resources have been moved into the POP units from elsewhere in the SAPS.

IRIS data

This brief historical reflection is important for interpreting the IRIS data. Figure 1 merges crowd (peaceful) and crowd (unrest) into a single line. It includes unrest (other), support and movement in one line termed 'other incidents'. Actual numbers are provided in Appendix 2. The high proportion of activity devoted to crime prevention should be noted. After a dip from 2000 to 2002, the line rises again with the formation of the ACCUs. This underlines the importance of crime combatting duties for public order units in this period. The other incidents are a small proportion of the total, although their numbers rise with the World Cup in 2010, and, in the case of unrest (other) and support, continue to increase substantially thereafter.

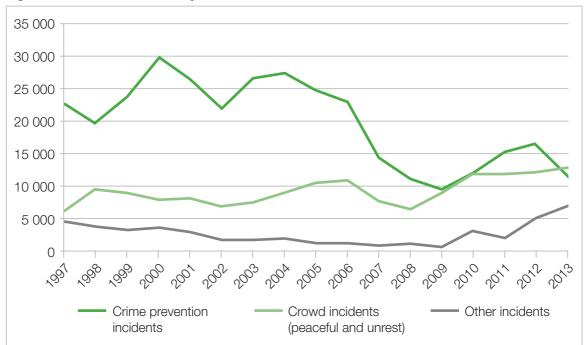


Figure 1: Incidents recorded by IRIS, 1997–2013

Source: IRIS data analysed by authors.

The most important reason for including the graph is to highlight the massive decline in all recorded incidents that occurred after the CCU restructuring of 2006. This affected crime prevention duties but, critically, from the perspective of protest analysis, it also affected crowd management. In the case of Mpumalanga, only four crowd management incidents were logged in the year 2007/8.⁴⁰ Day told us that for the three worst years, IRIS under-recorded crowd incidents by 20%–40%.⁴¹ He added: 'They were policed but not recorded. We didn't have the capacity to get at them.'⁴²

In the above quote 'they' refers to crowd incidents and 'we' refers to the CCUs. This highlights a further problem with using IRIS data. Where crowd management is undertaken by forces other than POP, there is an increased likelihood that an incident will not be registered.43 This has two pertinent consequences. For the first of these, it is necessary to factor in the impact of threat assessment, which has three levels. With Level 1 and Level 2 threats. POP units are. respectively, 'on standby' or 'in reserve'. It is only with a Level 3 threat that they are the 'primary role player'.⁴⁴ The threat level and response can change in the course of an event. According to the National Instruction, where there is violence. 'POP must take full operational command and stabilise the situation'.⁴⁵ In practice, because POP is less involved with Level 1 and Level 2 incidents, there is a higher chance that these will not be recorded, and, as a result, IRIS probably under-records peaceful protests. The second consequence is a geographical predisposition in the under-recording of incidents. In 2014, there were 28 POP units. These were stationed in the eight metros and 20 other major towns. A few extra POP units have been added in the last two years, but the situation has not changed significantly. If a protest occurs a

significant distance from where the units are located, there is a higher chance that it will be covered by local police, or perhaps occur without a police presence. Hence, there is an urban bias in IRIS data.

According to Day, the proportion of incidents registered has been improving, with IRIS now missing only about 5% (most of these being in rural areas).⁴⁶ The SAPS's concern to secure additional funding for POP would be an incentive to improve the quantity of registrations, and its expansion should further increase reliability. However, one is wary of depending too heavily on this 5% figure, because we are finding media-reported protests on our database that do not appear on IRIS.⁴⁷

A further factor affecting assessments of the total number of protests is that the quality of data output is determined by the quality of data input. Unit commanders are instructed to ensure speedy capture of data. This is achieved by deploying at least one officer per shift to undertake the task.⁴⁸ Each POP unit has an IRIS controller responsible for checking data integrity and the system is, or was in 2006, maintained by the ORS Management Centre in Pretoria.⁴⁹

However, with evident frustration and concern, the authors of the Training Manual declare:

MANAGEMENT, CONTROLLERS AND USERS MUST HOWEVER REMEMBER THAT THE IRIS SYSTEM IS NOT A MAGICAL SYSTEM ... The quality of the statistics ... is wholly dependent on the quality of the information which is entered into the system. ... [IRIS presents statistics] in a user friendly format [but] ... [t]his is not always a true reflection of what is occurring in an area, because the information [on] incidents [is] not captured correctly or not captured at all.⁵⁰

From reading the IRIS data sheets, we can also attest to the uneven quality of data capture.

From comments by SAPS officers and a government minister, we know there may be a variety of reasons for this, including the poor education of many officers, inadequate training and overwork. The SAPS is aware of the problems that exist with IRIS and we understand that there have been internal discussions about how it might be improved.⁵¹

Motives on IRIS

This section examines a problem raised in the introduction, that of literal and uncritical interpretation of the IRIS lexicon. It looks specifically at motives. In the process we make an assessment of what crowd incidents were about, providing clues for further analysis of protests (a second phase in our research that is not considered in this article).

'Motives' are assigned to incidents using a dropdown menu. For crowd management incidents between 1997 and 2008 there were 60 options to choose from, and from 2009 onwards there were 72. An incident could be recorded with more than one motive, but until 2013 it was not obligatory to assign a motive to an incident. Indeed, 34% of all incidents recorded between 1997 and 2013 were listed as 'no motive registered', which is a significant obstacle for analysis. In practice, minimal use was made of the majority of motive options and Figure 2 just shows the 10 most frequently cited. It excludes, as do percentages below, no motive registered. The two most common motives were 'demand wage increases' and 'labour dispute', which together accounted for 25% of incidents. 'Sporting event' and 'social event' combined accounted for 10%. 'Dissatisfied with service delivery' represented 4% of the incidents. 'Solidarity', the third most common motive, is defined vaguely and applied inconsistently, and 'Forcing of demands &' (sic), the fifth most common (despite only being used until 1999), was also ambiguous.52

Looking at the notes recorded for each incident, it is clearly wrong to assume that

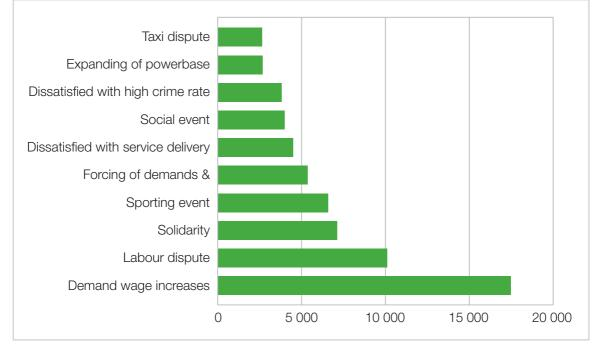


Figure 2: Most commonly assigned motive options on IRIS database, 1997-2013

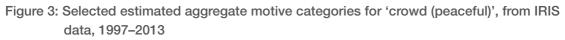
Source: IRIS data analysed by authors.

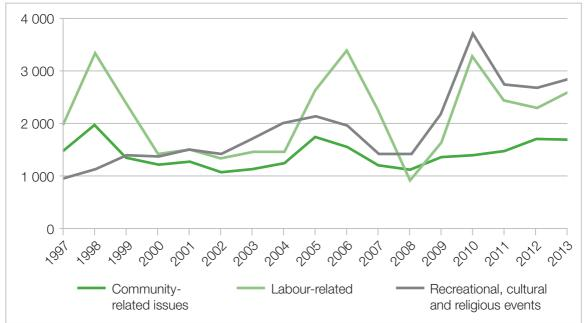
'dissatisfied with service delivery' equates to 'service delivery protest' (as the Media24 journalists assumed). Two examples will illustrate the problem. The first, a crowd (peaceful) incident that occurred in the Eastern Cape in 2013, was an official event or imbizo that discussed service delivery. There is no indication that a protest took place. While it is likely that a higher proportion of crowd (unrest) incidents recorded as 'dissatisfied with service delivery' were indeed protests, there were exceptions. In a second example, from North West in 2009, there was a protest, but not over service delivery. Possibly the recording officer conflated service delivery protest and community protest. On the other hand, there are numerous incidents assigned another motive that most of us would regard as a service delivery protest. Our conclusion is twofold: once again, one should not confuse an incident with a protest, and the assigned motives cannot be taken at face value.

That said, 'motives' can be used to gain some insight into the nature of incidents. We tried to

get a sense of major trends by aggregating 'motives' into 10 broad categories.⁵³ As part of the process, we examined samples of incidents where the motive was absent or its meaning obscure. Clearly there is a high level of approximation in this process and a good deal of circumspection is required when interpreting the results. In the graphs that follow we only show the three most numerous kinds of aggregated motives.⁵⁴ For both of the graphs, the previously mentioned problem with data for 2007 to 2009 should be kept in mind.

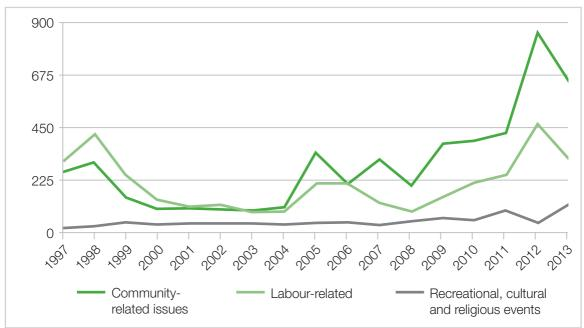
In Figure 3, crowd (peaceful) incidents, there is a peak for labour-related and recreational, cultural and religious (RCR) incidents in 2010. This can be explained by, respectively, the 2010 public sector workers' strike, which in terms of working days lost was the largest in South African history, and the FIFA World Cup. There were fewer community-related events than labour-related and RCR events, and the trend for the former is flat. The picture that emerges in Figure 4, showing crowd (unrest) incidents is





Source: IRIS data analysed by authors.

Figure 4: Selected estimated aggregate motive categories for 'crowd (unrest)', from IRIS data, 1997–2013



Source: IRIS data analysed by authors.

quite different (though it must be kept in mind that there were far fewer 'unrest' than 'peaceful' incidents). Here there are fewer RCR incidents than either labour-related or community incidents and the line is flat. For labour-related incidents, there are two peaks, the one in 1998 and another in 2012, the year of the Marikana Massacre (although the Marikana strike itself was only a very small proportion of the total). The pattern for community-related incidents is more dramatic. Here there is a nadir in 2003 (as there is for labour-related incidents). followed by a strong upward trend, leading to a pinnacle in 2012. It is clear from the notes that, overwhelmingly, the community-related unrest incidents are protests, and that our database of media-reported community protests has a similar shape.

The graphs are revealing, for three main reasons. Firstly, the large number of RCR events underscores the fact that a high proportion of crowd incidents are not protests. Secondly, the media focus on community protests has drawn attention away from the high level of labourrelated action in South Africa. Thirdly, from 2004, there has been an explosion in unrestrelated community protests, reflecting what we have called a 'rebellion of the poor'.

Conclusion

For counting and analysing protests, data from IRIS has the potential to be a source of considerable value. The sheer number of recorded incidents made available to us is astounding, probably larger than anything similar elsewhere in the world. However, IRIS has been misrepresented by the SAPS and misunderstood by academics and journalists. We have attempted to correct false impressions and have argued that its data needs to be treated critically and with care. IRIS exists to assist POP, and they are required to record crowd management incidents, not protests. We estimate that less than half of registered incidents are protests. Moreover, with the two main crowd incident categories, 'unrest' is

defined by police intervention, not violence, and 'peaceful' refers to an absence of intervention, rather than an absence of violence. Further, there are limitations to the capacity of POP to capture information accurately. If one is aware of these problems, and can find ways to address them, IRIS data becomes an unparalleled source of information for protest analysis. Its value is enhanced if utilised alongside other sources, for instance media reports and qualitative research.

Appendix 1: 'Types' of IRIS incident listed in 2006 code tables and a 2015 letter

Type of incident	Crowd manage- ment (peaceful)	Crowd manage- ment (unrest)	Unrest incident (other)	Crime prevention	Support	2015 letter ⁵⁶
Accident					Х	
Arrests				х	Х	
Arson		Х	Х			
Assembly (church)	Х					Х
Assembly (festivity/ commemoration)	x	х				х
Assembly (elections)						Х
Assembly (funeral)	Х					Х
Assembly (meeting)	Х	Х				Х
Assembly (music festival)	Х	Х				Х
Assembly (political meeting)	Х	Х				Х
Assembly (poster demonstration)	х	Х				х
Assembly (procession)	Х	Х				Х
Assembly (sport)	Х	Х				Х
Attack		Х	Х		Х	
Barricade		Х	Х			Х
Bomb threat					Х	
Boycott action	Х	Х				Х
Corpses found					Х	
Deliberate damage		Х	Х			
Demonstration	Х	Х				Х
Disaster/catastrophe					Х	Х
Explosion			Х		Х	
Gathering	Х	Х				Х
Hijacking			Х		Х	
Hostage situation		Х	Х		Х	Х
Intimidation		Х	х			Х
Occupation		Х				х
Seizure				Х	Х	
Siege			Х			
Sit-in	Х	Х				Х
Stayaway action						Х
Strike (labour affairs)	Х	Х				Х
Strike (occupation)						Х
Strike (stayaway)	Х					Х
Threat			х			

Year	Crowd (peaceful)	Crowd (unrest)	Unrest (other)	Crime prevention	Support	Movement
1997	5 386	895	2 535	22 665	2 195	_
1998	8 315	1 198	2 227	19 657	1 489	_
1999	8 227	746	1 852	23 790	1 393	_
2000	7 202	718	1 398	29 605	2.349	_
2001	7 569	637	1 152	26 360	1 761	_
2002	6 433	572	557	21 740	1 203	_
2003	7 078	537	496	26 561	1 132	_
2004	8 307	573	533	27 465	1 441	_
2005	9 532	943	383	24 694	941	_
2006	10 049	861	573	22 937	745	-
2007	6 833	714	583	14 492	285	_
2008	5 747	740	908	11 241	273	_
2009	7 967	892	462	9 556	235	_
2010	11 179	948	604	12 184	961	1 585
2011	10 918	1 231	768	15 335	1 359	4
2012	10 351	1 819	1 208	16 519	3 814	183
2013	11 095	1 704	1 559	11 349	4 816	519
Total	142 188	17 728	17 798	336 114	26 392	2 292

Appendix 2: Total incidents recorded on IRIS, by classification, 1997–2013⁵⁷

To comment on this article visit

http://www.issafrica.org/sacq.php

Notes

- Bilkis Omar, SAPS' costly restructuring: a review of public order policing capacity, Institute for Security Studies (ISS), Monograph, 138, October 2007, 17–18. The mistake was repeated by Shauna Mottair and Patrick Bond, The politics of discontent and social protest, *Politikon*, 3:3, 2012, 310, and Monique Marks and David Bruce, Groundhog Day? Public order policing twenty years into democracy, *South African Journal of Criminal Justice*, 27:3, 2014.
- 2 News24, Athandiwe Saba and Jeanne van der Merwe, SA has a protest every two days, 21 January 2013. This error was reinforced by Jane Duncan, *The rise of the securocrats: the case of South Africa*, Johannesburg: Jacana Media, 2014, 124–5.
- 3 This quote is taken directly from a recording of Lt. General Elias Mawela's statement. We are grateful to Monique Doyle for providing the link to this recording. Mawela's assessment was embellished by Riah Piyega, the SAPS National Commissioner.
- 4 See Peter Alexander, Carin Runciman and Boitumelo Maruping, South African Police Service data on crowd incidents: a preliminary analysis, Johannesburg: South African Research Chair in Social Change, University of Johannesburg; Carin Runciman et al., Counting policerecorded protests: based on South African Police Service data, Johannesburg: Social Change Research Unit, University of Johannesburg. Both reports are available at the Centre for Social Change's website.
- 5 We are grateful to the South African History Archive for assistance in making the PAIA request.
- 6 When we re-formatted the Incident Registration Information System (IRIS) data by financial year, to bring it into line with the annual reports, we found that the numbers were very similar to those in the reports, but not exactly the same. We cannot explain the difference.
- 7 For each incident there were 10 column headings, which included date, province, motive and, crucially, a note that provided a brief description of what happened. For further details see our technical report: Alexander, Runciman and Maruping, South African Police Service data on crowd incidents.
- 8 For our exposition, see Runciman et al., *Counting police*recorded protests, 17–20.
- 9 Ibid., 12, 37.
- Operational Response Services (ORS) Division (of SAPS), National Instruction 4 of 2014. Public order police: crowd management during public gatherings and demonstrations, 6, http://protestinfo.org.za/download/saps_standing_orders/ National-Instruction-4-of-2014-Public-Order-Police-Crowd-Management-During-Public-Gatherings-and-Demonstrations.pdf.
- 11 BMR Stroh and HL Louwrens, Training manual, 9 January 2006, 6–7, SAHA, SAH-2015-SAP-0024 (A20.02.06). Parts of this manual may have been superseded by an information management manual, which we have not seen and do not know the fate of. See ORS, National instruction. There is a possible exception to the distinction, which is that, in

2006, IRIS was supposed to record all 'unrest', including taxi violence, whether or not Area Crime Combatting Units (ACCUs) were involved. In addition, IRIS records operational plans for crowd management, which, according to the training manual, should be registered under 'peaceful'.

- 12 Lt. Col. Vernon Day, email to Prof. Peter Alexander, 21 May 2015. We are obliged to Day for taking the time to explain IRIS to us, both in this email and by letter. On arrests, see also letter from Lt. Gen. E Mawela to Prof. Jane Duncan, letter headed 'Request for information regarding crowd management (peaceful) and crowd management (unrest) on IRIS system', 6 March 2015. We are grateful to Duncan for sharing the letter.
- 13 Vernon Day, interview with Peter Alexander, 20 August 2014.
- 14 ORS, National instruction, 16, 19.
- 15 The peaceful/unrest distinction replaced an earlier one between 'lawful' and 'unlawful' on the grounds that 'the right to protest is a Human Right [and] gatherings are not considered either legal or illegal'. See Minister of Police, Written reply to National Assembly, 19 April 2010, 36/1/4/1/201000030.
- 16 ORS, National instruction, 16, 19.
- 17 Day, interview.
- 18 Stroh and Louwrens, Training manual, 12. While, to the best of our knowledge, IRIS retains the distinction between 'unrest (other)' and 'crime prevention', the SAPS also refers generically to 'Combatting of serious and violent crime'. See ORS, National instruction, 5–6.
- 19 Stroh and Louwrens, Training manual, 12.
- 20 ORS, National instruction, 5.
- 21 Day, interview.
- 22 IRIS, Incidents by class, 1996–2013, SAHA, SAH-2014-SAP-0008.
- 23 SAPS, Code tables for IRIS, SAHA, SAH-2015-SAP-0024 (A20.02.07).
- 24 Stroh and Louwrens, Training manual, 4; Marks and Bruce, Groundhog Day?, 353–5.
- 25 Stroh and Louwrens, Training manual, 4.
- 26 Day, interview.
- 27 Stroh and Louwrens, Training manual, 4; Day, interview.
- 28 For 1996, seven crowd (peaceful) and four crowd (unrest) incidents were recorded. For 1997, the respective figures are 5 386 and 895. See IRIS, Incidents by class, 1996–2013.
- 29 Marks and Bruce, Groundhog Day?, 355.
- 30 SAPS, Enhancing of the public order policing capacity, slide 6; Marks and Bruce, Groundhog Day?, 353, 360.
- 31 SAPS, Enhancing of the public order policing capacity. There had been 42 units in 1995.
- 32 Natasha Vally, National trends around protest action: mapping protest action in South Africa, presentation to Centre for Sociological Research, 8.
- 33 Bilkis Omar, Crowd control: can the public order police still deliver? South African Crime Quarterly, 15, 2006, 1.
- 34 Johan Burger, Public violence: what does it mean for the police?, presentation to Institute for Security Studies seminar, 13 March 2014, slide 6.

- 35 SAPS, Enhancing of the public order policing capacity, slide 6.
- 36 Marks and Bruce, Groundhog Day?, 364-6.
- 37 Peter Alexander, Marikana Commission of Inquiry: from narratives towards history, *Journal of South African Studies*, 42:5, 2016, 823–28.
- 38 SAPS, Enhancing of the public order policing capacity, slides 4 and 37.
- 39 The plan was to undertake this before the 2019 general election. Ibid., specifically slide 28.
- 40 Vally, National trends around protest action, 9.
- 41 Day, interview.
- 42 Ibid.
- 43 Ibid.; Marks and Bruce, Groundhog Day?, 352.
- 44 ORS, National instruction, 6. A Level 1 threat would include a peaceful gathering or less significant sports event; a Level 2 threat implies an unconfirmed possibility of injuries or damage; and a Level 3 threat is determined by confirmed information of a likely threat to lives or property.
- 45 Ibid.
- 46 Day, interview.
- 47 Similarly, in a case study of Mbombela Municipality, 2011 and 2012, Duncan showed that many planned protests reported to the municipality were not recorded on IRIS. We are uncomfortable about placing too much weight on this example, however, because Mbombela is in Mpumalanga and, to the best of our knowledge, did not have a CCU at that time. See Jane Duncan, *Protest nation: the right to protest in South Africa,* Scottsville: UKZN Press, 2016, 42.
- 48 ORS, National instruction, 6
- 49 Ibid.; Stroh and Louwrens, Training manual, 8.
- 50 Stroh and Louwrens, Training manual, 4-5.
- 51 Discussion at seminar organised by the Human Sciences Research Council and University of Johannesburg, 'Rebellion of the poor: research, politics, policing and people', Pretoria, 30 June 2016. Participants included SAPS generals and the deputy minister for co-operative governance and traditional affairs. See also Day, interview.
- 52 'Solidarity' was defined as: 'If a person or group of persons show their dissatisfaction/approval of a certain incident/ action through joint actions or speeches'. 'Forcing of demands' was defined as: 'The act, by a person/persons of forcing their demands upon another in some way or another'. See Stroh and Louwrens, Training manual, Appendix C: Definitions of the types of incidents and reasons/motives.
- 53 For full methodology see Alexander, Runciman and Maruping, South African Police Service data on crowd incidents, 43–45.
- 54 Those not included in the graphs are: education-related, official government and party political events, crime and policing-related, transport-related, elections, racism and xenophobia, and other.
- 55 SAPS, Code tables for IRIS. Definitions for the categories of 'type' are available in Stroh and Louwrens, Training manual, Appendix C: Definitions of the types of incidents and reasons/motives. 'Gathering' has various meanings, and in Appendix C, page 2, it is defined as: 'The spontaneous

assembly of a number of persons without a joint goal or objective, after an incident or happening, e.g. a fire, accident or explosion.' It also explains (page 1) that 'crowd management tasks imply that the number of persons involved must be greater than 15 [but] this excludes a demonstration'. So, in contrast to 'gathering', the definition of 'demonstration' is aligned to that of the RGA.

- 56 Mawela to Duncan, letter.
- 57 IRIS, Incidents by class, 1996–2013.