

# NEW GROUP OF TOURNAISIAN ADVANCED *SIPHONODELLA* (CONODONTS, LOWER CARBONIFEROUS)

# ARTEM N. PLOTITSYN

N.P. Yushkin Institute of Geology Komi SC UB RAS, Pervomayskaya 54, Syktyvkar, Komi Republic, Russia. E-mail: anplotitzyn@rambler.ru

Associate Editor: Silvia Gardin.

To cite this article: Plotitsyn A.N (2022) - New group of Tournaisian advanced Siphonodella (Conodonts, Lower Carboniferous). Riv. It. Paleontol. Strat., 128(3): 607-623.

Keywords: Conodonts; advanced Siphonodella; Tournaisian; lower Carboniferous; Siphonodella vladimirovi nom. nov.

Abstract. A new morphological group of advanced Siphonodella with diagonal or/and longitudinal ribbed ornamentation on the upper side of the platform of the P1 elements was identified and described based on the author's paleontological material from the Polar Urals and published data from East European, Central, and Northeast Asian successions. The group includes two valid species Siphonodella nandongensis Li and Siphonodella vladimirovi Plotitsyn nom. nov. Due to the low representativeness of the paleontological material, eight taxa are described in an open nomenclature under the species names Siphonodella sp. A-H. Siphonodella vladimirovi is described as a nomen novum in accordance with the recommendations of the International code of zoological nomenclature (previously identified species appeared under the invalid species names Siphonodella diagonalica Pazukhin or Siphonodella zeravshanica Bardasheva). It is assumed that the species Siphonodella nandongensis Li, Siphonodella vladimirovi Plotitsyn, and Siphonodella sp. A-H came from morphologically similar species from the cosmopolitan group or as descendants of the East European group.

# INTRODUCTION

Conodonts of the *Siphonodella* genus are of great stratigraphic importance at the terminal Famennian-Tournaisian. The different variants of global zonations have been developed based on the phylomorphogeny of siphonodellids (Sandberg et al. 1978; Ji 1985; Kaiser et al. 2009; Becker et al. 2016; Corradini et al. 2017; Hogancamp et al. 2019; Zhuravlev et al. 2021). Along with global variants of zonations, a number of regional zonal scales have been developed based on the phylomorphogeny of

Received: January 13, 2022; accepted: May 4, 2022

endemic shallow-water groups of the *Siphonodella* (Ji & Ziegler 1992; Zhuravlev 2017b). Moreover, *Siphonodella sulcata* (Huddle) is a biostratigraphic marker of the base of the Carboniferous (Paproth et al. 1991). The great research interest in this group of conodonts has led to a significant expansion of the taxonomic composition of siphonodellids. A number of new species of advanced (possessing rostrum) siphonodellids have been described only in last decade (Kaiser et al. 2017; Zhuravlev 2017a; Zhuravlev & Plotitsyn 2017; Zhuravlev 2019; Souquet et al. 2020) and taxonomical revisions carried out in the last decade (Zhuravlev & Plotitsyn 2017; Zhuravlev et al. 2021). At the same time, the emergence of specific specimens has been noted, which

upper (oral) lower (aboral) side side rostral anterior (ventral) basal pit ridges process carina OUTER (rostral) SIDE INNER (caudal) SIDE node posterior (dorsal) process transverse keel ridge (costa) diagonal or longitudinal "streaky" ridge

Fig. 1 - Main morphological features of the P1 element of the advanced *Siphonodella*.

differ morphologically from already known and previously described species.

Traditionally, morphological features such as the type of ornamentation of the outer (rostral) and inner (caudal) sides of the upper (oral) side of the platform, platform outlines, morphological features of the lower (aboral) side of the platform, as well as the development and structure of the rostrum are important in the taxonomic diagnosis of the *Siphonodella* species (Fig. 1).

The Siphonodella species were subdivided into different groups according to their morphological features and geographic or facies distribution. Sandberg et al. (1978) subdivided siphonodellids into groups based on the morphology of the lower side of the P1 element (pseudokeel, keel, depressed keel). The same trait was used by Ji (1985) for subdividing the genus on subgenera: Eosiphonodella having a pseudokeel and Siphonodella possessing a keel. Several groups of advanced siphonodellids (possessing a rostrum) were distinguished on the basis of the structure of the rostrum (Zhuravlev & Plotitsyn 2017). Two groups of siphonodellids were also recognised on the basis of their ecology (shallow-water and deep-water taxa) (Ji & Ziegler 1992) and their palaeogeographic distribution (endemics and taxa of global distribution) (Zhuravlev 2017b). Siphonodellids can further be subdivided into the following groups based on the features of ornamentation of

the upper side of the platform and features of paleogeographic distribution: a group of cosmopolitans characterised by thin ornamentation of P1 elements mainly from nodes and transverse ridges; a group of endemic "Chinese" smooth siphonodellids (the area of distribution is limited by the epicontinental seas of the eastern part of the Paleotethys); a group of endemic "East European" smooth or roughly ornamented representatives of the genus (range - epicontinental seas of the western part of the Paleotethys) (Fig. 2).

The group affiliation of Siphonodella kalvodai Kaiser, Kumpan & Cigler, S. leiosa Souquet, Corradini & Girard, and S. belkai Dzik is unclear. The ornamentation of Siphonodella kalvodai Kaiser, Kumpan & Cigler is close to that of the East European group. However, this species has not been found in the type localities (Donetz, Moscow, and Pechora basins) of representatives of this group. Siphonodella leiosa Souquet, Corradini & Girard is insufficiently studied, since it has only been described at a single location at Puech de la Suque section, Montagne Noire, France (Souquet et al. 2020). This ornamentation of this species resembles more closely that of the group of cosmopolitans, since the forms, especially, at the late stages of ontogeny bear thin ornamentation in the form of nodes and short transverse ridges (Fig. 2, D-H; Souquet et al. 2020). For example, Siphonodella *lanei* Zhuravlev & Plotitsyn (= *S. crenulata* (Cooper) M2) or some S. obsoleta Hass have a similar thin reduced ornamentation. Despite the lack of ornamentation, and due to its wide paleogeographic distribution (Kaiser et al. 2017), S. belkai Dzik is more similar to the cosmopolitan group. In the group of cosmopolitans, there are taxa which have no or greatly reduced ornamentation (for example, S. isosticha (Cooper), some late S. obsoleta Hass and S. lanei Zhuravlev & Plotitsyn). Despite this, the species Siphonodella kalvodai Kaiser, Kumpan & Cigler, S. leiosa Souquet, Corradini & Girard, and S. belkai Dzik have not been assigned to any group and are included on the paleogeographic map separately as species with unclear group affiliation (Fig. 2).

Rare siphonodellids with specific diagonal or/ and longitudinal ribbed ornamentation on the inner side of the platform stand out among the already known *Siphonodella* species.

Of all the known siphonodellids with diagonal or/and longitudinal ribbed ornamentation, only *Siphonodella nandongensis* Li has been described (Li et al.

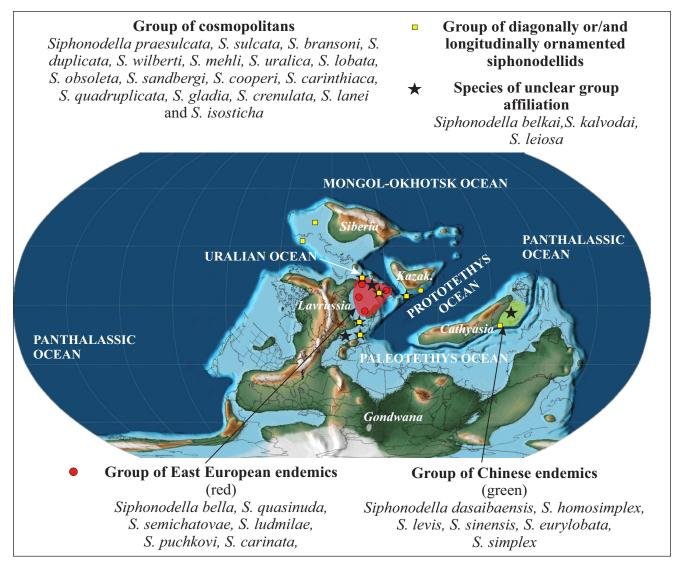


Fig. 2 - Taxonomic composition and paleogeographic distribution of *Siphonodella* groups on the base of Early Carboniferous paleogeographic map (Scotese 2016).

2014). Siphonodella "diagonalica" Pazukhin and S. aff. "diagonalica" Pazukhin were also mentioned in the article by Bardasheva et al. (2004). In addition, drawings of Siphonodella diagonalica Pazukhin and S. zeravshanica Bardasheva were published in the abstracts of PhD thesises by V.N. Pazukhin (Pazukhin 1989) and N.P. Bardasheva (Bardasheva 1997), respectively. Moreover, some siphonodellids from this group have often been diagnosed as other known species, which in turn has created a number of taxonomic problems, affecting the accuracy of biostratigraphy.

Thus, this article aims to systematise the author's and previously published data on the morphology, taxonomic composition, and stratigraphic ranges of the new group of diagonal or/and longitudinal ornamented representatives of the *Siphonodella*.

#### MATERIALS

The author's studied materials derive from the Malaya Usa River section in the Polar Urals (part of the North Uralian region) in the northeast of the European part of Russia. During the Late Devonian-Early Carboniferous, the North Uralian region was a shelf area of the Uralian Ocean (paleostrait) which was located between the Laurussia and Kazakhstania paleocontinents (Puchkov 2010; Korobkin & Buslov 2011; Scotese 2016). The Devonian-Carboniferous boundary deposits of the epicontinental seas of Laurussia within the North Uralian region were formed under various conditions from a shallow carbonate platform to bathyal facies belts (Sobolev 2005; Zhuravlev 2003, 2012; Plotitsyn et al. 2018b). The geological structure of the Malaya Usa River basin dominated by Paleozoic carbonate sedimentary successions. Exposed Tournaisian deposits of the Malaya Usa River basin are represented mainly by two types of sections: 1) predominantly carbonate deposits with siliceous nodules of a shallow-water carbonate platform of the Vazhhanovey Formation (Shishkin et al. 2007; Zhuravlev & Plotitsyn 2017); 2) siliceous-carbonate relatively deep-water shelf deposits of the Buredan Formation (Kolesnik 1993; Shishkin et al. 2007; Plotitsyn et al. 2018a). The

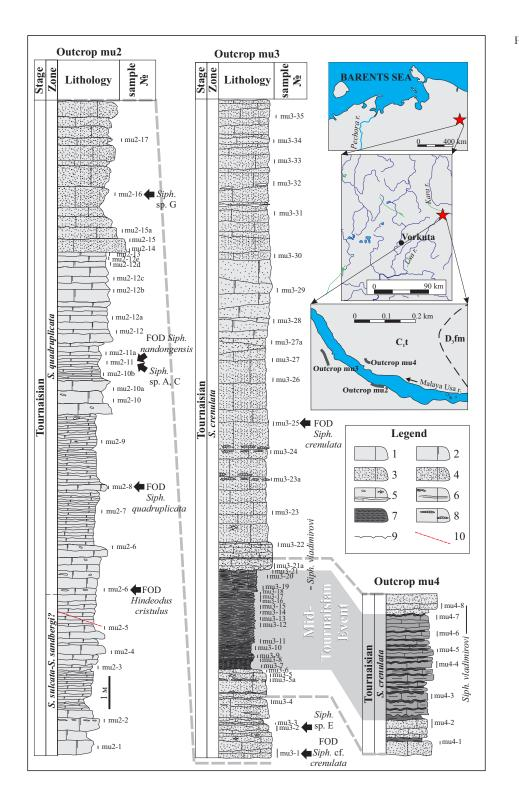


Fig. 3 - Lithological logs of the Tournaisian outcrops mu2, mu3, and mu4 in the upper reaches of the Malaya Usa River (Polal Urals, NE of the European part of Russia) with the occurrences of stratigraphically important Siphonodella species and siphonodellids with longitudinal or/and diagonal ornamentation (Plotitsyn et al. 2018a). Legend: 1 - limestone; 2 - recrystallized limestone, secondary dolomite; 3 - bioclastic limestone; 4 calcarenite; 5 - calcite nests, veins and fine veins; 6 - clayey limestone; 7 - argillite; 8 - cherts, cherty nodules; 9 - supposed gap; 10 - smallamplitude fault. FOD - First Occurrence Datum.

material for this article was obtained from several outcrops located in the upper reaches of the Malaya Usa River (coordinates of outcrops: mu2 (67°39'42"N; 65°11'14"E), mu3 (67°39'47"N; 65°10'59"E); mu4 (67°39'42"N; 65°11'14"E)). The deposits exposed in these outcrops are dated to the *sulcata*(?)-*quadruplicata* (*crenulata*) conodont zonal interval (Fig. 3) (Plotitsyn et al. 2018a). Lithologically, they are represented by micritic, bioclastic limestones and, to varying degrees, their dolomitised varieties. There are few interbeds and members of massive calcarenites and calcareous argillites and black shales. The accumulation of sediments took place below the wave base under conditions of a likely gentle slope. At the same time, the Malaya Usa River section probably occupied an intermediate position between the sections of the shallow-water carbonate platform and deep-water sections of the shelf or continental slope (Plotitsyn et al. 2018a).

Black shales in outcrop mu3 are considered as transgressive black shales of the Lower Alum Shale event or so-called Mid-Tournaisian event (Plotitsyn 2016; Plotitsyn et al. 2018a). The level of the Mid-Tournaisian event is noted within the *S. quadruplicata* Zone near the first occurrence datum (FOD) of *Siphonodella crenulata* (Cooper) and is marked by lithological data and by carbonate carbon isotope variations. The transgressive phase of the Mid-Tournaisian event (within the *S. quadruplicata* Zone or at the base of the *S. crenulata*  Zone) is marked by a lighter carbon isotopic composition (within 1–2 ‰), similar to data from other sections of the Ural region (Sobolev 2011; Plotitsyn 2016; Plotitsyn et al. 2018a; Mizens et al. 2015; Zhuravlev et al. 2020) and some other regions of the world (Buggisch et al. 2008; Yao et al. 2015).

All specimens of *Siphonodella* with diagonal or/and longitudinal type of ornamentation from the Polar Urals sections are deposited in the A.A. Chernov Museum of the N.P. Yushkin Institute of Geology Komi SC UrB RAS, Syktyvkar, Russia (collection nos. 333/26, 333/29, 512/1, 512/20).

## **TAXONOMIC NOTES**

First of all, it should be said that the longitudinal or/and diagonal ornamentation of the inner side of the platform is observed in siphonodellids, which can be attributed to the group of cosmopolitans and the East European group. The presence of similar ornamentation suggests the kinship of these groups. Traditionally, in the species diagnostics of the Siphonodella, a change in the type of ornamentation on the outer or inner sides of the platform is a sign of interspecific variability. The first most significant event in the evolution of the genus is the appearance of nodose ornamentation on the inner side of the platform due to the division of the ribs into rows of nodes and the subsequent randomisation of their location. This is clearly demonstrated during the evolutionary transition from Siphonodella duplicata (Branson & Mehl) to S. wilberti Bardasheva, Bardashev, Weddige & Ziegler, which is confirmed by the presence of transitional forms (Zhuravlev et al. 2021). The Siphonodella crenulata (Cooper) – S. lanei Zhuravlev & Plotitsyn transition demonstrates the reduction of ornamentation as well. In this regard, all specimens of diagonally or/and longitudinally ornamented siphonodellids with individual morphological features will be considered as independent taxa.

V.N. Pazukhin described *Siphonodella diagonalica* in an unpublished PhD thesis (1989). Later, also in an unpublished PhD thesis, N.P. Bardasheva (1997) described the species *Siphonodella zeravshanica*, which is similar in its morphological features to the *S. diagonalica* described by Pazukhin. However, both taxonomic names with descriptions were not published in the open press, making them invalid in accordance with Article 11.1 of ICZN (1999). Later, N.P. Bardasheva with co-authors (2004) gave the diagnosis and description of the taxa under the species name Siphonodella "diagonalica" Pazukhin, 1989. However, the authors noted that they had no information about whether V. Pazukhin had published his materials. They considered it possible to use the species name V. Pazukhin gave to these very characteristic forms, however the invalid status of a previously unavailable name cannot be changed by its mere citation (see Article 11.5.2 in ICZN, 1999). A later publication of V.N. Pazukhin (2008) does not use an invalid species name, but incorporates Siphonodella diagonalica on the phylogeny scheme of Siphonodella as S. sp. 1. Thus, guided by Article 13.1.3 of the ICZN (1999), it is necessary to describe the Siphonodella diagonalica under a new species name (nomen novum). In this article, this taxon is described under the species name Siphonodella vladimirovi nom. nov.

In the article by Bardasheva and coauthors (2004), a different specimen with similar ornamentation characteristics (see pl. 1, Fig. 37) is also presented under the specific name Siphonodella "diagonalica" (=Siphonodella vladimirovi nom. nov.). This specimen bears signs of a less developed rostral structure, with dimensions similar to that of Siphonodella vladimirovi nom. nov. (pl. 1, Fig. 37 and Fig. 38). Morphologically close forms were described by V.N. Pazukhin in an unpublished PhD thesis (1989) as Siphonodella kochetkovae. On V.N. Pazukhin's phylomorphogenetic scheme of Siphonodella (Pazukhin 2008), these forms appear as S. sp. 2. According to the assumption of V.N. Pazukhin S. sp. 2 is a descendant of S. vladimirovi nom. nov., from which they were formed by the reduction of the rostral structure (Pazukhin 2008). Due to the lack of paleontological material for a reliable description of this species, it is described in the open nomenclature as Siphonodella sp. D.

Other published representatives of the *Si-phonodella* with diagonal or/and longitudinal ribbed ornamentation appear as known species of the genus, namely: *S. sandbergi* Klapper (Fig. 10, pl. 45, Shilo et al. 1984; Figs. 5-9, pl. 4, Bardasheva et al. 2004), *S. carinthiaca* Schönlaub (A, Fig. 16, Dzik 1997), *S. quadruplicata* (Branson & Mehl) (12, Fig. 5, Kalvoda et al. 2015), and *S. isosticha* (Cooper) (Fig. 4, pl. VI, Danukalova et al. 2019). Often such specimens are diagnosed in the open nomenclature: *Siphonodella* sp. B (Lipnjagov 1979), *S. cf. sandbergi* Klapper (Fig. 13, pl. 3, Bardasheva et al. 2004), *S. aff. quadruplicata* (Branson & Mehl) (Fig.

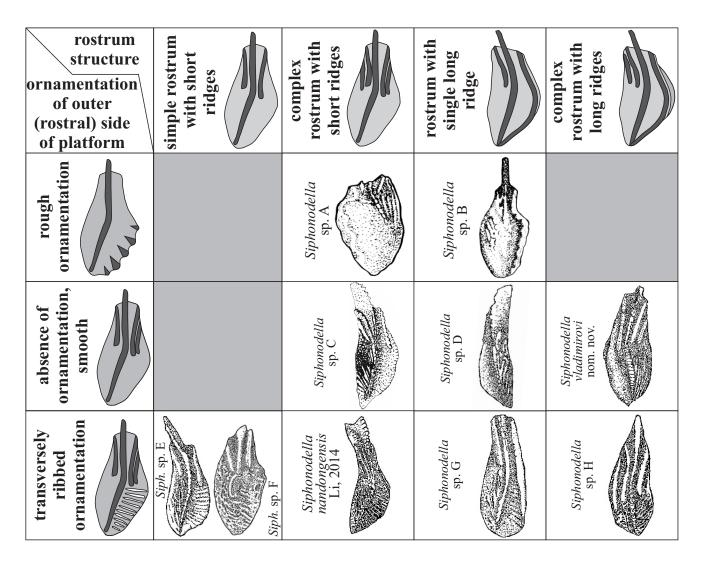


Fig. 4 - Morphological diversity of known specimens diagonally or/and longitudinally ornamented siphonodellids. Drawings of *Siphonodella* sp. A, S. sp. C, S. *vladimirov* nom. nov., S. sp. E, and S. sp. G are based on authors materials. Drawings of *Siphonodella* sp. B, S. sp. D, S. *nandongensis* Li (holotype), S. sp. F, and S. sp. H are based on published photos (Lipnjagov 1979; Shilo et al. 1984; Bardasheva et al. 2004; Li et al. 2014).

14, pl. 2, Plotitsyn et al. 2018a), S. aff. nandongensis Li (Fig. 7, pl. 3, Zhuravlev & Plotitsyn, 2017), S. aff. semichatovae Kononova & Lipnjagov (Fig. 5, pl. 2, Plotitsyn et al. 2018a), S. aff. obsoleta Hass (Fig. 8, pl. 45, Shilo et al. 1984), S. aff. zeravshanica Bardasheva (Fig. 28, pl. 1, Neyevin & Alexeiev 2021), and S. sp. nov. A (Fig. 24, pl. I, Li et al. 2014). The analysis of the rostrum structure and ornamentation of the outer side of the platform of known diagonally or/ and longitudinally ornamented specimens of siphonodellids, with the exception of two already known species (Siphonodella nandongensis Li and S. vladimirovi nom. nov.), demonstrate the existence of at least eight potential new species of Siphonodella (Fig. 4). All potential new species, due to their rare occurrence, are described in an open nomenclature under the species names Siphonodella sp. A-H.

#### Systematic paleontology

# Class **CONODONTA** Pander 1856 Order **Ozarkodinida** Dzik 1976 Family *Elictognathidae* Austin & Rhodes 1981 Genus *Siphonodella* Branson & Mehl 1944

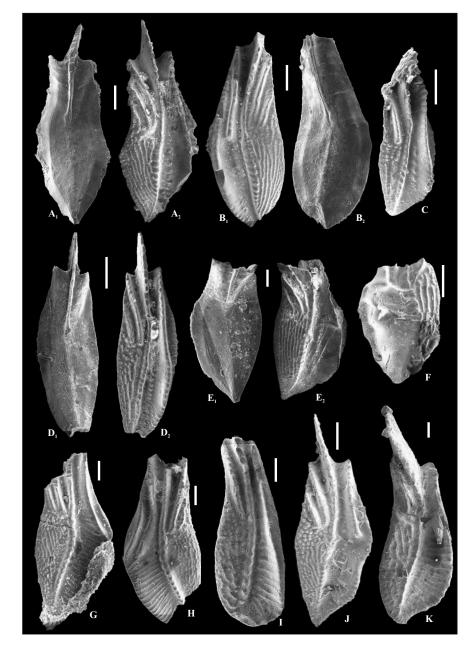
## *Siphonodella vladimirovi* nom. nov. Figs. 5A-E

1984 Siphonodella aff. obsoleta Hass - Shilo et al., pl. 45, Fig. 8;

- 1984 Siphonodella sandbergi Klapper Shilo et al., pl. 45, Fig. 10;
- 2004 Siphonodella "diagonalica" Pazukhin Bardasheva et al., p. 243-244, pl. 1, Fig. 38;
- 2004 Siphonodella aff. "diagonalica" Pazukhin Bardasheva et al., p. 244, pl. 1, Figs. 39-42.

Holotype: The sinistral P1 element of *Siphonodella vladimirovi* illustrated in figure 5B, mu4-6, Malaya Usa River section, Polar Urals.

Fig. 5 - Diagonally or/and longitudinally ornamented siphonodellids from the Tournaisian (S. quadruplicata and S. crenulata zones) of the Polar Urals. A-E - Siphonodella vladimirovi nom. nov.: A - coll. № 512/20-3, sample № mu4-6, S. crenulata Zone; B holotype, coll. № 512/20-4, sample № mu4-6, S. crenulata Zone; C - coll. № 512/1-45, sample № mu3-19, S. crenulata Zone; D - coll. № 512/20-8, sample № mu4-8, S. crenulata Zone; E - coll. No 512/20-5, sample № mu4-7, S. crenulata Zone; F - Siphonodella sp. A, coll. № 512/3-19, sample № mu2-11, S. quadruplicata Zone; G, H - Siphonodella nandongensis Li: G coll. № 512/1-39, sample № mu3-13, S. crenulata Zone; H - coll. № 512/1-23, sample № mu3-11 S. crenulata Zone; I - Siphonodella sp. G, coll. № 333/26-74, sample № mu2-16, S. quadruplicata Zone; J - Siphonodella sp. C, coll. № 333/29-23, sample № mu2-11, S. quadruplicata Zone; K - Siphonodella sp. E, coll. № 512/1-52, sample № mu3-2, S. crenulata Zone. Length of the scale bar - 0.2 mm.



Coll. no. 512/20-4, A. A. Chernov Museum of the N.P. Yushkin Institute of Geology Komi SC UrB RAS, Syktyvkar (Russia).

**Etymology:** The name comes from the first name of the discoverer of the species - Vladimir Nikolaevich Pazukhin.

**Diagnosis:** Advanced species of *Siphonodella* possessing lanceolate, an asymmetrical platform ornamented by longitudinal or/and diagonal ribs on the inner side of the platform. The outer side of platform is smooth. Up to five long and short rostral ridges compose the rostrum. The lower side of the platform is characterised by a small basal pit in the anterior (ventral) half and depressed keel.

**Material:** Six specimens with varying degree of preservation from limestones of the Malaya Usa River section (Polar Urals) and seven published images of specimens from the Shishkat (Tien Shan), Sikambr, and Bazov (Omolon region) sections.

Range and occurrence: Tournaisian, *S. crenulata* Zone of the Polar and Southern Urals (according to the unpublished PhD thesis and published work (Pazukhin 2008) of V.N. Pazukhin); Lower *crenulata* Zone of Southern Tien Shan; *Gnathodus delicatus* Zone (roughly comparable to the Upper *crenulata-isosticha* Zone) of the Omolon region. **Description.** A *Siphonodella* that has a lanceolate narrow asymmetrical platform that becomes wider and more asymmetrical (up to a pear-shaped form) at the late ontogenetic stages. The outer side of the platform is smooth and a small number of nodes ordered in a row in the adcarinal part may be characterised at the late ontogenetic stages. The edge of the long ridge on the outer side or the platform margin on the outer side can be denticulated. The inner side of the platform is ornamented with longitudinal or/and diagonal "streaky" ribs, which in the anterior part of the platform can disintegrate into the nodes. The angle between the ornamentation direction and the carina can range from 0° (longitudinal ornamentation - the line of the orna-

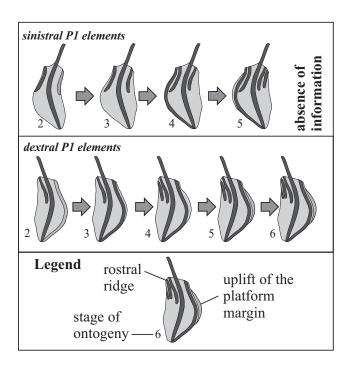


Fig. 6 - Peculiarities of transformation of the rostrum structure of the sinistral and dextral P1 elements of Siphonodella vladimirovi nom. nov. during ontogeny. Stages of Siphonodella ontogeny according to Zhuravlev & Plotitsyn 2017.

mentation direction is parallel or sub-parallel to the carina) to 30° or possibly more (diagonal ornamentation). The ornamentation at the posterior part of the platform can reach and merge with the carina (Fig. 5A, B), forming an extension of the carina similar to Siphonodella carinthiaca Schönlaub. The inner side of the platform is raised almost to the level of the axial ridge height. The rostrum on the inner side is always composed of short ridges. The outer side of the platform possesses the long ridge or adcarinal short and outer long ridges. Similarly to representatives of the subgroup 4 of the rostrum development (see Zhuravlev & Plotitsyn 2017), the first adcarinal rostral ridge in ontogeny appears on the outer side in the sinistral elements and on the inner side in the dextral ones (Fig. 6). The lower part of the P1 element is characterised by a narrow and small basal pit in the anterior half of the platform (or in the middle of the P1 element) and depressed keel.

**Remarks.** Siphonodella vladimirovi nom. nov. with longitudinal ornamentation on the inner side platform at the late stages of ontogeny is similar to Siphonodella sandbergi Klapper, in which nodes arranged in rows can be observed on the inner side (for example, Figs. 10, 11, pl. 4, Klapper 1966). Siphonodella vladimirovi nom. nov. is characterised by a less developed rostrum structure and specific longitudinal or/and diagonal "streaky" ornamentation of the inner side platform. The similarity of the structure of the rostrum morphologically brings together *Siphonodella vladimirovi* nom. nov. in the early stages of ontogeny and *S. obsoleta* Hass. However, *S. obsoleta* Hass. has a nodular ornamentation on the inner side of the platform.

## Siphonodella nandongensis Li, 2014 Fig. 5G, H

- 2014 Siphonodella nandongensis sp. nov. Li et al., p. 31-32, pl. 1, Figs. 19-23 (fig. 20 is photo of holotype);
- 2015 *Siphonodella quadruplicata* (Branson & Mehl) Kalvoda et al., Fig. 5, 12;
- 2017 Siphonodella nandongensis Li Zhuravlev & Plotitsyn, p. 462, pl. 3, Fig. 6.

**Diagnosis:** Advanced *Siphonodella* with the narrow, lanceolate asymmetrical platform ornamented transverse ridges on the outer side and diagonal or/and longitudinal "streaky" ribs of the inner side platform. The rostrum is characterised by up to 5-6 short rostral ridges. The thin keel in the anterior part of the platform becomes depressed in the posterior part.

Material: Two specimens from the Malaya Usa River section (Polar Urals) and six published images of specimens from the Baping Formation in Nandong (Guangxi Autonomous Region) and Anaklety section (Moravian Karst).

**Range and occurrence:** Tournaisian, *S. quadruplicata* and *S. crenulata* zones of South China, North Russia, and Central Europe.

**Remarks.** Morphologically (with the exception of diagonal or/and longitudinal ornamentation), the upper side of the platform *Siphonodella nandongensis* Li is similar to *S. quadruplicata* (Branson & Mehl). It was previously noted that *Siphonodella nandongensisis* Li also demonstrates a rostrum development in ontogeny similar to that of *S. quadruplicata* (Branson & Mehl) (Zhuravlev et Plotitsyn 2017). *Siphonodella nandongensis* Li at early stages of ontogeny demonstrates some similarity with *S. cooperi* Hass. Ornamentation of the inner side of the platform of *Siphonodella nandongensis* Li is a distinctive feature.

### Siphonodella sp. A Fig. 5F

**Diagnosis:** Advanced species of *Siphonodella* with the P1 element that has a spoon-like, thick, asymmetrical platform which is ornamented by longitudinal ribs on the inner side of the platform. The outer side of the platform is characterised by wide, coarse, fanlike transverse ridges which formed a platform margin. The rostrum consists of up to three (?) short rostral ridges. The morphology of the lower side of the platform is unclear.

Material: One specimen from the Malaya Usa River section (Polar Urals, Russia).

Range and occurrence: Tournaisian, *quadruplicata* Zone of the Polar Urals.

**Remarks.** Morphologically (with the exception of longitudinal ornamentation), the upper side of the platform *Siphonodella* sp. A is similar to that of *S. carinata* Zhuravlev. Some morphological similarities can be found with *Siphonodella puchkovi* Zhuravlev and some late forms of *S. quasinuda* Gagiev, Kononova & Pazuhin. However, unlike *Siphonodella* sp. A, *S. puchkovi* Zhuravlev and late *S. quasinuda* Gagiev, Kononova & Pazuhin bears up to two rostral ridges at the late stages of ontogeny. Also, *Siphonodella* sp. A differs from *S. puchkovi* Zhuravlev and *S. quasinuda* Gagiev, Kononova & Pazuhin by having wide, coarse, fan-like transverse ridges on the outer side of the platform.

#### Siphonodella sp. B

1979 Siphonodella sp. A - Lipnjagov, pl. 2, Fig. 2.

**Diagnosis:** Advanced species of *Siphonodella* with the P1 element possessing a thick, asymmetrical pear-shaped platform with a simple (up to two rostral ridges) rostrum. The outer side of the platform is characterised by a long rostral ridge which merges with the lateral platform margin and has rough tuberous or wavy ornamentation. The rostral ridge on the inner side is short. The inner side is ornamented by diagonal ribs. The morphology of the lower side of the platform is unclear.

Material: One published image of a specimen from the Styla section (or Mokraya Volnovakha River section) (Donetz Basin, Donbas region).

Range and occurrence: Tournaisian of the Donetz Basin.

**Remarks.** Morphologically the upper side of the platform *Siphonodella* sp. B is similar to that of *S. puchkovi* Zhuravlev. With a significant similarity of the structure of the rostrum, the inner side of the platform of *Siphonodella puchkovi* Zhuravlev doesn't bear features of ornamentation. A thick platform, which is characteristic of all advanced representatives of the East European group, distinguishes *Siphonodella* sp. B from other siphonodellids bearing a long ridge on the outer side of the platform (*Siphonodella obsoleta* Hass, *S.* sp. D, early *Siphonodella vladimirovi* nom. nov.).

#### Siphonodella sp. C

Fig. 5J

Diagnosis: Advanced species of Siphonodella with P1 ele-

ment that has a lancet-like, thin, slightly asymmetrical platform. The ornamentation of the outer side of the platform is smooth. The inner side is characterised by nodes on the central part and diagonal ribs on the posterior part of the platform. The rostrum consists of numerous (three or more) short rostral ridges. The outer margin of the platform is denticulate. The morphology of the lower side of the platform is unclear.

Material: One specimen from the Malaya Usa River section (Polar Urals).

**Range and occurrence:** Tournaisian, *S. quadruplicata* Zone of the Polar Urals.

**Remarks.** Morphologically the upper side of the platform *Siphonodella* sp. C is most similar to that of *S. kalvodai* Kaiser, Kumpan & Cigler. Except for the diagonal ornamentation of the platform, *Siphonodella* sp. C doesn't bear typical for *S. kalvodai* Kaiser, Kumpan & Cigler crenulated and undulated outer margin of the platform. The smooth outer side of the platform distinguishes *Siphonodella* sp. C from *S. quadruplicata* (Branson & Mehl) and *S. nandongensis* Li, which have transverse ridges.

#### Siphonodella sp. D

 2004 Siphonodella "diagonalica" Pazukhin - Bardasheva et al., pl. 1, Fig. 37;
 2019 Siphonodella isosticha (Cooper) - Danukalova et al., pl. IV, Fig. 4.

**Diagnosis:** Advanced siphonodellid species with P1 element having a lancet-like, thin, slightly asymmetrical platform with simple (up to two long and short rostral ridges) rostrum. The outer side of the platform is smooth and characterised by a long rostral ridge which is presented in the form of a raised platform margin. The inner side of the platform is ornamented by diagonal or/and longitudinal ribs. A small basal pit is located in the anterior half of the platform. The keel is depressed.

**Remarks.** Morphologically (with the exception of diagonal ornamentation), the upper side of the platform *Siphonodella* sp. D is similar to *S. obsoleta* Hass and *S. vladimirovi* nom. nov. *Siphonodella* sp. D differs from the *S. obsoleta* Hass and *S. vladimirovi* nom. nov. in the less developed structure of its rostrum. *Siphonodella* sp. D possesses up to two rostral ridges at the latest stages of ontogeny. Moreover, the inner side of the platform of *Siphonodella* obsoleta Hass is usually ornamented by nodes.

#### Siphonodella sp. E Fig. 5K

**Diagnosis:** Advanced species of *Siphonodella* with P1 element that has a lancet-like, asymmetrical platform with the widening of the outer part. The outer side of the platform is ornamented

the lower side of the platform is unclear. **Material:** One specimen from the Malaya Usa River section (Polar Urals).

ontogeny bears up to two short rostral ridges. The morphology of

Range and occurrence: Tournaisian, S. crenulata Zone of the Polar Urals.

**Remarks.** Morphologically *Siphonodella* sp. E is similar to the *S. wilberti* Bardasheva, Bardashev, Weddige & Ziegler - *S. crenulata* (Cooper) transitional forms, due to the presence of a slight widening of the outer part of the platform. The diagonal ornamentation of the inner side of the platform is a distinctive diagnostic feature.

## Siphonodella sp. F

1997 Siphonodella carinthiaca Schönlaub - Dzik, p. 90, Fig. 16, A; 2004 Siphonodella cf. sandbergi Klapper - Bardasheva et al., pl. 3, Fig. 13.

**Diagnosis:** Advanced *Siphonodella* with a weakly asymmetric lenticular platform. The ornamentation is characterised by longitudinal-diagonal ribs on the inner side of the platform, which merge with the carina and form transverse ribs on the outer side of the platform. Due to the presence of such ornamentation, the carina can only be traced in the anterior part of the platform. The rostrum is represented by two short rostral ridges converging to the carina. The morphology of the lower side of the platform is unclear.

Material: Two published images of specimens from the Shishkat (Tien Shan) and Dzikowiec (Sudetes) sections.

Range and occurrence: Tournaisian, *quadruplicata* Zone of Southwest Poland and Southern Tien Shan.

**Remarks.** *Siphonodella* sp. F is similar to the *S*. sp. H by type of ornamentation, but bears a less developed rostrum consisting of short rostral ridges (only). *Siphonodella* sp. F differs from *S*. *carin-thiaca* Schönlaub from the type locality (see Schönlaub, 1969) by the platform outlines (there is no or a weakly expressed rostral narrowing of the anterior part of the platform) and the ornamentation of the inner side of the platform (diagonal ribs instead of disordered tubercles).

## Siphonodella sp. G Fig. 51

**Diagnosis:** Advanced *Siphonodella* with an asymmetrical pear-shaped platform. The platform is ornamented by nodes and diagonal ribs on the inner side of the platform. The outer side of the platform is characterised by transverse ridges. The rostrum bears up to two rostral ridges: a long ridge on the outer and a short

ridge on the inner sides of the platform. The long rostral ridge is presented as an uplift of the platform margin. The morphology of the lower side of the platform is unclear.

Material: One specimen from the Malaya Usa River section (Polar Urals).

Range and occurrence: Tournaisian, *S. quadruplicata* Zone of the Polar Urals.

**Remarks.** Morphologically, *Siphonodella* sp. G is similar to the *S. gladia* Zhuravlev & Plotitsyn, from which, in addition to the diagonal ornamentation of the inner side of the platform, it differs in the specific pear-shaped form of the platform. Moreover, the rostral ridge on the outer side of the platform of *Siphonodella* sp. G is represented as an uplift of the platform margin.

## Siphonodella sp. H

2004 Siphonodella sandbergi Klapper - Bardasheva et al., pl. 4, Figs. 1-9, 14-15.

**Diagnosis:** Advanced species of *Siphonodella* with P1 element that has a thin, lenticular, slightly asymmetrical platform. The inner side of the platform is ornamented with "streaky" diagonal ribs that pass through the carina and continue on the outer side of the platform in the form of transverse ribs. The rostrum is characterised by up to six rostral ridges: long ridges on the outer side and short ridges on the inner side of the platform. The lower side of the platform is characterised by a thin keel and small basal pit, which is located in the middle of the P1 element.

Material: One published image of a specimen from the Shishkat section (Tien Shan).

Range and occurrence: Tournaisian, quadruplicata Zone of Southern Tien Shan.

**Remarks.** Regarding the structure of the rostrum, the outline of the platform, and the structure of the lower side of the platform, Siphonodella sp. H is similar to Siphonodella sandbergi Klapper. However, they are very different in terms of ornamentation. Type specimens of Siphonodella sandbergi Klapper are characterised by nodes on the inner side of the platform, which can be arranged in rows (Klapper 1966). The outer side of the platform of Siphonodella sandbergi Klapper is usually not ornamented. Specimens with similar ornamentation, but with a less developed rostrum (presumably two short ridges) are illustrated in the articles by Dzik (1997, Fig. 16A) and Bardasheva et. al. (2004, pl. 3, Fig. 13) as Siphonodella carinthiaca Schönlaub and S. cf. sandbergi Klapper and are described here as S. sp. F. Siphonodella sp. F has a less developed rostrum, which presumably consists of up to two short rostral ridges.

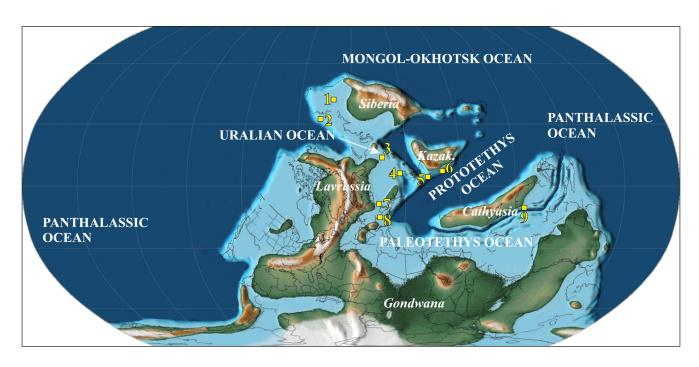


Fig. 7 - Paleogeographic distribution of the group of diagonally or/and longitudinally ornamented Siphonodella on the base of Early Carboniferous paleogeographic map (Scotese 2016). Legend: 1 - Omolon region (Siphonodella vladimirovi nom. nov.) (Shilo et al. 1984); 2 - New Siberian Islands (Siphonodella sp. D) (Danukalova et al. 2019); 3 - Polar Urals (Siphonodella nandongensis Li, S. vladimirovi nom. nov., S. sp. A, S. sp. C, S. sp. E, and S. sp. G) (Zhuravlev, Plotitsyn 2017; Plotitsyn et al. 2018a, and this article); 4 - Southern Urals (Siphonodella vladimirovi nom. nov., S. sp. D) (unpublished PhD thesis (1989) of V.N. Pazukhin); 5 - Southern Tien Shan (Siphonodella vladimirovi nom. nov., S. sp. D, S. sp. F, S. sp. H) (Bardasheva et. al. 2004); 6 - Southern Tien Shan (Siphonodella cf. vladimirovi nom. nov.) (Neyevin & Alexeiev 2021); 7 - Donbas region (Siphonodella sp. B) (Lipnjagov 1979); 8 - Moravia region (Siphonodella nandongensis Li) (Kalvoda et al. 2015); 9 - Guangxi region (Siphonodella anandongensis Li) (Li et al. 2014).

## DISCUSSION

The diagonal or/and longitudinal ornamentation of the inner side of the platform of P1 elements is not often observed. This type of ornamentation is known among some Famennian and Tournaisian Polygnathus, Tanaissognathus, Polylophodonta, and Rhodalepis. Moreover, conodonts with this type of ornamentation are found in deposits of a wide facies spectrum: from shallow-water shelf (for example, Polylophodonta pergyrata (Holmes), Polylophodonta talenti Drygant, Tanaissognathus businovensis Lipnjagov, some representatives of Polyganthus nodocostatus group (see Lipnjagov 1979; Shilo et al. 1984; Drygant 2010, etc.)) to deep-water shelf and bathyal zones (for example, Polyganthus znepolensis Spasov, Pol. extralobatus Schäfer, Pol. obliquicostatus Ziegler, some deviate Pol. siphonellus Druce (see Sandberg & Ziegler 1979; Çapkınoğlu 2000; Corradini 2003; Dzik 2006; Hartenfels 2011; Plotitsyn et al. 2014; Weiner & Kalvoda 2016, Neyevin & Alexeiev 2021, etc.)). Diagonal or/and longitudinal ornamentation in Famennian taxa is more often presented in the form of distinct ribs or it covers the entire platform

(both the outer and inner sides of the platform), unlike in most siphonodellids. Similarly to the Famennian species of Polygnathus, Tanaissognathus, Polylophodonta, and Rhodalepis, siphonodellids with diagonal or/and longitudinal ornamentation have a wide facies distribution from a shallow-water carbonate platform (Siphonodella sp. B, S. sp. D (see Lipnjagov 1979, Shilo et al. 1984)) to a deep-water shelf slope (S. vladimirovi nom. nov., S. nandongensis Li, S. sp. C, S. sp. E, S. sp. G (see Plotitsyn & Vevel 2018)). The possibility of reworking of conodont elements from other facies zones into deep-water shelf conditions is not excluded. Thus, a reliable differentiation of species or individual species groupings of diagonally or/and longitudinally ornamented Siphonodella along individual facies belts is not presented. The main reasons are the rare occurrence of representatives of this group and a small number of localities from which such taxa have been described.

Siphonodella with diagonal or/and longitudinal ornamentation are known from a geographically wide number of sections of the Southern and Polar Urals, Donbass, Omolon region, Southern China, Southern Tien Shan, and Central Europe, which, in paleogeographic terms, were widespread in the epicontinental seas of E-NE Laurussia, Western Siberia, Southern Kazakhstania and Southeastern Cathyasia (Fig. 7). This wide paleogeographical distribution allows the use of this group of siphonodellids in biostratigraphic reconstructions.

Siphonodella vladimirovi nom. nov. and S. nandongensis Li are found in a number of sections around the world and their stratigraphic distribution is relatively well known (Pazukhin 2008; Li et al. 2014; Kalvoda et al. 2015; Zhuravlev & Plotitsyn 2017; Plotitsyn & Vevel 2018). Data on the stratigraphic ranges of S. sp. A, S. sp. C, S. sp. E, and S. sp. G have previously been obtained from the Malaya Usa River section (Polar Urals). These findings are shown in Fig. 3 relative to the FODs of stratigraphically important taxa *Hindeodus cristulus* (Youngquist & Miller), Siphonodella quadruplicata (Branson & Mehl), and S. crenulata (Cooper). The stratigraphic distribution of Siphonodella sp. B, S. sp. D, S. sp. F, and S. sp. H requires additional analyses.

Siphonodella sp. B is found only in the Mokraya Volnovakha River section (Styla settlement) in the conodont association characterising the C<sub>1</sub><sup>t</sup>b<sub>1</sub> subzone of the Donetz Basin (Lipnjagov 1979). The lower boundary of the Tournaisian in the Mokraya Volnovakha River section has not been established (see Fig. 2, Lipnjagov 1979). Based on the conodont associations, the base of the Carboniferous should be established by the appearance of Patrognathus with nodose ornamentation, which was diagnosed by O.M. Lipnjagov as Patr. andersoni Klapper. According to the latest data (Plotitsyn & Zhuravlev 2020), the range of the Patrognathus andersoni Klapper is approximately comparable to the interval of zones from the upper part of the S. wilberti to the S. isosticha zones. However, the specimen pictured by O.M. Lipnjagov as Patrognathus andersoni Klapper (see Fig. 11, pl. 2, Lipnjagov 1979) is morphologically more similar to Patr. crassus Kononova & Migdisova. Patrognathus crassus Kononova & Migdisova is the ancestor of Patr. andersoni Klapper within the phyletic line Patr. ourayensis Sandberg & Ziegler, 1979 → Patr. donbassicus Lipnjagov (Kozitskaya et al. 1978)  $\rightarrow$  Patr. crassus Kononova & Migdisova  $\rightarrow$ Patr. variabilis Rhodes, Austin & Druce  $\rightarrow$  Patr. and ersoni Klapper (Barskov et al. 1984; Zhuravlev 2007; Plotitsyn & Zhuravlev 2020). O.M. Lipnjagov diagnosed Patrognathus crassus Kononova & Migdisova as Patr. andersoni Klapper in a 1979 publication because *Patr. crassus* Kononova & Migdisova was not described and published about until later in 1984 (Barskov et al. 1984). The joint finding of early representatives of the *Siphonodella* (*S. sulcata* (Huddle), *S. praesulcata* Sandberg, *S. semichatovae* Kononova & Lipnjagov), and *Patrognathus crassus* Kononova & Migdisova suggests that *S.* sp. B begins its distribution slightly above the base of the Tournaisian. At the same time, similar in rostrum structure *Siphonodella puchkovi* Zhuravlev ranges in the sections of the Cis-Urals approximately from the upper part of *S. sandbergi* or *S. crenulata* Zones (Zhuravlev 2019). A more accurate determination of the stratigraphic distribution of *Siphonodella* sp. B is currently impossible.

The stratigraphic distribution of *Siphonodel*la sp. D within the *isosticha* Zone (approximately comparable to the upper part of the Lower *crenu*lata Zone and possibly the *isosticha*-Upper *crenulata* Zone) is provided in the article by V.N. Pazukhin (2008), where *S*. sp. D is diagnosed as *S*. sp. 2. The first appearance of *Siphonodella* sp. D probably corresponds to the base of the Lower *crenulata* Zone, because this taxon is found within the Lower *crenu*lata conodont zone in the Shishkat section (Southern Tien Shan, Tajikistan) (Bardasheva et al. 2004).

Siphonodella sp. F is known from the upper part of the S. carinthiaca Zone at the Dzikoviec sections in Southwest Poland (Dzik 1997) and sandbergi Zone of the Shishkat section in Southern Tien Shan (Bardasheva et al. 2004). According to conodont associations of the upper part of Siphonodella carinthiaca Zone (see sample no. DZ-22, Table 1, Dzik 1997) this interval corresponds to the S. quadruplicata Zone. Sample no 9-0-16, in which Siphonodella sp. F is hosted in the Shishkat section, contains poor conodont assemblages, but the FOD of Siphonodella quadruplicata (Branson & Mehl) is noted as being stratigraphically below (see Table 2.3, Bardasheva et al. 2004). Thus, Siphonodella sp. F is known from the S. quadruplicata Zone.

Findings of *Siphonodella* sp. H (figured as *S. sandbergi* Klapper, Figs. 1-9, 14-15, pl. 4, in Bardasheva et al. 2004) are recorded either as starting from the level of the FODs of *S. quadruplicata* (Branson & Mehl) (see Table 2.3 in Bardasheva et al. 2004), or slightly below (see Tables 3, 4.1 in Bardasheva et al. 2004). In the Shishkat section, the FODs of *S. sandbergi* Klapper and *S. quadruplicata* (Branson & Mehl) are actually comparable (see TaFig. 8 - Stratigraphic ranges of the Tournaisian diagonally or/ and longitudinally ornamented Siphonodella (painted black) and their morphological (by the structure of the rostrum) analogs (painted gray). Abbreviations: S. quad. - Siphonodella quadruplicata; quadr. - quadruplicata; P. - Patrognathus; S. - Siphonodella.

		C	ono	don	t zor	ations			
System	Stage	Sandberg et al. 1978	Ji 1985	Zhuravlev et al. 2021	Zhuravlev et al. 2020	Barskov et al. 1984; Zhuravlev 2017; Plotitsyn & Zhuravlev 2020	Stratigraphic ranges		
Carboniferous (Mississippian)	Tournaisian	isosticha - Upper crenulata	punctatus			P. variabilis P. crassus (upper part)	Siphonodella sandbergi Siphonodella nandongensis Siphonodella sp. B Siphonodella kalvodai Siphonodella kalvodai B 		
		Lower crenulata Upper crenulata	sandbergi quadr.crenulata isosticha	S. crenulata			Siphono Siphono		
		rgi	quadr.	S.quad.			u		
		sandbergi	sandbergi	S.sandbergi S.quad			Siphonodella vladimirovi - della quadruplicata Siphonodella sp. A Siphonodella sp. C Siphonodella sp. C della obsoleta sp. G Siphonodella sp. G Siphonodella sp. G		
Ca		Upper duplicata	hassi	S. wilberti			Siphonodella vladin Siphonodella quadruplicata - Siphonodella sp. A - Siphonodella sp. C - Siphonodella sp. C - Siphonodella sp. G - Siphonodella sp. G - Siphonodella sp. G - Siphonodella sp. G -		

ble 5.2 in Bardasheva et al. 2004). Therefore, the *sandbergi* Zone identified by N.P. Bardasheva with coauthors can be correlated with the *S. quadruplicata* Zone.

The appearance of diagonal or/and longitudinal ornamentation atypical for advanced siphonodellids can be explained by several variants:

First, there may be a individual evolutionary branch, similar to the cosmopolitan group (thinly ornamented), the East European group (smooth or/and roughly ornamented), and the Chinese group (smooth). Individual evolutionary branch with diagonal or/and longitudinal ornamentation of the inner side of the platform of P1 elements, which is geographically distributed in Europe, Central, and East Asia. In paleogeographic terms, this corresponds to the northwestern and northeastern parts of the Paleotethys ocean (epicontinental seas of the eastern part of Lavrussia, southern part Kazakhstania, and southeast of Cathyasia) and northeastern part of the Panthalassic Ocean (Angayuchim sea) (Scotese 2016, 2017). However, this theory does not explain the presence of representatives within the group that have quite different platform morphologies. In particular, *Siphonodella* sp. A, B have similar platform morphologies as the smooth or/and roughly ornamented species of the East European group, and *S*. sp. C-H are closer to cosmopolitans in morphology.

Second, taxa represent intraspecific variability of already known species of *Siphonodella*, where variability is expressed by the change in the ornamentation of the inner side of the platform. However, this theory looks unreliable due to the fact that, in addition to the change in ornamentation in morphologically similar species, there are other differences between typical and deviant forms. In particular, these differences can be noted in the structure of the rostrum of *Siphonodella vladimirovi* nom. nov. and *S. sandbergi* Klapper or *S.* sp. D and *S. obsoleta* Hass; in the platform outlines of *S.* sp. G and *S. gladia* Zhuravlev & Plotitsyn or *S.* sp. F and *S. carinthiaca* Schönlaub; in the ornamentation of the outer side of the platform of *S.* sp. H and S. sandbergi Klapper. Moreover, the stratigraphic ranges of the most studied representatives of the group of diagonally or/and longitudinally ornamented siphonodellids Siphonodella nandongensis Li and S. vladimirovi nom. nov. (assumed as deviated forms) and their morphological analogs S. quadruplicata (Branson & Mehl) and S. sandbergi Klapper (assumed typical forms) do not coincide (Fig. 8). In addition, as mentioned earlier, the change of ornamentation is traditionally considered as one of the most important mechanisms in the process of speciation during the evolution of the Siphonodella genus. Thus, forms with ornamentation that differ from typical species are considered as individual species.

Third, and most plausibly, species with diagonal or/and longitudinal ornamentation derived from morphologically similar species as descendants of the cosmopolitan group and East European group. The same scenario has previously been considered for Siphonodella vladimirovi nom. nov. (Pazukhin 2008). It was assumed that Siphonodella vladimirovi nom. nov. is a descendant of S. carinthiaca Schönlaub, in which the structure of the rostrum has become more complex and the type of ornamentation has changed (see S. carinthiaca Schönlaub - S. sp. 1 lineage in the phylogeny scheme in Pazukhin, 2008). Subsequently, a decreasing of number of rostral ridges in ontogeny (down to two) and a reduction in ornamentation of the outer side of the platform led to the formation of Siphonodella sp. D from S. vladimirovi nom. nov. (see S. sp. 1 - S. sp. 2 line in the phylogeny scheme in Pazukhin, 2008). In general, morphological transformations occurring during the transition from Siphonodella vladimirovi nom. nov. to S. sp. D appear plausible, since a similar mechanism has occurred in other evolutionary lineages of the genus. Morphological changes by the time of the final stage of development of the genus, against the background of the general taxonomic and quantitative depletion of conodonts within the crenulata-isosticha zones interval, are characterised by a reduction in the ornamentation of the upper side of the platform. Evolutionary branches in the group of cosmopolitans demonstrating reduction of ornamentation in phyletic lines: Siphonodella crenulata (Cooper) - S. lanei Zhuravlev & Plotitsyn, S. cooperi Hass - S. isosticha (Cooper). In this regard, this theory looks more appropriate at the present time. In addition, species with diagonal or/and longitudinal

ornamentation were formed from morphologically similar taxa from the cosmopolitan group. Likely examples include *Siphonodella nandongensis* Li from *S. quadruplicata* (Branson & Mehl); *S. vladimirovi* nom. nov. from *S. sandbergi* Klapper or *S. obsoleta* Hass; *S.* sp. E from *S. wilberti* Bardasheva, Bardashev, Weddige & Ziegler or *S. crenulata* (Cooper); *S.* sp. G from *S. gladia* Zhuravlev & Plotitsyn; *S.* sp. H from *S. sandbergi* Klapper. In the East European group likely examples include *S.* sp. A from *S. carinata* Zhuravlev; *S.* sp. B from *S. puchkovi* Zhuravlev; and *S.* sp. C from *S. kalvodai* Kaiser, Kumpan & Cigler.

### **CONCLUSIONS**

Advanced representatives of Siphonodella with diagonal or/and longitudinal ornamentation on the upper side of the platform of P1 elements are currently known from the middle of the early Tournaisian (S. wilberti Zone), when the ribbed type of ornamentation changed to other types of ornamentation (= second morphological event in the advanced evolution of Siphonodella after Zhuravlev & Plotitsyn 2017). The last representatives of the group are known from the final stage of the existence of siphonodellids from the level with surviving Siphonodella isosticha. The forms with a diagonal or/ and longitudinal type of ornamentation are probably descendants of morphologically similar forms from the cosmopolitan and East European groups. The persistence of the appearance of diagonal or/ and longitudinal ornamentation as a feature during speciation in different groups may indicate that it is adaptive. Indeed, this feature is probably adaptive to a specific food source (diet) within certain environments. The complication of the morphology of P1 elements in the conodont apparatus is hypothetically reflects complication of food processing (Donoghue, Purnell, 1999). Additional, the study of diagonally or/and longitudinally ornamented siphonodellids will allow the future use of these features in detailed stratigraphy studies, up to the creation of alternative variants of the zonal scales of narrow facies belts.

Acknowledgments: A.V. Zhuravlev and Yu.A. Gatovsky are thanked for their comments and corrections of the manuscript. S.S. Shevchuk and A.S. Shuysky helped acquire the scanning electron microscopy (SEM) images. This work had been supported by project No 1021062311460-9-1.5.3.

#### References

- Afanasieva M.S. & Kononova L.I. (2009) Late Tournaisian radiolarians and conodonts from the Orenburg region, Russia. Carboniferous Type Sections in Russia and Potential Global Stratotypes: Proceedings of the International Field Meeting "The historical type sections, proposed and potential GSSP of the Carboniferous in Russia". Southern Urals Session. Ufa – Sibai, 13–18 August, 2009. Ufa: DesignPolygraphService Ltd: 183–187 [in Russian].
- Bardasheva N.P. (1997) Rannekamennougol'nye konodonty Central'nogo Tadzhikistana i ih stratigraficheskoe znachenie (Early Carboniferous conodonts of Central Tajikistan and their stratigraphic significance). Abstract of the PhD thesis. Dushanbe: Institute of Geology of the Academy of Sciences of the Republic of Tajikistan, 30 pp. [In Russian].
- Bardasheva N.P., Bardashev I.A., Weddige K. & Ziegler W. (2004) - Stratigraphy and conodonts of the Lower Carboniferous of the Shishkat section (Southern Tien Shan, Tajikistan). Senckenbergiana lethae, 84(1–2): 225–301.
- Barskov I.S., Kononova L.I. & Migdisova A.V. (1984) Konodonty nizhneturnejskih otlozhenij podmoskovnogo bassejna (Conodonts of the Lower Tournaisian deposits of the Moscow basin). Paleontologicheskaya harakteristika stratotipicheskih i opornyh razrezov karbona Moskovskoj sineklizy (Paleontological characteristics of stratotype and reference sections of the Carboniferous of the Moscow syneclise). Ed. V.V. Menner. Moskow: MGU publ.: 3–30 [in Russian].
- Becker R.T., Kaiser S.I. & Aretz M. (2016) Review of chrono-, litho- and biostratigraphy across the global Hangenberg Crisis and Devonian–Carboniferous Boundary. In: Becker R.T., Koenigshof P., Brett C.E. (Eds.) Devonian Climate, Sea Level and Evolutionary Events: 355–386. The Geological Society of London, London.
- Buggisch W., Joachimski M.M., Sevastopulo G. & Morrow J.R. (2008) - Mississippian  $\delta^{13}$ Ccarb and conodont apatite  $\delta^{18}$ O records - Their relation to the Late Palaeozoic Glaciation. *Palaeogeography, Palaeoclimatology, Palaeoecology,* 268: 273–292. DOI: 10.1016/j.palaeo.2008.03.043.
- Çapkınoğlu Ş. (2000) Late Devonian (Famennian) Conodonts from Denizliköyü, Gebze, Kocaeli, Northwestern Turkey. *Turkish Journal of Earth Sciences*, 9: 91–112.
- Corradini C. (2003) Late Devonian (Famennian) conodonts from the Corona Mizziu setions near Villasalto (Sardinia, Italy). *Palaeontographia Italica*, 89: 65–116.
- Corradini C., Spalletta C., Mossoni A., Matyja H. & Over J.D. (2017) - Conodonts across the Devonian/Carboniferous boundary: A review and implication for the redefinition of the boundary and a proposal for an updated conodont zonation. *Geological Magazine*, 154: 888-902. DOI: 10.1017/S001675681600039X.
- Danukalova M.K., Kuzmichev A.B., Ganelin V.G., Gatovsky Yu. A., Kossovaya O.L., Isakova T.N., Weyer D., Astashkin N.G. & Eriklintsev V.V. (2019) - The Key Section for the Upper Palaeozoic of the New Siberian Islands (Tas-Ary Peninsula, Kotel'ny Island). Stratigraphy and

*Geological Correlation*, 27(7): 729–782. DOI: 10.1134/ S0869593819070013.

- Donoghue P.C.J. & Purnell M.A. (1999) Mammal-like occlusion in conodonts. *Paleobiology*, 25(1): 58–74.
- Drygant D.M. (2010) Devonian conodonts from South-West margin of the East European platform (Volyn'-Podolian, Ukraine). Kyiv: Academperiodyka: 156 pp. [in Ukrainian].
- Dzik J. (1997) Emergence and succession of Carboniferous conodont and ammonoid communities in the Polish part of the Variscan sea. *Acta Palaeontologica Polonica*, 42 (1): 57–170.
- Dzik J. (2006) The Famennian "golden age" of conodonts and ammonoids in the Polish part of the Variscan Sea. *Palaeontologia Polonica*, 63: 1–360.
- Hartenfels S. (2011) The global Annulata Events and the Dasberg Crisis (Famennian, Upper Devonian) of Europe and North Africa – high resolution conodont stratigraphy, carbonate microfacies, palaeoecology, and palaeodiversity. Münstersche Forschungen zur Geologie und Paläontologie, 105: 17–383.
- Hogancamp N.J., Stolfus B.M., Cramer B.D. & Day J.E. (2019) - A revised conodont zonation of the Tournaisian (Kinderhookian to lower Osagean) and implication for stratigraphic correlation in North America. In: Cramer B.D., Clark R.J., Day J.E. (Eds.) - The Devonian-Carboniferous boundary in the type area of the Mississippian. *Iowa Geological Survey Guidebook*, 30: 11–17.
- ICZN (1999) International code of zoological nomenclature. International Trust for Zoological Nomenclature, London, 306 pp.
- Ji Q. (1985) Study on the phylogeny, taxonomy, zonation and biofacies of *Siphonodella* (Conodonta). *Bulletin of the Institute of Geology, Chinese Academy of Geological Sciences*, 11: 51–75.
- Ji Q. & Ziegler W. (1992) Introduction to some Late Devonian sequences in the Guilin area of Guangxi, South China. *Courier Forschung-Institut Senckenberg*, 154: 149–177.
- Kaiser S.I., Becker R.T., Spalletta C. & Steuber T. (2009) -High-resolution conodont stratigraphy, biofacies and extinctions around the Hangenberg Event in pelagic successions from Austria, Italy and France. *Paleontographica Americana*, 63: 97–139.
- Kaiser S.I., Kumpan T. & Cígler V. (2017) New unornamented siphonodellids (Conodonta) of the lower Tournaisian from the Rhenish Massif and Moravian Karst (Germany and Czech Republic). Neues Jahrbuch für Geologie und Paläontologie Abhandlungen, 286: 1–33. DOI: 10.1127/ njgpa/2017/0684
- Kalvoda J., Kumpan T. & Babek O. (2015) Upper Famennian and Lower Tournaisian sections of the Moravian Karst (Moravo-Silesian Zone, Czech Republic): a proposed key area for correlation of the conodont and foraminiferal zonations. *Geological journal*, 50: 15–38. DOI: 10.1002/gj.2523
- Klapper G. (1966) Upper Devonian and Lower Mississippian conodont zones in Montana, Wyoming, and South Dakota. *Lawrence: The University of Kansas, Paleontological*

Contributions, 3, 43 pp.

- Kolesnik L.S. (1993) Upper Devonian and Lower Carboniferous in headwater of Kara River (Western slope of Polar Urals). Bulletin of Moscow Society of Naturalists. Geological series, 68(1): 15–20 [in Russian].
- Korobkin V.V. & Buslov M.M. (2011) Tectonics and geodynamics of the Western Central Asian fold belt (Kazakhstan Paleozoides). *Russian Geology and Geophysics*, 12: 1600–1618 [in Russian].
- Li Z., Peng Z., Cheng L., Wang C. & Wang B. (2014) New Material of the early Carboniferous conodonts from the lower member of the Baping Formation in Nandong, Guangsi, China. *Acta Micropalaeontologica Sinica*, 31(3): 271–284 [in Chinese].
- Lipnjagov O.M. (1979) The conodonts of Ct1a and Ct1b of the Donetz Basin. *Service Geologique de Belgique*, *Professional Papers*, 162: 41–49.
- Mizens G.A., Kuleshov V.N., Stepanova T.I. & Kucheva N.A. (2015) - Evidence for global Famennian and Tournaisian geologic events in the section of an isolated carbonate platform in the Eastern Urals. *Russian geology and* geophysics, 56(11): 1945–1960 [in Russian].
- Neyevin A.V. & Alexeiev D.V. (2021) Conodont biostratigraphy of the Lower Carboniferous deep-water facies in the Kokshaal and Djangdjir Ranges, South Tianshan, Kyrgyzstan. *Stratigraphy and Geological Correlation*, 29(2): 169–191. DOI: 10.1134/S0869593821020052
- Paproth E., Feist R. & Flajs G. (1991) Decision on the Devonian-Carboniferous boundary stratotype. *Episodes*, 14: 331–336.
- Pazukhin V.N. (1989) Turnejskie konodonty Urala [Tournaisian conodonts of the Urals]. Abstract of the PhD thesis. M.: MGU, 17 pp. [in Russian].
- Pazukhin V.N. (2008) Filogeniya konodontov roda Siphonodella [Phylogeny of the Siphonodella]. Russian geology and geophysics, 49 (10-11): 41–44 [in Russian].
- Plotitsyn A.N. (2016) Correlation levels in Upper Famennian-Tournaisian deposits of the North of Urals and Chernyshev Swell. *Vestnik IG Komi SC UB RAS*, 7: 46–53. DOI: 10.19110/2221-1381-2016-7-46-53 [in Russian].
- Plotitsyn A.N., Ponomarenko E.S. & Vevel Ya.A. (2018a) -Tournaisian deep-water deposits of the Usa River basin (Polar Urals). *Neftegazonaya Geologiya. Teoriya I Praktika*, 13 (3), URL: http://www.ngtp.ru/rub/2/32\_2018.pdf DOI: https://doi.org/10.17353/2070-5379/32\_2018 [in Russian].
- Plotitsyn A.N., Sobolev D.B. & Gruzdev D.A. (2014) New data on Devonian and Carboniferous boundary deposits in the Subpolar Urals (R. Syvyu). *Vestnik IG Komi SC UB RAS*, 6: 13–20 [in Russian].
- Plotitsyn A.N. & Zhuravlev A.V. (2020) Refinement of Patrognathus conodont zonation (upper Famennian - Tournaisian). Bulletin of Moscow Society of Naturalists. Geological series, 95 (2): 51–59 [in Russian].
- Plotitsyn A.N., Zhuravlev A.V., Sobolev D.B., Vevel Ya. A. & Gruzdev D.A. (2018b) - The Devonian-Carboniferous boundary in the Western slope of the North Urals and the Cis-Urals. *Proceedings of Paleontological society*, I. S.V.

Rozhnov (Ed.): 90-107 [in Russian].

- Puchkov V.N. (2010) Geology of the Urals and Cis-Urals (actual problems of stratigraphy, tectonics, geodynamics and metallogeny). Ufa: DesignPoligraphService: 210 pp. [in Russian].
- Sandberg C.A. & Ziegler W. (1979) Taxonomy and biofacies of important conodonts of Late Devonian styriacus-Zone, United States and Germany. *Geologica et Palaeontologica*, 13: 173–212.
- Sandberg C.A., Ziegler W., Leuteritz K. & Brill S.M. (1978) -Phylogeny, speciation and zonation of *Siphonodella* (Conodonta, Upper Devonian and Lower Carboniferous). *Newsletters on Stratigraphy*, 7: 102–120.
- Schönlaub H.P. (1969) Conodonten aus dem Oberdevon und Unterkarbon des Kronhofgrabens (Karnische Alpen, Österreich). *Jb. Geol. Bundesanst*, 112: 321–354.
- Scotese C.R. (2016) PALEOMAP PaleoAtlas for GPlates and the PaleoDataPlotter program. *Geological Society of America. Abstracts with Programs*, 48 (5). DOI: 10.1130/ abs/2016NC-275387
- Scotese C.R. (2017) Plate tectonics during the last 1.5 billion years: An Atlas of Ancient Oceans and Continents. PA-LEOMAP Project Report 112171A.
- Shilo N.A., Bouckaert J., Afanasjeva G.A., Bless M.J.M., Conil R., Erlanger O.A., Gagiev M.H., Lazarev S.S., Onoprienko Yu.I., Poty E., Razina T.P., Simakov K.V., Smirnova L.V., Streel M. & Swennen R. (1984) - Sedimentological and paleontological atlas of the Late Famennian and Tournaisian deposits in the Omolon region (NE-USSR). *Annales de la Societe Geologique de Belgique*, 107: 137–247.
- Shishkin M.A., Astapov A.P., Kabatov N.V., Kazak A.P., Kolesnik L.S., Kotel'nikov V.G., Kudrin E.N., Lihotin V.G., Mityusheva V.S., Molchanova E.V., Popov M.Ya., Popov P.E., Puhonto S.K., Remizov D. N., Savenkova G.B., Fajbusovich Ya.E. & Cherkashin A.V. (2007) Gosudarstvennaya geologicheskaya karta Rossijskoj Federacii. Masshtab 1 : 1 000 000 (tret'e pokolenie). Seriya Ural'skaya. List Q41 Vorkuta. Ob''yasnitel'naya zapiska [State geological map of the Russian Federation. Scale 1: 1,000,000 (third generation). Ural series. Sheet Q41 Vorkuta. Explanatory letter]. Saint-Petersburg: VSEGEI, 541 pp. [in Russian].
- Sobolev D.B. (2005) Ostracodes and biostratigraphy of Tournaisian stage in the North of Ural. Ekaterinburg: Ural Division RAS, 113 pp. [in Russian].
- Sobolev D.B. (2011) Evolyuciya i bioraznoobrazie rannekamennougol'nyh ostrakod na sobytijnyh urovnyah [Evolution and biodiversity of Early Carboniferous ostracods at event levels]. Biogelogiya, evolyuciya organizmov i bioraznoobraziya v geologicheskoj istorii Timano-Severoural'skogo regiona, modelirovanie paleoekosistem, paleontologicheskie i stratigraficheskie geokorrelyacii [Biogeology, evolution of organisms and biodiversity in the geological history of the Timan-North Ural region, modeling of paleoecosystems, paleontological and stratigraphic geocorrelations]. V.S. Tsyganko, T.M. Beznosova, D.V. Ponomarev. (Eds.) -Syktyvkar: Geoprint, 102-108 [in Russian].

- Souquet L., Corradini C. & Girard C. (2020) Siphonodella leiosa (Conodonta), a new unornamented species from the Tournaisian (lower Carboniferous) of Puech de la Suque (Montagne Noire, France). Geobios, 61: 55-60. DOI: 10.1016/j.geobios.2020.06.004
- Weiner T. & Kalvoda J. (2016) Biostratigraphic and sedimentary record of the Annulata Events in the Moravian Karst (Famennian, Czech Republic). *Facies*, 62 (6). DOI: 10.1007/s10347-015-0456-2
- Yao L., Qie W., Luo G., Liu J., Algeo T.J., Bai X., Yang B. & Wang X. (2015) - The TICE event: Perturbation of carbon-nitrogen cycles during the mid-Tournaisian (Early Carboniferous) greenhouse-icehouse transition. *Chemical Geology*, 401: 1–14. DOI: https://doi.org/10.1016/j. chemgeo.2015.02.021.
- Zhuravlev A.V. (2003) Konodonty verkhnego devona nizhnego karbona severovostoka Evropeyskoy Rossii [Upper Devonian–Lower Carboniferous conodonts of the north-east of European part of Russia]. St. Petersburg: VSEGEI Publishing, 85 pp. [in Russian].
- Zhuravlev A.V. (2007) Biogeography of the Early Carboniferous conodont genus *Patrognathus*. Wong Th.E. (Ed.)
  Proceedings of the XVth International Congress on Carboniferous and Permian Stratigraphy. Utrecht, the Netherlands, 10–16 August 2003: 325–329.
- Zhuravlev A.V. (2012) Sedimentation model of the transition zone from the Elets to Lemva formation belts of the Cis-Polar Urals in the Devonian-Carboniferous boundsry interval. *Neftegazoraya Geologiya. Teoriya I Prak*-

*tika*, 7 (4). URL: http://www.ngtp.ru/rub/2/59\_2012. pdf [in Russian].

- Zhuravlev A.V. (2017a) A new species of the conodont genus Siphonodella Branson & Mehl (late Tournaisian). Estonian Journal of Earth Sciences, 66 (4): 188–192. DOI: https://doi.org/10.3176/earth.2017.15
- Zhuravlev A.V. (2017b) Shallow-water siphonodellids and definition of the Devonian-Carboniferous boundary. *Newsletter on Carboniferous Stratigraphy*, 33: 21–26.
- Zhuravlev A.V. (2019) A new species of shallow-water Siphonodella (Conodonta) from the Tournaisian (Lower Carboniferous) of Pechora-Kozhva uplift, Timan-Pechora basin. Vestnik IG Komi SC UB RAS, 4: 25–28. DOI: 10.19110/2221-1381-2019-4-25-28
- Zhuravlev A.V. & Plotitsyn A.N. (2017) The symmetry of the rostrum as a key to taxonomy of advanced *Siphonodella* (Conodonta, Early Carboniferous). *Stratigraphy*, 14: 457–474. DOI: 10.29041/strat.14.1-4.457-474
- Zhuravlev A.V., Plotitsyn A.N., Gruzdev D.A. & Smoleva I.V. (2020) - Carbon isotope stratigraphy of the Tournaisian (Lower Mississippian) successions of NE Europe. Stratigraphy & timescales. Volume 5. Carbon isotope stratigraphy / M. Montenari (Ed.), 467–528 pp. DOI: https:// doi.org/10.1016/bs.sats.2020.08.007
- Zhuravlev A.V., Plotitsyn A.N., Cigler V. & Kumpan T. (2021) - Taxonomic notes on some advanced Tournaisian (Mississippian) siphonodellids (Conodonta). *Geobios*, 64. DOI: http://dx.doi.org/10.1016/j.geobios.2020.12.001