Revista Facultad Nacional de Agronomía

Effect of pruning, fertilization and pesticide injection on crown dieback in urban trees in Colombia: Analysis of factors involved



Efecto de la poda, fertilización e inyección de pesticidas sobre la muerte descendente en árboles urbanos en Colombia: Análisis de los factores involucrados

doi: 10.15446/rfnam.v72n2.73888

Diana Lucia Giraldo-Charria^{1**}, Flavio Moreno^{1*} and Juan Carlos Salazar-Uribe²

ABSTRACT

Keywords:

Fungicides Insecticides Progressive deterioration Statistic modeling Tree health Urban forest

This research evaluated the effect of pruning, fertilization and pesticide injection on crown dieback in urban trees in Colombia and analyzed the factors involved. Systemic insecticides and/or fungicides were applied through injections in the trunk of 15 tree species affected by the progressive deterioration of the crown in the urban forests of the Metropolitan Area of the Aburrá Valley. The presence of progressive deterioration was evaluated qualitatively on a scale from zero to three in an average sample of 12 individuals for each species. Two treatments were used: i) application of insecticide + fungicide, and ii) application of insecticide, both treatments were applied three times, plus a general treatment of pruning and fertilization. Also, two controls were evaluated: healthy trees and diseased trees without treatment. The probability of individual progressive deterioration (PD) during the study period according to the species, treatment applied, and the initial state of affectation was estimated using a generalized linear mixed model. The analysis of factors involved also included planting site, traffic flow of the site, the wood density of the species, and time. The results suggest that the deterioration is a dynamic phenomenon associated with environmental stresses caused mainly by the climatic variability. From the evaluated variables, the species seems to be the most determinant factor for the affectation, since intrinsic variables of the species, like wood density, can favor its appearance. On the contrary, the treatments evaluated did not affect the recovery of the species. The action of insects and pathogens seems to be opportunistic once trees are affected.

RESUMEN

Palabras clave:

Fungicidas Insecticidas Deterioro progresivo Modelado estadístico Sanidad del árbol Bosques urbanos Esta investigación evaluó el efecto de la poda, fertilización e inyección de pesticidas sobre la muerte descendente en la copa de árboles urbanos de Colombia y analizó los factores involucrados. Se aplicaron insecticidas y/o fungicidas sistémicos a través de invecciones en el fuste sobre 15 especies arbóreas que han venido siendo afectadas por el deterioro progresivo de la copa en los árboles urbanos del Área Metropolitana del Valle de Aburra. Se evaluó de manera cualitativa la presencia de deterioro progresivo en una escala de 0 a 3, en una muestra de 12 individuos en promedio por cada especie. Se emplearon dos tratamientos: i) insecticida + fungicida; y ii) insecticida, aplicados en tres ocasiones, más un tratamiento general de poda y fertilización. También se evaluaron dos controles: árboles sanos y enfermos sin tratamiento. Mediante el uso de un modelo mixto lineal generalizado se determinó la probabilidad de presentar deterioro progresivo (DP) por individuo durante el periodo de estudio en función de la especie, el tratamiento aplicado y el estado inicial de afectación. El análisis de los factores involucrados también incluyó el sitio de plantación, el flujo de tráfico del sitio, la densidad de la madera, y el tiempo. Los resultados sugieren que el deterioro es un fenómeno dinámico asociado a tensores ambientales causados principalmente por la variabilidad climática. De las variables evaluadas, la especie parece ser el factor más determinante para la afectación, ya que variables intrínsecas de la especie, como la densidad de la madera, pueden favorecer su aparición. Por el contrario, los tratamientos evaluados no tuvieron ningún efecto sobre la recuperación de las especies. La acción de los insectos y patógenos parece ser oportunista una vez los árboles están afectados.





¹ Facultad de Ciencias Agrarias. Universidad Nacional de Colombia. AA 1779, Medellín, Colombia.

² Facultad de Ciencias. Universidad Nacional de Colombia. AA 3840, Medellín, Colombia.

^{*} Corresponding author: <fhmoreno@unal.edu.co>

^{**} Corresponding author: <dlgiraldoc@gmail.com>

n the urban environment; soils, microclimate, and other environmental conditions are often hostile to trees. Many urban microhabitats are not favorable for their growth and development, which frequently produces damage to the crown, branches, bark, and roots. Factors such as soil impermeability, hardness, and chemical composition, low nutrient and water inputs, the effect of contamination (high emissions of SO₂, NO_x, PM 2.5, PM 10, acid rain, among others), and thermal stress induced by urban heat islands cause physiological imbalance, by increasing the susceptibility to the attack of pests and diseases, and finally the tree's death (Jochner and Menzel, 2015).

Because of the restrictions imposed by the urban environment, many species do not survive or grow well in cities; features such as reduced planting space, high tree costs, low availability of planting material in local nurseries, and current societal needs –e.g., trees without allergenic pollen– reduce the number of potential species to be used in future plantations. The stress of trees in the urban environment affects their populations in two ways: firstly, the increase in mortality, which raises the need for subsequent removals and replacements; and secondly, and perhaps more important, the removal and replacement of trees tend to generate an oversimplification of the urban ecosystem (Conway and Vander Vecht, 2015).

From the management perspective, the main negative effect of the dominance of one or a few species in urban forests is the increased probability of death due to outbreaks and attacks of pathogens and insects, which may result in the devastation of whole areas in one single event (Tomlinson *et al.*, 2015). Therefore, species diversity has been considered a good alternative to increase the resilience of the urban forests against the attacks of insects and diseases. However, a high diversity of species brings difficulties of management since it supposes a greater range of requirements and potential phytosanitary problems (e.g., pruning time, nutritional demands, pests, and diseases).

The health of urban trees is essential for them to provide the desired ecological and economic benefits, which is one of the most significant challenges for managers of the urban forest. It has been found that the application of systemic insecticides and fungicides on trees affected by phytosanitary problems of subtropical species (elm, ash, among others) generates benefits in the short and medium term (Dal Maso *et al.*, 2014; Mercader *et al.*, 2015). Likewise, preventive actions such as sanitary pruning and fertilization are important for the management of trees since they reduce the stress generated by the urban environment (Fini *et al.*, 2015).

Among the most common active components in insecticides used for phytosanitary management of urban trees are imidacloprid, bifenthrin, and thiacloprid, as they act selectively on the central nervous system of insects and present a low risk for non-target organisms such as mammals (Poland *et al.*, 2006; Jeschke and Nauen, 2008). Although these substances have been applied in different parts of the tree, the application in the stem through injections has become one of the most used methods because it generates the minimum risk of exposure and release of their active components to the environment. The insecticide applied in the injection is transported to the insect feed site through the xylem sap (Mota-Sanchez *et al.*, 2009).

Few studies have focused on tree management and health in Latin American cities (Escobedo et al., 2006 in Chile; Tavares et al., 2013 in Brazil; Restrepo et al., 2015 in Colombia). These studies have evidenced a deteriorating trend in the urban forests of Latin America associated with the growing population and the expansion activities derived (i.e., Industrial agglomerations, slum growth, increased automobile fleet), as well as pests and diseases that attack plant species when they are under persistent stress situations such as those prevailing in the urban environment. However, few studies have focused on the phytosanitary diagnosis and management strategies of urban trees in Latin America (Sepúlveda Cano et al., 2009; Rodrigues et al., 2014; Zaragoza et al., 2014), so the knowledge about optimal protection and remediation measures for urban forests in the cities of this part of the planet is limited.

The urban trees in the Metropolitan Area of the Aburrá Valley (Colombia) have been presenting phytosanitary problems and symptoms of deterioration and dieback for at least the last decade. The affected individuals have shown the presence of several species of insects and fungi, which could be responsible; however, no systematic

search for the causal agents of this phenomenon has been done yet. As the first step in this search, a field experiment was performed to evaluate the effect of applying systemic insecticides and fungicides on the health of the crown of 15 tree species. The hypothesis is that the deterioration of tree crowns is generated by the action of insects and fungi, which is favored by the stress of trees in the urban environment. The specific objectives of the study are 1) to determine the effectiveness of treatments to reverse the symptoms associated with the deterioration of the aerial part of the treated individuals; 2) to identify some factors that could affect the temporal behavior of the individuals evaluated (during the experimental period, 2013 - 2015). It is expected that the results obtained will contribute to improving the knowledge of the management and health of trees in tropical cities.

MATERIALS AND METHODS Study area

This study was carried out in the urban area of four municipalities (Itagüí, Medellín, Sabaneta, and Envigado), belonging to the Metropolitan Area of the Aburrá Valley, the urban center with the second largest concentration of population in Colombia, with an urban area of 345.6 km².

The altitude varies between 1400 and 1600 m.a.s.l., with an average annual temperature between 22 and 25 °C, and an average rainfall of 2500 mm year⁻¹ (AMVA and CONCOL, 2007). According to data collected from the weather station Olaya Herrera Airport during the experimental period (2013-2015), the rainfall is bimodal, with two humid periods in April-May and October-November, when the lowest average monthly temperatures occurred; and two dry periods (in June-July and December-January), with the highest temperatures (Figure 1).

Definition of the study variable and species selection

The variable of interest in this study was called progressive deterioration (PD), a phenomenon associated with symptoms of sudden death, wilting, branch rot, and downward drying in trees of the urban areas of the Aburrá Valley (Restrepo *et al.*, 2015). Symptoms start with the drying of upper branches, continuing with the intermediate branches, and ending with general deterioration and the death of the tree. The evaluation methodology consisted of recording the absence or presence of PD in three levels of severity: low (less than 20% of the crown affected), medium (affectation between 20 and 60% of the crown), and high (more than 60% of the crown affected).

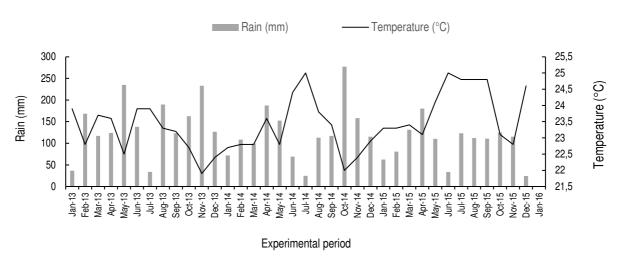


Figure 1. Monthly precipitation (mm) and average temperature (°C) at Olaya Herrera Station 2013 - 2015. (IDEAM, 2015).

It has been found that some species are more susceptible to exhibit the PD symptoms (Restrepo *et al.*, 2015; UNAL and AMVA, 2015); for this study 15 of them were selected, which also were abundant and widely distributed in the area (Table 1). It was evaluated

the effect of a combined treatment, consisting of the application of systemic insecticides and fungicides plus a general treatment of sanitary pruning and fertilization as phytosanitary protection measures to reverse the PD affectation.

Table 1. List of species studied, value of incidence of progressive deterioration (PD) in years 2012 and 2014 (Restrepo et al., 2015; UNAL and AMVA, 2015, respectively), and wood density.

Crossics	Incidence PD 2012	Incidence PD 2014	Wood density	
Species			kg m ⁻³	Class
Archontophoenix cunninghamiana (H.Wendl.) H.Wendl. & Drude	0.001	0.03	750	Medium
Bauhinia picta (Kunth) DC.	0.12	0.16	640	Medium
Caesalpinia pluviosa DC.	0.06	0.11	890	High
<i>Eriobotrya japonica</i> (Thunb.) Lindl.	0	0.02	880	High
Ficus benjamina L.	0.19	0.17	459	Low
Fraxinus chinensis Roxb.	0.01	0.18	560	Medium
Handroanthus chrysanthus (Jacq.) S.O.Grose	0.05	0.12	920	High
Jacaranda mimosifolia D.Don	0.03	0.12	470	Low
Lafoensia punicifolia DC.	0.12	0.14	690	Medium
Lagerstroemia speciosa (L.) Pers.	0.05	0.13	530	Medium
Pithecellobium dulce (Roxb.) Benth.	0.17	0.16	517	Medium
Roystonea regia (Kunth) O.F.Cook	0	0.02	556	Medium
Spathodea campanulata P.Beauv.	0.09	0.21	250	Low
Terminalia catappa L.	0.01	0.06	562	Medium
Syzygium malaccense (L.) Merr. & L.M.Perry	0.06	0.17	483	Low

The treatments evaluated were (Table 2):

- 1. Negative control: healthy trees, which did not receive any treatment.
- 2. Positive control: trees affected by PD that did not receive any treatment.
- 3. Treatment 1 (T1): trees affected by PD and free of soil pathogens. This group received the application of systemic insecticide and beneficial fungi. The treatment consisted in the application in the base of the tree (in four equidistant points) of an intracambium injection of 20 cm³ of systemic insecticide (Bifenthrin (50 g L¹)) + Imidacloprid (250 g L¹)) and the application to the soil of 20 g of a mixture of antagonistic fungi (*Trichoderma harzianum*, *T. koningii*, and *T. viridae*) dissolved in 10 L of water, as a preventive measure to inhibit the growth and development of soil phytopathogenic fungi.
- 4. Treatment 2 (T2): trees affected with PD and by soil pathogenic fungi. This group received the application of systemic insecticide and fungicide. The treatment consisted of the application in the base of the tree (on four equidistant points) of an intracambium injection

of 20 cm³ of systemic insecticide (Bifenthrin (50 g L-¹) + Imidacloprid (250 g L-¹)) plus 20 cm³ of a systemic fungicide (Carbendazim 500 g L-¹) dissolved in water to a concentration of 0.6 cm³ L-¹.

To enhance the effect of treatments, individuals from T1 and T2 received three sanitary pruning of affected branches (with 50% or more of their length without leaves and with evidence of decay) and three soil fertilization (circular at 50 cm from the tree base) with a mixture of 400 g of triple 15 (N: 15%, P: 15%, K: 15%) + 100 g of a fertilizer with major and minor nutrients (N: 8%, P: 5%, Ca: 18%, Mg: 6%, S: 1.6%, B: 1%, Cu: 0.75%, Mo: 0.005%, and Zn: 2.5%).

A total of 188 adult individuals from 15 species were sampled, which were evaluated five times including the baseline measurement. Treatments along with pruning and fertilization were applied three times, in the baseline (July - August 2013), in the second (October - November 2013) and fifth measurement (March - April 2015).

Table 2. Number of individuals evaluated per species for each treatment and control.

Omenica	Number of individuals evaluated					
Species	T1	T2	Positive control	Negative control		
A. cunninghamiana	4	4	3	3		
B. picta	3	3	3	3		
C. pluviosa	3	3	3	3		
E. japonica	3	3	2	4		
F. benjamina	3	3	3	3		
F. chinensis	3	3	3	3		
H. chrysanthus	3	3	3	3		
J. mimosifolia	3	3	3	3		
L. punicifolia	3	3	3	3		
L. speciosa	3	3	3	3		
P. dulce	3	3	3	3		
R. regia	4	3	4	3		
S. campanulata	3	3	3	3		
T. catappa	3	3	3	3		
S. malaccense	3	7	3	3		
Total general	47	50	45	46		

Statistical analysis

Contingency tables were built to evaluate the possible relationships between the categorical variables and the recovery of individuals between the baseline and the fifth measurement. The recovery was defined using a binary categorical variable, with 1 for recovery and 0 for no recovery of the individual; that is, if the individual went from any category of affectation (i.e., low, medium or high) to the absence of PD, this variable was equal to one.

Given that the nature of this study is longitudinal, and therefore the response has both a contribution of repeated measures per individual and a non-continuous response (binomial in this case), the construction of models to explain the presence of PD during the evaluation time was performed using generalized linear mixed models (GLMM) (Fitzmaurice *et al.*, 2011). The model was based on the explanatory approach outlined by Schwartz and Lellouch (2009), and its purpose was to define the effect of how the tree was treated during the experimental period considering the variations that might occur (i.e., incomplete application of the treatment). The so-called full cases methodology was used for handling of dropouts, given the low percentage of dead individuals and/or cut trees. The model was fitted using the PROC GLIMMIX of the SAS® V9.4 software.

The adjusted generalized mixed model was:

$$Y_{ij} \left| bi \sim B(\pi_{ij}), \log \left\{ \frac{pr(Y_{ij} = 1)}{pr(Y_{ii} = 0)} \right\} = \beta_0 + b_i + \beta_1 t_{ij} + \beta_2 sp_i + \beta_3 ISS_{i,j=1} + \beta_4 T1_{ij} + \beta_5 T2_{ij} + \beta_6 Fi_j$$

Where Y_{ij} was the response variable, presence of PD measured in the i-th subject at time j; i=1,2,..., N denotes the subjects and j=1,2,..., n_i denotes the observations for the i-th subject at time j (longitudinal observations). Y_{ij} is a binary response taking the value of 1 when a specific tree shows PD (any of the three categories

above mentioned), and 0 for no presence of PD. In both models, the link function to connect the linear predictor and the response was the logit. b_0 corresponds to a random intercept which was specified for each subject under study. By doing so, it is believed that the model can capture extra variability that a model based only on

fixed effects cannot capture. The vector of parameters β =(β_1 , β_2 ,..., β_6), includes the regression coefficients of the fixed effects of the model; β_0 is the population intercept of the model. Among the fixed effects, t_{ij} is the time of evaluation of the subject i at time j and was recorded as follows:

Baseline or first time: July-August 2013 Second time: October-November 2013

Third time: May-June 2014 Fourth time: March-April 2015 Fifth time: December 2015

sp_i corresponds to the i-th subject of the species (Table 1). ISS_{i,j=1} is the initial severity state of PD of the i-th subject at the baseline. T1_{ij} and T2_{ij} correspond to the dichotomous variables Treatment 1 and Treatment 2 that were applied to the i-th subject (which takes values according to the time j), and F_{ij} is a dichotomous variable taking the value of 1 if fertilization on the i-th subject was applied at time j. This differentiation was done because it was not possible to apply treatments as planned in some individuals.

The so-called Residual Pseudo-Likelihood (RSPL) technique was used to obtain the estimates of both fixed and random effects. This technique uses a subject-specific expansion through the Taylor series. The variance-covariance matrix of fixed effects was obtained using the empirical estimator (sandwich estimator) to obtain a robust analysis taking into account the lack of specification of the covariance structure. The

structure called *unstructured* was selected to calculate the variance-covariance matrix of the random effects. Paired comparisons between the levels of the variables that were significant in the models were performed. In all comparisons, *P*<0.05 was considered statistically significant.

The model building had several stages. At each stage the inclusion of variables was evaluated; among such variables are planting site (hard floor, tree-grate, and green zone), traffic flow of the site (high, medium and low), and dasometric variables of trees (diameter and height). However, none of these variables were significant and for that reason were not included in the model presented above.

Finally, the estimated probability of PD at the five evaluation times for each species was related to the wood density of the species (kg m⁻³). Also, with the individual probability of suffering PD, profile plots per species were built to evaluate the trend of PD over time.

RESULTS AND DISCUSSION

From the 188 individuals evaluated, 13 had incomplete responses because death and cut (eight and five, respectively) and therefore they were not analyzed. Significant differences between species in terms of its recovery between the baseline and the fifth measurement (*Chi-squared*=34.21, df=14, *P*<0.05) were found. In contrast, recovery showed no significant difference neither between planting sites (*Chi-squared*=5.4959, df=2, *P*>0.05) nor the traffic flow of the site (*Chi-squared*=2.1185, df=2, *P*>0.05) (Table 3).

Table 3. Contingency table for the variables planting site and vehicular traffic. (1) There was recovery; (0) there was no recovery (α =0.05). The Recovery columns show the number of individuals; the Comparison column shows the probability associated with the hypothesis test of equality of each comparison.

Variable		Recovery		Comparison	
		0	1		Р
	Green zone	37	61	Green zone - Tree-grate	0.3454
	Tree-grate	11	10	Green zone – Hard floor	0.1155
	Hard floor	9	4	Tree-grate - Hard floor	0.4774
Vehicular traffic N	High	24	35	High - Medium	0.4936
	Medium	24	23	High - Low	0.6374
	Low	9	17	Medium - Low	0.4936

The positive coefficients estimated in the model indicate that the respective level of the categorical variable increased the presence of PD, while a negative coefficient indicates a decrease in the probability of PD. In this way, it was found that the probability of PD decreased during the study period (*time*), being lower in the last measurement (Table 4), presenting a temporal pattern of decreasing, which it was found to be general.

Thus, differences in the presence of PD at the evaluation times (*time*) were higher, and statistically significant, as they were more spaced in time, being the baseline and the 2nd measurement the ones that showed a greater difference in comparison to the other measurements. The last two measurements did not show differences concerning the probability of having PD (between 0.18 and 0.12, t=1.69, df=692, *P*>0.05) (Figure 2).

Table 4. * Estimation of fixed effects of the explanatory model. Standard errors in parentheses.

Variable	Level	Estir	Estimated		Significanc
Intercept		2.0732	(1.2223)	0.0918	ns
	1 st	4.9218	(1.0695)	< 0.0001	
	2 nd	2.5575	(0.7098)	0.0003	
Evaluation time	3 rd	1.0146	(0.3385)	0.0028	***
	4 th	0.4925	(0.3003)	0.1015	
	5 th (RL)	0			
	A. cunninghamiana	-4.2471	(0.8688)	< 0.0001	
	B. picta	-0.5405	(0.8936)	0.5454	
	C. pluviosa	-3.8644	(0.9278)	< 0.0001	
	E. japonica	-2.2331	(1.0793)	0.0389	
	F. benjamina	0.9221	(0.8836)	0.2970	
	F. chinensis	-3.2746	(1.0129)	0.0013	
	H. chrysantha	-2.4524	(1.0909)	0.0249	
Species	J. mimosifolia	-0.5260	(1.2182)	0.6660	***
- 1	L. punicifolia	-0.8698	(0.9958)	0.3827	
	L. speciosa	-1.2664	(1.2412)	0.3079	
	P. dulce	-1.9532	(1.0161)	0.0550	
	R. regia	-2.4980	(0.9074)	0.0061	
	S. campanulata	1.9070	(1.5862)	0.2297	
	S. malaccense	-4.3343	(0.8889)	< 0.0001	
	T. catappa (RL)	0	,		
Treatment 1	0: No	0.3544	(0.3942)	0.3689	
	1: Yes (RL)	0			ns
Treatment 2	0: No	-0.2530	(0.4218)	0.5488	ns
	1: Yes (RL)	0			
Fertilization	0: No	-0.8140	(0.7967)	0.3073	ns
	1: Yes (RL)	0			
Initial state of severity	0	-8.3137	(1.6276)	<0.0001	***
	1	-0.0822	(0.6575)	0.9005	
	2	0.2844	(0.6668)	0.6698	
	3 (RL)	0			
-2ResLog-pseudolikelihood			593	360.00	
Chi-squared/DF			(0.86	

RL: reference level; ns: not significant; ***: significant

^{*}PROC GLIMMIX SAS® 9.4 selects as RL the last level of the categorical variable and it is on which the significance of the differences is established; P value indicates the value of the probability of equality between categories versus RL; the significance column of the variable (s) indicates whether or not the variable significantly explains the probability of an individual having PD (α =0.05).

On the other hand, the presence of PD, as a function of the initial state of severity (ISS), was not significantly different when the individuals were truly affected (i.e., when they had a low, medium or high affectation at baseline); however, these levels showed differences with respect to the unaffected trees, called "negative controls" (Figure 2).

The applied treatments (treatment 1, and treatment 2; plus pruning and fertilization) did not show any influence at the individual level since trees treated showed the same behavior as those untreated (positive control) (Table 4). Contrary to these results, intracambium injections have been effective as a remedial and sanitary measure in urban

trees of subtropical and temperate species such as *Ulmus* spp. (Poland *et al.*, 2006), *Fraxinus* spp. (Mota-Sanchez *et al.*, 2009), and *Tsuga* spp. (Doccola *et al.*, 2007). However, these results probably are not comparable with this study, since there are marked differences with the tropical climatic conditions and species composition (both of the pathogen and the host) of the present investigation; besides, most of these studies assessed individual plague-host relationships, which facilitates dose evaluation, mechanisms of application, and effectiveness. Similar studies in this part of the tropics have not been reported (in terms of species and application of intracambium injections) as a remedial measure against the progressive deterioration of standing trees.

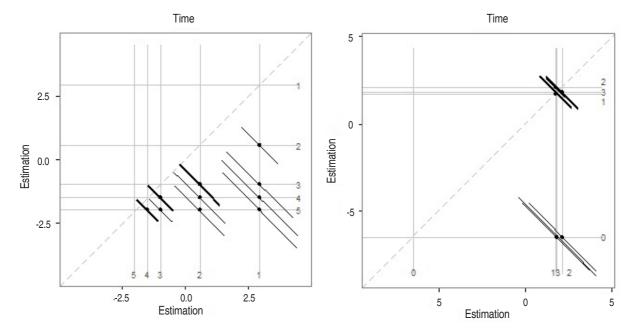


Figure 2. Least squares means (LSM) of the paired differences of evaluation times (left) and the initial state of severity (ISS, right) (α =0.05, Bonferroni adjustment). Dark lines: non-significant, clear lines: significant. The reference line (dotted line of 45°) shows a value of 0 for the confidence interval; as a consequence, comparisons whose confidence intervals cover zero through the reference line of 45° are not significant; on the other side, if the difference in the LSM is significant, the solid line for the confidence interval is completely above or below the dotted line of equality (High, 2015).

The applied treatments assumed that the deterioration of tree crowns is caused by insects and fungi, which in turn is favored by the stress of trees in the urban environment. However, these results did not support this hypothesis. An alternative explanation emerges from a close look at the climate data during this study. In the period of selection of the individuals studied (July - August 2013), the climate was dry and hot, the highest temperatures recorded for that year (Figure 1). Before this period, there was a wet

season whose maximum rainfall occurred in May, with a drastic decrease of rainfall by almost 50% in June and an even more drastic decrease in July (34 mm precipitation in that month), which is atypical for the mild weather conditions of the region. This decrease in the availability of water probably produced stress in the individuals evaluated and consequently, the appearance of symptoms of crown deterioration. However, tree recovery occurred as precipitation increased and temperature declined in

subsequent months, suggesting a positive effect of increased water availability; which confirms the temporal pattern of PD. Therefore, although the attack of insects and fungi occurred, they appeared opportunistically, probably because of previous environmental stress; therefore, trees recovered as the stress diminished or disappeared.

Garrett *et al.* (2006) propose that there are climatic conditions that favor the pathogen and disfavor the host, which increases the potential for damage to trees. As a consequence, the pathogen-host relationship that occurs in some species of the Aburrá Valley probably obeys a seasonal pattern favored by the bimodal behavior of the climate in this zone, which causes stress in the trees

during the times of greater radiation and temperature and lower precipitation, which benefits the proliferation of pathogens. Likewise, its harmful effect diminishes once the rains appear, when trees regain their vigor. This seasonal behavior of stressors would favor the existence of a physiological response called "acclimatization" (Niinemets, 2010), which would explain the recovery of most individuals, both treated and untreated.

At the species level, it was found that some of them were more susceptible than others. Species like *A. cunninghamiana*, *S. malaccense*, and *C. pluviosa* had a lower probability of occurrence of PD in contrast with *S. campanulata*, *F. benjamina*, and *T. catappa* (Table 4, Figure 3). Previous studies (Restrepo *et al.*, 2015; UNAL and AMVA, 2015)

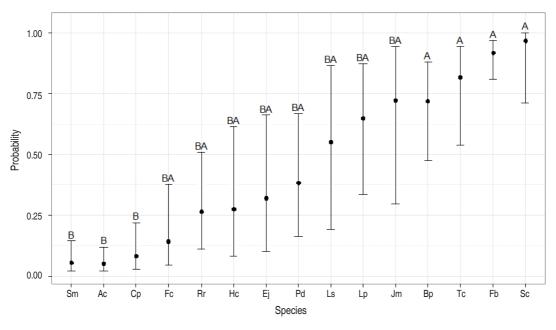


Figure 3. Confidence intervals of the probability of PD by species. Different letters indicate significant differences. Sm: *S. malaccense*, Ac: *A. cunninghamiana*, Cp: *C. pluviosa*, Fc: *F. chinensis*, Rr: *R. regia*, Hc: *H. chrysantha*, Ex: *E. japonica*, Pd: *P. dulce*, Ls: *L. speciosa*, Lp: *L. punicifolia*, Jm: *J. mimosifolia*, Bp: *B. picta*, Tc: *T. catappa*, Fb: *F. benjamina*, Sc: *S. campanulata*. Values with the same letter are not significantly different among them (Is-means PROC GLIMMIX SAS® 9.4).

for the same species in the study area reported a high correlation between the probability of PD occurrence and the incidence, confirming that the susceptibility to PD also depends on the species. Species such as *S. campanulata*, *F. benjamina*, and *T. catappa* have shown high susceptibility to the attack of sucking insects, borers, and defoliators in urban areas; which act as deleterious phytosanitary agents (Bito, 2007; Held and Boyd, 2008; Begoude *et al.*, 2010;

Arthurs *et al.*, 2011; Maruyama *et al.*, 2012; Tavares *et al.*, 2013; Tavares *et al.*, 2014; Herrera Isla *et al.*, 2015; Lima *et al.*, 2016) and explains in part the behavior shown by these species in this study.

The estimated probabilities of PD during the study period were different for the evaluated subjects (Figure 4). The individual profiles by species showed a general trend in which a group of individuals maintained the very low probability of PD throughout the study; these were the subjects selected as positive controls, and their initial assessment of severity equaled to 0 (Figure 4). It was also noticed that subjects of *A. cunninghamiana*, *C. pluviosa*, and *S. malaccense*, affected at baseline, rapidly decreased the probability of PD and remained in that situation during the rest of the study. This trend was not

observed in species such as *B. picta*, *F. benjamina*, *S. campanulate*, and *T. catappa*, whose probability of PD was high most of the time. Other species, such as *E. japonica*, *F. chinensis*, *H. chrysantha*, *J. mimosifolia*, *L. punicifolia*, *L. speciosa*, *P. dulce*, and *R. regia* did not show a clear trend in terms of the probability of suffering PD, and consequently, it was not possible to build a cluster with their profiles.

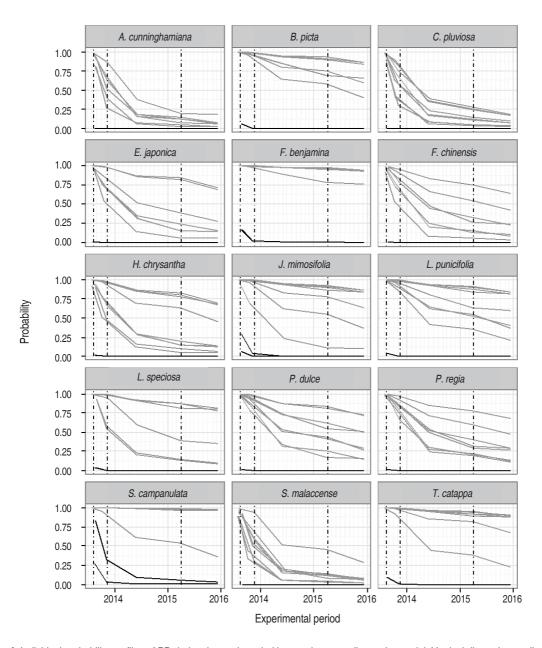


Figure 4. Individual probability profiles of PD during the study period by species according to the model. Vertical discontinuous lines show the times of treatment application. The color of the line indicates the initial state of affectation, gray: affected, black: healthy.

Tree crown health may be impaired by multiple causes, including water deficit, attack of insects, fungi, viruses, phytoplasmas, nutritional deficiencies (and the interaction among them); therefore, the diagnosis and treatment are complex, especially if one considers that different attacks may exhibit similar symptoms in different species. It has been reported that not only species do differ widely in their tolerance to different environmental factors (Philip and Azlin, 2005, Percival et al., 2006), but also that the relation individual-species has a great effect on the longevity and survival of trees. Thus, a species can present individuals with high capacity for recovery (or acclimatization), as well as individuals that do not achieve a satisfactory recovery of their carbon stores after suffering successive stresses, causing irreversible physiological alterations (i.e., damage to photosystem II that inhibits photosynthesis, limited

hydraulic conductivity, alteration in gas exchange, etc.), which may explain why some individuals did not show symptoms of recovery during the experimental period.

Finally, by species, it was observed that wood density showed a high correlation (nonlinear) with the probability of occurrence of PD (Spearman correlation coefficient=-0.70); in other words, such probability increased in species with low wood density. Likewise, the Kruskal-Wallis test showed that the classes of density were significantly different with respect to their probability of PD (P<0.05); thus, the pairwise comparisons of these classes showed that softwood species had significantly higher probability of having symptoms of PD (Figure 5) than those with medium and high density (P<0.05).

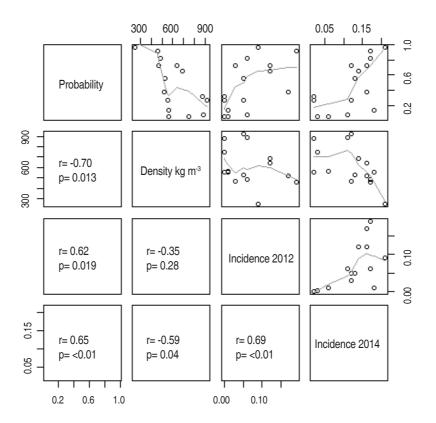


Figure 5. Matrix of non-linear correlation (Spearman) of the probability of PD (found in this study), wood density, the incidence in 2012 and incidence in 2014 per species.

It has been proposed that wood density is positively correlated with resistance to rot, since the high density may constitute a potential mechanism to reduce the risk of wounds (by falling branches) and the subsequent pathogen attack (Chave *et al.*, 2009). Larjavaara and Muller-Landau (2010) propose that high-density woods rot slowlier since there is less surface on which spores can land, and more solid structures between the bark

and pith, which increase resistance to penetration. In the same way Hacke *et al.* (2001), present that the size of the xylem vessels is related to wood density, as denser wood species generally have smaller vessels; this, in turn, leads to lower rates of water transport, but it represents greater resistance to xylem cavitation during droughts.

Individuals that remained unaffected throughout the study suggest high resistance to PD in most species analyzed. It is necessary to inquire about the physiological and genetic conditions that favor such phytosanitary status of this group of trees, which will help to improve the understanding of this phenomenon and its management. Also, the results suggest that effective treatments to maintain or improve urban tree health in subtropical areas are not necessarily applicable to the conditions of tropical cities.

CONCLUSION

The results obtained in the present study suggest that PD is a highly dynamic phenomenon in time that seems determined mainly by the climatic variability, which is facilitated by genetic characteristics of trees, such as wood density, and their physiological condition. The action of insects and pathogens seems to be opportunistic once trees are affected.

ACKNOWLEDGEMENTS

The data of this research were obtained with funding of the agreements 471 of 2012 and 346 of 2014 signed between the Universidad Nacional de Colombia, Sede Medellín and the Metropolitan Area of the Valley of Aburrá. Special thanks to the technical team of the project and to all the people who contributed to the development of this research. The writing of this manuscript was done with funding to the first author of the Young Investigators of Colciencias Program (call 645 of 2014).

REFERENCES

AMVA - Área Metropolitana del Valle de Aburrá and CONCOL - Consultoría Colombiana. 2007. Plan Maestro de Espacios Públicos Verdes Urbanos de la Región Metropolitana del Valle de Aburrá. Documento de trabajo No. 65. Medellín. 209 p.

Arthurs S, Chen J, Dogramaci M, Ali AD and Mannion C. 2011. Evaluation of *Montandoniola confusa* Streito and Matocq sp. nov. and *Orius insidiosus* Say (Heteroptera: Anthocoridae), for control of *Gynaikothrips uzeli* Zimmerman (Thysanoptera: Phlaeothripidae) on

Ficus benjamina. Biological Control 57(3): 202-207. doi: 10.1016/j. biocontrol.2011.03.001

Begoude BAD , Slippers B, Wingfield MJ and Roux J. 2010. Botryosphaeriaceae associated with *Terminalia catappa* in Cameroon, South Africa and Madagascar. Mycological Progress 9(1): 101–123. doi: 10.1007/s11557-009-0622-4

Bito D. 2007. An alien in an archipelago: *Spathodea campanulata* and the geographic variability of its moth (Lepidoptera) communities in the New Guinea and Bismarck Islands. Journal of Biogeography 34(5): 769–778. doi: 10.1111/j.1365-2699.2006.01652.x

Chave J, Coomes D, Jansen S, Lewis SL, Swenson NG and Zanne AE. 2009. Towards a worldwide wood economics spectrum. Ecology Letters 12: 351–366. doi: 10.1111/j.1461-0248.2009.01285.x

Conway TM and Vander VJ. 2015. Growing a diverse urban forest: Species selection decisions by practitioners planting and supplying trees. Landscape and Urban Planning 138: 1-10. doi: 10.1016/j.landurbplan.2015.01.007

Dal Maso E, Cocking J and Montecchio L. 2014. Efficacy tests on commercial fungicides against ash dieback in vitro and by trunk injection. Urban Forestry & Urban Greening 13(4): 697–703. doi: 10.1016/j.ufug.2014.07.005

Doccola JJ, Bristol EJ, Sifleet S, Lojko J and Wild PM. 2007. Efficacy and Duration of Trunk-Injected Imidacloprid in the Management of Hemlock Woolly Adelgid (*Adelges tsugae*). Arboriculture & Urban Forestry 33(1): 12–21.

Escobedo FJ, Nowak DJ, Wagner JE, De la Maza CL, Rodríguez M, Crane DE and Hernández J. 2006. The socioeconomics and management of Santiago de Chile's public urban forests. Urban Forestry & Urban Greening 4(3–4): 105-114. doi: 10.1016/j. ufug.2005.12.002

Fini A, Franfi P, Faoro M, Piatti R, Amoroso G and Ferrini F. 2015. Effects of different pruning methods on an urban tree species: a four-year-experiment scaling down from the whole tree to the chloroplasts. Urban Forestry & Urban Greening 14(3): 664–674. doi: 10.1016/j.ufug.2015.06.011

Fitzmaurice GM, Laird NM and Ware JH. 2011. Applied longitudinal analysis. Second edition. John Wiley & Sons , Hoboken. 701 p.

Garrett KA, Dendy SP, Frank EE, Rouse MN and Travers SE. 2006. Climate change effects on plant disease: genomes to ecosystems. Annual Review of Phytopathology 44: 489–509. doi: 10.1146/annurev.phyto.44.070505.143420

Hacke UG, Sperry JS, Pockman WT, Davis SD and McCulloh KA. 2001. Trends in wood density and structure are linked to prevention of xylem implosion by negative pressure. Oecologia 126(4): 457–461. doi: 10.1007/s004420100628

Held DW and Boyd DW Jr. 2008. Evaluation of sticky traps and insecticides to prevent gall induction by *Gynaikothrips uzeli* Zimmerman (Thysanoptera: Phlaeothripidae) on *Ficus benjamina*. Pest Management Science 64(2): 133–140. doi: 10.1002/ps.1483

Herrera Isla L, Grillo Ravelo H, Harrigton T, Díaz Medina A and Alvarez Puente R. 2015. *Ceratocystis fimbriata* Ellis & Halst. f. sp. *spathodense* (nueva especialización): agente causal de la marchitez en *Spathodea campanulata* Beauv. en Cuba. Revista de Protección Vegetal 30(1): 40-45.

High R. 2015. Plotting LSMEANS and Differences in Generalized Linear Models with GTL. In: 2015 Midwest SAS Users Group Conference Proceedings. Midwest SAS Users Group. Omaha. 9 p.

IDEAM - Instituto de Hidrología, Meteorología y Estudios Ambientales. 2015. Datos climáticos Estación Sinóptica Principal Aeropuerto Olaya Herrera – Medellín. In: Ideam http://dhime.ideam.gov.co/atencionciudadano/; accessed: January 2018

Jeschke P and Nauen R. 2008. Review: Neonicotinoids – from zero to hero in insecticide chemistry. Pest Management Science 64(11): 1084–1098. doi: 10.1002/ps.1631

Jochner S and Menzel A. 2015. Urban phenological studies – Past, present, future. Environmental Pollution 203: 250–261. doi: 10.1016/j.envpol.2015.01.003

Larjavaara M and Muller HC. 2010. Rethinking the value of high wood density. Functional Ecology 24(4): 701–705. doi: 10.1111/j.1365-2435.2010.01698.x

Lima EFB, Thomazini M, Santos RS, Lopes EN, Saito L and Zucchi RA. 2016. New findings of thrips (Thysanoptera: Thripidae) on plants in Brazil. Florida Entomologist 99(1): 146-149. doi: 10.1653/024.099.0133

Maruyama PK, Mendes C, Alves E and Cunha AF. 2012. Parasites in the neighborhood: Interactions of the mistletoe *Phoradendron affine* (Viscaceae) with its dispersers and hosts in urban areas of Brazil. Flora 207(10): 768-773. doi: 10.1016/j. flora.2012.08.004

Mercader RJ, McCulloughb DG, Storerc AJ, Bedfordd JM, Heyd R, Poland TM and Katovich S. 2015. Evaluation of the potential use of a systemic insecticide and girdled trees in area wide management of the emerald ash borer. Forest Ecology and Management 350: 70-80, doi: 10.1016/j.foreco.2015.04.020

Mota-Sanchez D, Cregg BM, McCullough DG, Poland TM and Hollingworth RM. 2009. Distribution of trunk-injected ¹⁴C-imidacloprid in ash trees and effects on emerald ash borer (Coleoptera: Buprestidae) adults. Crop Protection 28(8): 655-661. doi: 10.1016/j. cropro.2009.03.012

Niinemets Ü. 2010. Responses of forest trees to single and multiple environmental stresses from seedlings to mature plants: Past stress history, stress interactions, tolerance and acclimation. Forest Ecology and management 260(10): 1623-1639. doi: 10.1016/j. foreco.2010.07.054

Percival GC, Keary IP and AL-Habsi S. 2006. An assessment of the drought tolerance of *Fraxinus* genotypes for urban landscape plantings. Urban Forestry & Urban Greening 5(1): 17-27. doi: 10.1016/j.ufug.2006.03.002

Philip E and Azlin N. 2005. Measurement of soil compaction tolerance of *Lagerstroemia speciosa* (L.) Pers. using chlorophyll fluorescence. Urban Forestry & Urban Greening 3(3–4): 203-208. doi: 10.1016/j.ufug.2005.04.003

Poland TM, Haack RA, Petrice TR, Miller DL, Bauer LS and

Gao R. 2006. Field Evaluations of Systemic Insecticides for Control of *Anoplophora glabripennis* (Coleoptera: Cerambycidae) in China. Journal of Economic Entomology 99(2): 383-392. doi: 10.1603/0022-0493-99.2.383

Restrepo HI, Moreno F and Hoyos CH. 2015. Incidencia del deterioro progresivo del arbolado urbano en el Valle de Aburrá, Colombia. Colombia Forestal 18(2): 225-240. doi: 10.14483/ udistrital.jour.colomb.for.2015.2.a04

Rodrigues VLCC, Pauliquevis Junior C, da Silva RA, Wanderley DMV, Guirardo MM, Rodas LAC, Casanova C, Pachioni ML, Souza WA, Costa AJB, Baitelo D and Tonietti VLB. 2014. Colonization of palm trees by *Rhodnius neglectus* and household and invasion in an urban area, Araçatuba, São Paulo State, Brazil. Revista do Instituto de Medicina Tropical de São Paulo 56(3): 213-218. doi: 10.1590/S0036-46652014000300006

Schwartz D and Lellouch J. 2009. Explanatory and Pragmatic attitudes in therapeutical trials. Journal of Clinical Epidemiology 62(5): 499-505. doi: 10.1016/j.jclinepi.2009.01.012

Sepúlveda Cano P, Ocampo Corrales LF, Gaviria Rivera AM and Rubio Gómez JD. 2009. Trips (Thysanoptera) asociados a agallas de *Ficus benjamina* (Linnaeus, 1767) (Moraceae) en la región central de Colombia. Revista Facultad Nacional de Agronomía Medellín 62(2): 5081-5087.

Tavares W de S, Wilcken CF, Ramalho F de S, Leite GLD, Serrão JE and Zanuncio JC. 2013. Defoliation of *Terminalia catappa* by larvae of *Thagona tibialis* (Lepidoptera: Erebidae) in Viçosa, Brazil. Journal of Agricultural and Urban Entomology 30(1): 1-11. doi: 10.3954/13-01.1

Tavares W de S , Nunez E, Serrao JE, Soares M, Wilcken CF and Zanuncio JC. 2014. *Belvosia* sp. (Diptera: Tachinidae) parasiting *Halysidota* sp. (Lepidoptera: Arctiidae) caterpillars on *Ficus benjamina* (Moraceae) in Brazil. Florida Entomologist 97(1): 272-276. doi: 10.1896/054.097.0138

Tomlinson I, Potter C and Bayliss H. 2015. Managing tree pests and diseases in urban settings: The Case of Oak Processionary Moth in London, 2006-2012. Urban Forestry & Urban Greening 14(2): 286–292. doi: 10.1016/j.ufug.2015.02.009

UNAL - Universidad Nacional de Colombia and AMVA - Área Metropolitana del Valle de Aburrá. 2015. Aunar esfuerzos técnicos y económicos para el desarrollo y actualización de un plan de manejo del arbolado urbano en el Valle de Aburrá – fase III. Informe final Convenio Cl 346 de 2014, Medellín, Colombia. 230 p.

Zaragoza Hernández AY, Cetina Alcalá VM, López López MA, Chacalo Hilú A, de la Isla de Bauer ML and González Rosas H. 2014. Indicador condición de copa y su aplicación en tres parques del Distrito Federal. Revista mexicana de ciencias forestales 5(25): 34-51.