Applying the Health Belief Model on the Perception and attitude towards Diabetes Mellitus among public secondary school students in Southern Nigeria: A Cross-sectional Study.

Agofure Otovwe^{a,*}, Edema-Eyen Oritseje^b, Oghenerume HonourGod^c

^a Department of Public Health, Achievers University Owo, Ondo State, Nigeria.

^b Department of Public and Community Health, Novena University Ogume, Delta State Nigeria.

^c Department of Public and Community Health, Novena University Ogume, Delta State Nigeria.

Abstract

Background:

Diabetes Mellitus (DM) is a chronic disorder of carbohydrate metabolism which has become a 21stcentury pandemic. According to the International Diabetes Federation, the incidence and prevalence of diabetes in children and adolescents (10-19 years) in Africa are steadily rising. Students in postprimary schools constitute a large part of this population where poor perception and attitude towards DM prevention have been reported. The purpose of the study was to investigate the perception of DM using the Health Belief Model (HBM) among public secondary school students in Delta State, Nigeria.

Methods:

The study adopted a descriptive cross-sectional design. The study was conducted in November 2019 and February 2022 in Ogbe secondary school Effurun and Nana College Warri. A simple random sampling technique was utilized to select 700 students from both schools. The data was gathered using a three-part structured questionnaire A-C. Section A comprises demographic characteristics; B contains perception questions and C contains questions on attitude toward DM. The Chi-Square test was used to analyse the association between perception variables and attitude towards DM at a P<0.05 level of significance.

Results:

Respondents' average age was 14.99 ± 1.86 years and 423(60.4%) were females. The majority of participants 621(88.7%) have heard of DM and 88(14.2%) have relatives with DM. The majority of responders exhibited poor perceived susceptibility 499(80.4%), severity 406(65.4%), barriers 484(77.9%), and attitude 443(71.3%) towards DM management and prevention. However, 397(63.9%) exhibited good perceived benefits of DM prevention. Age ($\chi 2=12.91$, $\rho=0.002$), Sex ($\chi 2=28.45$, $\rho=0.000$) Perceived susceptibility ($\chi 2=173.83$, $\rho=0.000$), Perceived severity ($\chi 2=329.89$, $\rho=0.000$) and Perceived barriers ($\chi 2=298.51$, $\rho=0.000$) were significantly associated with attitude at P<0.05.

Conclusion:

The findings showed poor perception and attitude towards DM management and prevention among the study respondents. Therefore, DM prevention intervention targeting the HBM constructs should be implemented in secondary schools to improve the knowledge, perception, and attitude toward DM among in-school adolescents.

Keywords: Adolescent, Diabetes Mellitus, Health Belief Model, Perception, Schools, Students, Date Submitted: 2022-09-02 Date Accepted: 2022-09-13

1. Introduction

Diabetes Mellitus (DM) is defined as a severe, persistent condition that occurs when the body cannot produce enough insulin or cannot effectively use the insulin it does produce (International Diabetes Federation, 2021). Diabetes is a 21st-century pandemic currently affecting people of all continents in the world, irrespective of educational, economic, and social status. The recent IDF atlas estimated that 537 million adults aged 20-79 years have DM. This represents 10.5% of the world's population in this age group (International Diabetes Federation, 2021). The majority of the recent rise in DM is prevalent in lower and middle-income countries in Africa with many undiagnosed cases (International Diabetes Federation, 2021). In Nigeria, as well as several other African countries, adults over the age of 30, were most affected by diabetes (Mbanya et al., 1997; Amoah et al., 2002; Owoaje et al., 1997; Alberts et al., 2005; Olatunbosun et al., 1998; Nwafor and Owhoji, 2001; Ekpenyong et al., 2012; Agofure et al., 2020a; Agofure et al., 2020b); however, currently, evidence shows a paradigm shift in DM prevalence mainly type-1 DM and prediabetes among young adults and young people in Africa including Nigeria (Jaja and Yarhere, 2015; Kamdema et al., 2019; Nakiriba et al., 2018; Okpere et al., 2012; Oluwayemi et al., 2015). The amount of type-1 diabetes cases is rising every year, owing to the higher prevalence in many countries and lower mortality rates (Tuomilehto et al., 2020; IDF, 2021). There were 1,211,900 children and adolescents younger than 20 years estimated to have type-1 DM globally, with an estimated 108,200 children and adolescents less than 15 years diagnosed each year (IDF, 2021). Northern European, Middle Eastern, and North African populations have the highest occurrence rate. Unfortunately, Nigeria is one of the world's top five countries (together with Indonesia, the Philippines, Vietnam, and South Africa) without comprehensive incidence and prevalence data for

Email address: agofureotovwe@yahoo.com (Agofure Otovwe)

type-1 DM data for < 20 years old (IDF, 2021). Compounding the problem is the reported lack of awareness and understanding of DM among adolescents both in the broader populace and secondary schools in Nigeria (Omisore et al., 2014; Okoh et al., 2014; Agofure and Oghenerume, 2022). For instance, a study conducted in South-East Nigeria reported less than half (43.2%) of the sampled population knew about diabetes in childhood (Chikani et al., 2018). This documented little understanding of DM in the general population and among adolescents could have a direct proportional impact on their attitudes and perceptions of DM which would be detrimental to their health as they might not perceive DM to be a serious disease; thus might not adequately prepare when diagnosed with DM. Furthermore, there is a paucity of studies assessing the perception and attitude toward DM prevention among in-school adolescents in Nigeria. Given the above, the purpose of the study was to investigate the perception and attitude toward DM among in-school adolescents using the constructs of the health belief model. This will aid in the evaluation of the various stages of perception and attitude toward DM and the development of interventional programs in post-primary schools in the research region and elsewhere.

Objectives of the study

1. To find out how DM is perceived among students of Ogbe secondary school and Nana College Warri.

2. To appraise the attitude towards DM among students of Ogbe secondary school and Nana College Warri.

Health Belief Model

The Health Belief Model (HBM) was created by a group of social psychologists from the US Public Health Service in the 1950s to explain why so few individuals were participating in illness prevention and detection programs (Glanz, Lewis, and Rimer, 1997; National Cancer Institute, 2003). The theory believes that people's beliefs about whether or not they were susceptible to disease, and differing views on the advantages of attempting to prevent it, influenced their readiness to act. The theory proposes that people would be ready

^{*}Corresponding author.

to adopt preventive behaviors if they fear they are at risk of contracting the disease (perceived susceptibility), believe the disease condition has debilitating consequences (perceived severity), believe that taking action will lower their vulnerability to or severity of the illness (perceived benefits) and believe the advantages outweigh the costs of taking action (perceived barriers) (National Cancer Institute, 2003).

2. Methods

Study Design

This was a descriptive cross-sectional study design that investigated students' perceptions and attitudes concerning diabetes mellitus in Ogbe Secondary School Effurun, Uvwie Local Government Area, and Nana College Warri, Warri South Local Government Area, both in Delta State.

Study Area

The study setting was Ogbe Secondary School Effurun, Uvwie Local Government Area, and Nana College Warri, Warri South Local Government Area both in Delta State. The studies in both schools were carried out in November 2019 and February 2022.

Study Population

Male and female students make up the study population from both junior and senior secondary classes in both schools.

Inclusion Criteria

The inclusion criteria were that study participants must be students of Ogbe Secondary School and Nana College Warri and must agree to take part in the research willingly.

Exclusion Criteria

Non-Ogbe Secondary School students and Nana College, students that were registered but not present during the data collection, and students who refused to engage in the study of their own volition were omitted.

Sample Size Determination

The sample size was determined using single population proportion formula by Lwanga and Lemeshow, n=Z2 p(1-p)/d2, with the following assumptions: Perception of DM as curable among

students was 70.3% from previous study (Mgbahurike *et al.*, 2017), 95% confidence level, 5% margin of error; giving a sample size of 321. After adding a 10% non-response rate, the sample size was 357. Although the sample size was 357, seven hundred questionnaires were administered in both schools to increase the power of the study.

Sampling Procedure

The sampling technique involves randomly selecting one secondary school from eight public secondary schools in Uvwie Local Government Area and Warri South Local Government Area respectively. Thus, Ogbe secondary school and Nana College were selected in Uvwie Local Government Area and Warri South Local Government Area respectively. Thereafter, the selected schools were stratified into common units of classes (JSS 1, JSS 2, JSS 3, SS 1, SSS 2, SSS 3) in both schools. Subsequently, a simple random sampling technique was used to select 700 students from each of the classes in both schools.

Outcome variable

The perception and attitude regarding DM among students was the study's outcome variable. The HBM components of perceived susceptibility, perceived severity, perceived benefits, and perceived barriers were used to assess perception.

Data Collection Instrument

A questionnaire served as the data gathering tool. The questionnaire comprised three sections A-C. The sociodemographic features of the students were covered in Section A and the perception of DM among students was assessed in section B and section C examined the attitude towards DM among the students from both schools.

Data Collecting Method

The data collection tool was self and interviewer-administered from each of the classes during break time assisted by teachers from both schools. The researcher and other recruited research assistants collected the questionnaire after it was filled out by the students.

Validity and Reliability

To ensure validity, the developed questionnaire was analyzed for face, content, and constructs validity. Consequently, to ensure the validity of the developed questionnaire it was reviewed by other

Table 1: HBW and Perception of DW			
HBM Constructs	Definition		
Perceived	Beliefs on the likelihood of contracting DM among the in-school adolescents		
Susceptibility			
Perceived	Belief about the seriousness of DM and its consequences		
Severity			
Perceived	Beliefs about the efficiency of taking preventive actions to reduce risk of		
Benefits	contracting DM or complications		
Perceived	Beliefs about the environmental and psychological costs of taking DM		
Barriers	preventive actions		

Table 1: HBM and Perception of DM

lecturers in the Department of Public and Community Health, Novena University Ogume, Delta State. Experts in the field of medicine evaluated the data-gathering instrument to test and improve face validity. The comments and feedback from the experts which include reviewing some of the questions in both perception and attitude variables were used to enhance the questionnaire. To determine the instrument's reliability, the Cronbach Alpha reliability technique was employed. The reliability score obtained was 0.871.

Bias:

Considering the ages of the respondents, the possibility of recall bias and probably a lack of comprehension of the questions was likely. However, the researcher and the research assistants aided the students in filling out the questionnaire by giving them ample time and aiding them when needed throughout the data collection.

3. Data analysis

The collected data was initially sorted out, coded manually, entered into the computer, and analyzed with Statistical Package for Social Sciences version 20.0 (IBM SPSS Chicago, Illinois, United States of America). Analyzed data was presented in frequency tables and meanwhile, Chi-Square was used to analyze the association between demographic variables, perception variables, and attitude towards DM at P<0.05 level of significance.

Scales of Measurement Perception Scale To measure perceived susceptibility, severity, benefits, and barriers, a dichotomous perception scale (Agree and Disagree) was created. In the perception component of the questionnaire, there were a total of 23 test items. A right answer was scored as 1 while a wrong answer was scored as 0. Therefore, every study participant's perception score was categorized between 0-11 as Code 1 and > 11-23 as Code 2. Respondents that score between 0-11= Code 1 were adjudged to have exhibited poor perception of DM prevention and > 11-23= Code 2 as having a good perception of DM prevention.

Attitude Scale

A dichotomous attitudinal scale (Agree, Disagree) was developed. The total number of test items in the attitude section of the questionnaire was 8 items. A right answer was scored as 2 while a wrong answer was scored as 0. Therefore, every study participant's attitude score was categorized between 0-8 as Code 1 and > 8-16 as Code 2. Respondents that scored between 0-8=Code 1 were adjudged to have exhibited a poor attitude towards DM prevention and >8-16= Code 2 as having a good attitude towards DM prevention.

Ethical Consideration

To proceed with the data collection, the Department of Public and Community Health, College of Medical and Health Sciences, Novena University, Ogume, provided ethical clearance. This approved letter was presented to the Principal of Ogbe Secondary School in Effurun and Nana College in Warri, Delta State, asking permission to conduct the study there. Also, because the bulk of the students was still under the age of 18, the principal gave consent on their behalf. After reviewing the study instrument to verify that nothing was damaging to the students, the school's principal provided his approval. The researcher also informed the principal and students that the obtained data would be kept in strict confidence.

4. Results

Seven hundred questionnaires were distributed in both schools and retrieved after filling by the selected students. After being checked for completeness, all 700 questionnaires were deemed to be valid and included in the study. Furthermore, only 621 of the respondents stated that they had heard of DM, so further analysis was limited to these 621 individuals.

More than half of the respondents 397(56.7%) in table 2 were between the ages of 10-15 years while females made up less than two-thirds 423 (60.4%) and almost all 671(95.9%) were Christians. Besides, less than one-third 229(32.7%) were in SS 2 while 621(88.7%) confirmed to have heard of DM, with 265(42.7%) affirming radio to be their source of information. Furthermore, a total of 88 (14.2%) of the respondents claimed to have have a family member diagnosed with DM.

The respondents' perceptions of diabetes mellitus

As shown in table 3, in greater part 464(74.7%) agreed that DM individuals who are poorly managed are not at risk of developing diabetes complications while 467(75.2%) agreed diabetes patients who do not adhere to the guidelines prescribed are not susceptible to diabetes complications and most 546(87.9%) agreed that men are more susceptible to diabete management. Moreover, the majority 452(72.8%) believed they can have diabetes while 392(63.1%) agreed that complications of diabetes are more common in elderly patients than in younger patients and 401(64.6%) disagreed that Exercising regularly could make one more susceptible to contracting diabetes.

As shown in table 4, about two-thirds of 420(67.6%) of the respondents agreed that Di-

abetes mellitus does not lead to death while 476(76.7%) disagreed that DM is not a serious illness and 490(78.9%) disagreed that Hyperglycemia can cause coma.

In table 5, more than two-thirds of the respondents 422(68.0%) agreed that preventing one from contracting diabetes is good while 403(64.9%)agreed that diabetes prevention would make them live long and 477(76.8%) disagreed that not exercising regularly is good for them as it would prevent them from contracting diabetes.

According to table 6, a greater number of respondents 439(70.7%) agreed that DM awareness may function as a deterrent to diabetes treatment while 471(75.8%) agreed that contracting diabetes is unimportant to them and 566(91.1%) agreed that they do usually have time to do exercise. Additionally, 544(87.6%) agreed that their faith in God does not permit them to contract diabetes while 452(72.8%) decided that because they are still young, they will not develop diabetes and 458(55.8%) disagreed that diabetes is usually for older people so younger people should care less about contracting it.

Perceptions of the responders toward DM

The finding shows 77.3 percent of students have poor perception of diabetes while 22.7% had a good perception of diabetes. Besides, 7.7 ± 4.7 was the average perception score (Figure 1).

The students' attitudes regarding DM

As shown in table 7, 397(63.9%) agreed that prevention of diabetes is not the responsibility of doctors only, they have a part in it while 446(71.8%) disagreed that prevention of diabetes is not the responsibility of public health workers only, they have a part in it and 425(68.4%)disagreed that diabetes prevention is not the responsibility of all members of the school community. Besides, the majority of those who responded 464(70.6%) disagreed that schools should have policies for supervision and performing blood glucose monitoring to prevent students and teachers from contracting Diabetes Mellitus while 346(55.7) acknowledged that they would like to obtain diabetes preventive instructional materials and 495(79.7%) argued over whether or not post-

September 27, 2022

Table 2: Socio-Demographic Characteristics of the Respondents					
Variable	Frequency $(N=700)$	Percentage			
Name of School	400	57.1			
Ogbe Secondary School	300	42.9			
Nana College					
Age	397	56.7			
10-15	303	43.3			
16-22					
Sex	277	39.6			
Male	423	60.4			
Female					
Religion	671	95.9			
Christianity	24	3.4			
Islam	5	0.7			
Traditional					
Class	104	14.9			
JSS 1	92	13.1			
JSS 2	44	6.3			
JSS 3	109	15.6			
SS 1	229	32.7			
SS 2	122	17.4			
SS3					
Have you heard of diabetes mellitus	621	88.7			
Yes	79	11.3			
No					
If yes, what is your source of information	46	7.4			
Community	265	42.7			
Radio	98	15.8			
Television	34	5.5			
Family Member	31	5.0			
Health Worker	147	23.7			
School					
Have any member of your immediate family	N = 621	85.8			
or other relatives been diagnosed with DM	533	11.3			
No	70	2.9			
Yes: Grandparent, Aunt, Uncle, or First Cousin (but	18				
not own parent, brother, sister or child)					
Yes: Parent, Brother, Sister					
Have you recently received training on the	N = 621	45.7			
prevention of DM in the School	284	54.3			
Yes	337				
No					

 Table 2: Socio-Demographic Characteristics of the Respondents

Mean Age: 14.99±1.86

_

Table 3: Perceived Susceptibility to DM among the respondents				
Variable	Agree Frequency (%) N=621	Disagree Fre- quency (%)		
Poor management of DM will not make diabetes patients vulnerable to diabetes complications	464(74.7)	157(25.3)		
Diabetes patients who do not follow prescribed treatment guidelines are not susceptible to diabetes complications	467(75.2)	154(24.8)		
In the management of diabetes, men are more susceptible to diabetes complications than women	546(87.9)	75(12.1)		
I do not believe I can have diabetes	169(27.2)	452(72.8)		
Diabetes complications are more common among older patients than younger patients	392(63.1)	229(36.9)		
Exercising regularly could make one more susceptible to contracting diabetes	220(35.4)	401(64.6)		
Eating as recommended can make one more vulnerable to diabetes complications	356(57.3)	265(42.7)		

Table 4: Perceived Severity of DM among the respondents

Variable	Agree Frequency (%) N=621	Disagree Frequency (%)
Diabetes mellitus does not lead to death	420(67.6)	201(32.4)
Diabetes mellitus is not a serious illness	145(23.3)	476(76.7)
Diabetes mellitus could lead to blindness	118(19.0)	503(81.0)
Hyperglycaemia (High Sugar) could lead to a coma	131(21.1)	490(78.9)
DM does not lead to kidney problems if not well managed	335(53.9)	286(46.1)

ing diabetes awareness posters around the classrooms would be effective.

The finding shows 71.3% of the respondents displayed a poor attitude toward diabetes mellitus prevention while 28.7% displayed good attitude towards diabetes mellitus prevention.

The mean attitude score was 5.5 ± 4.1 (Figure 2).

As shown in table 8, bivariate analysis showed statistical significant association between age $(\chi^2=12.91, \rho=0.002)$, sex $(\chi^2=28.45, \rho=0.000)$,

perceived susceptibility ($\chi^2=173.83$, $\rho=0.000$), severity ($\chi^2=329.89$, $\rho=0.000$) and barriers ($\chi^2=298.51$, $\rho=0.000$) with attitude towards DM prevention.

5. Discussion:

The study's purpose was to find out how people felt about diabetes in two Delta State secondary schools, employing the HBM constructs.

According to the study's findings, the majority of the respondents exhibited poorly perceived

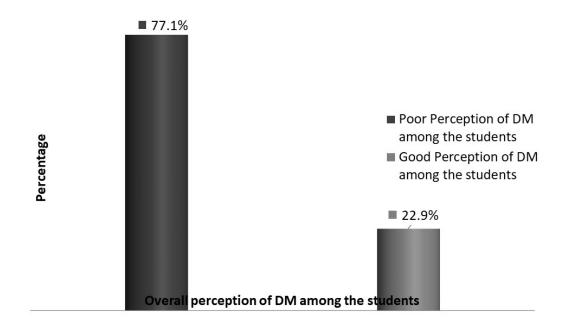
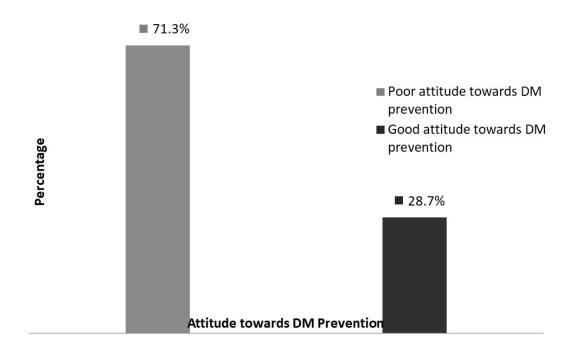
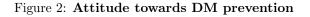


Figure 1: Perception of Diabetes Mellitus





Variable	Agree Frequency (%) N=621	Disagree Frequency (%)
Preventing one from contracting diabetes is good Diabetes prevention would make me live long Not Exercising regularly is good for me as it would prevent me from contracting diabetes	422(68.0) 403(64.9) 144(23.2)	$199(32.0) \\ 218(35.1) \\ 477(76.8)$
Not eating a healthy diet would prevent me from contracting diabetes Adherence to diabetes prevention practices would prevent one from contracting the disease	277(44.6) 365(58.8)	344(55.4) 256(41.2)

Table 5: Perceived Benefits of Diabetes Mellitus prevention among the respondents

 Table 6: Perceived Barriers to Diabetes Mellitus treatment among the respondents

 Agree
 Disa

Variable	Agree Frequency (%) N=621	Disagree Frequency (%)
Knowing diabetes could act as a barrier to diabetes treatment	439(70.7)	182(29.3)
I do not care much about contracting diabetes	471(75.8)	150(24.2)
I do usually have time to do exercise	566(91.1)	55(8.9)
My faith in God does not permit me to contract diabetes	544(87.6)	77(12.4)
I am still young so cannot contract diabetes	452(72.8)	169(27.2)
Diabetes is usually for older people so younger people should	163(26.2)	458(73.8)
care less about contracting it		

susceptibility to DM complications. Prompt and adequate management of DM is necessary for preventing complications such as neuropathy, nephropathy, retinopathy, and limb amputation. However, the majority of respondents affirmed that poor management of DM will not make DM patients vulnerable to DM complications. In addition, the majority erroneously asserted that DM patients who do not follow prescribed treatment guidelines are not susceptible to DM complications. Adequate adherence to prescribed treatment guidelines is pertinent in preventing DM complications. Poor adherence to treatment guidelines is prevalent among people living with DM (Agofure et al., 2020a; Agofure et al., 2020b; Aguocha et al., 2013; Chijioke et al., 2010). Besides, most believe they are susceptible to DM which is important considering about 14.2 percent of those sampled said they had DM in their family. Furthermore, several of the survey participants incorrectly stated that exercising regularly and eating as recommended could make one more susceptible to DM complications. The finding represents a gap in perceived susceptibility to DM among the study respondents. The finding was similar to that of a previous study where almost half of the respondents said they were immune to DM (Wilcox, 2018). Also, the study finding aligned with that of a previous study where the respondents exhibited poor susceptibility to DM (Seo *et al.*, 2008).

In addition, more than two-thirds of survey participants exhibited poorly perceived severity of DM as approximately two-thirds of those who

Table 7: Attitude toward Diabetes Mellitus prevention among the respondents				
Variable	Agree	Dis-		
	Frequency (%) N=621	agree Fre- quency (%)		
Prevention of diabetes is not the responsibility of doctors only, I have a part in it	397(63.9)	224(36.1)		
Prevention of diabetes is not the responsibility of public health workers only, I have a part in it	175(28.2)	446(71.8)		
Prevention of diabetes is not the responsibility of all members of the school environment	196(31.6)	425(68.4)		
Schools should have policies for supervision and performing blood glucose monitoring to prevent students & teachers from contracting DM	157(29.4)	464(70.6)		
I would like to receive educational materials about diabetes prevention	346(55.7)	275(43.3)		
I believe it would be beneficial for posters on diabetes prevention to be pasted around the classrooms	126(20.3)	495(79.7)		
I believe that school teachers need to update their knowledge about the prevention and management of DM	163(26.2)	458(73.8)		
I support regular screening for diabetes in my school	161(25.9)	460(74.1)		

Table 8: Bivariate analysis				DM prev	vention
Perception variables	Attitude tow Poor	vards DM Good	Chi-Square Value	$\mathbf{d}\mathbf{f}$	P-value
Age	229(32.7%)	119(17.0%)	12.91	2	0.002
10-15	214(30.6%)	()			
16-22	· · · ·	59(8.4%)			
Sex	196(28.0%)	41(5.9%)	28.45	2	0.000
Male	247(35.3%)	137(19.6%)			
Female	· · · ·				
Poor perceived susceptibility	415(66.8%)	84(13.5%)	173.83	1	0.000
Good perceived susceptibility	28(4.5%)	94(15.1%)			
Poor perceived severity of DM	387(62.3%)	19(3.1%)			
Good perceived severity of	56(9.0%)	159(25.6%)	329.89		0.000
DM	· · · ·				
Poor perceived benefits of DM	157(25.3%)	67(10.8%)			
Good perceived benefits of	286(46.1%)	111(17.9%)	0.267	1	0.606
DM	· · · · ·	, , , , , , , , , , , , , , , , , , ,			
Poor perceived barriers of DM	426(68.6%)	58(9.3%)	298.51	1	0.000
Good perceived barriers of	· /	120(19.3%)			
DM	~ /				

m 11 m	A 1	4 1	D' 1 /	N. T. 11.	· ·		1
Table <i>i</i> :	Attitude	toward	Diabetes	Mentus	prevention	among tr	e respondents

responded that when DM is not effectively controlled, it does not result in death, disagreed that blindness could result from poorly controlled DM and hyperglycemia can cause coma. This also indicates a gap in respondents' perceptions of DM. However, the majority of the respondents affirmed that DM is a severe disease exhibiting some level of well-perceived severity of DM. The finding was slightly different from that of a preceding study among college students where about half of the respondents in that study disagreed that DM is a severe disease (Wilcox, 2018). The finding aligned with that of an earlier study in Portharcourt Nigeria where the respondents exhibited low perceived severity of DM (Onu and Babatunde, 2018). Due to the prevalence of DM risk factors, the respondents' preventive health-seeking behavior may be influenced by their poor perception of DM severity.

Furthermore, about two-thirds of those who responded exhibited good perceived benefits of DM management and prevention as most affirmed preventing one from contracting DM was good and that DM prevention would make them live longer. The results were comparable to those of research conducted among college students where the majority exhibited good perceived benefits of DM management and prevention (Wilcox, 2018). This, too, was comparable to a prior study's findings (Johnson, 2016).

Furthermore, most of the students who responded displayed poorly perceived barriers to DM prevention as most confirmed knowing DM could act as a barrier to DM treatment, while the majority asserted not to care much about contracting DM and the majority affirmed that their faith in God does not permit them to contract DM. Faith healing has been reported to be a barrier to the successful management of DM in Nigeria (Agofure *et al.*, 2018). This also represents a gap in the respondents' perceptions about DM which could influence their DM preventive health-seeking behavior. A prior study came to the same conclusion where the study respondents displayed poor perceived barriers to DM prevention (Wilcox, 2018).

The respondents' general perception of DM

showed that the vast majority of responses displayed a poor perception of DM. This could be inimical to their health as perceived susceptibility, severity, benefits and barriers are important perception constructs that could influence their preventive health-seeking behavior in the future.

In addition, most of the students who responded also exhibited poor attitudes toward DM prevention. Although, almost two-thirds of the respondents asserted that prevention of DM is not the responsibility of doctors only, as they have a part to play; most affirmed not to support school policies for performing blood glucose monitoring among teachers and students; considered that posting posters about DM prevention in classrooms would be counterproductive and would not support screening for DM in the school. This also represents an attitudinal gap toward DM prevention which must be addressed.

The bivariate finding showed age, sex, perceived susceptibility, severity, and barriers were significantly associated with the attitude toward DM among the respondents. This further demonstrates the importance of considering these perception variables when designing programs to improve the attitude toward DM preventive behaviors among adolescents and young adults in public secondary schools.

The study's limitations

The respondents' ages posed a problem as we could not obtain consent from each of the parents, the principals of the schools gave consent on behalf of the students. Also, the study relied solely on the students' responses for analysis which could be limited because of the ages of the students.

6. Conclusion:

The study findings documented poorly perceived susceptibility, severity, and barriers to DM management and prevention. Besides, the study respondents demonstrated poor perception and attitude toward DM prevention. This observed poor perception and attitude could be inimical to the students' DM preventive health-seeking behavior because of the presence of DM risk factors. The study suggested that targeted interventions be implemented, taking into account the various elements of the health belief model (susceptibility, severity, benefits, and barriers) which could in the long term improve the embracing of DM preventive behaviors. This is pertinent in enhancing health-promoting schools and achieving sustainable goal 3, following the projected increase of DM among adolescents 10-19 years in all regions of the world, especially in the African sub-region (IDF, 2021).

7. Funding:

The authors did not receive any funding from any organization for the research work.

Acknowledgment:

The authors appreciate the staff and students of the schools where the research was conducted for their cooperation and support.

8. List of Abbreviations:

IDF (International Diabetes Federation).HBM (Health Belief Model).DM (Diabetes Mellitus).

9. References:

1) Agofure O, Efegbere AH, Odje AE. Knowledge of dietary and medical management of type-2 diabetes in an urban and rural community of Delta State Nigeria. African J. Diabetes Med. 2018; 26(1):12-15.

2) Agofure O, Odjimogho S, Okandeji-Barry OR, Efegbere HA, Nathan HT. The pattern of diabetes mellitus-related complications and mortality rate: Implications for diabetes care in a low-resource setting. Sahel Med. J. 2020a; 23:206-10. DOI: 10.4103/smj.smj_64_19.https://doi.org/10.4103/smj.smj_64_19

3) Agofure, O. ., & Oghenerume, H. (2022). Knowledge of Diabetes Mellitus among Students of a Public Secondary School in Southern Nigeria: A Cross-Sectional Study.: Knowledge of Diabetes Mellitus among Students. Student's Journal of Health Research Africa, 3(3), 11. 4) Agofure O, Okandeji-Barry OR, Ogbon P. Pattern of diabetes mellitus complications and co-morbidities in ughelli north local government area, Delta State, Nigeria. Nigerian Journal of Basic and Clinical Sciences 2020b; 17:123-127. DOI:10.4103/njbcs.njbcs_37_18.https://do i.org/10.4103/njbcs.njbcs_37_18

5) Aguocha BU, Ukpabi JO, Onyeonoro UU, Njoku P, Ukegbu AU. The pattern of diabetic mortality in a tertiary health facility in South-Eastern Nigeria. Afr. J. Diab. Med. 2013; 21:14-6.

6) Alberts M, Urdal P, Steyn K, Stensvold I, Tverdal A, Nel JH, et al. Prevalence of cardiovascular diseases and associated risk factors in a rural black population of South Africa. Eur. J. Cardiovasc. Prev. Rehabil. 2005; 12:347-54.http s://doi.org/10.1097/01.hjr.0000174792.24188.8eP Mid:16079642

7) Amoah AG, Owusu S, Adjei S. Diabetes in Ghana: a community-based prevalence study in Greater Accra. Diabetes Res. Clin. Pract. 2002; 56:197-205.https://doi.org/10.1016/S0168-8227(01)00374-6

8) Chijioke A, Adamu AN, Makusidi AM. Mortality patterns among type 2 diabetes mellituspatients in Ilorin, Nigeria. J. Endocrinol. Metab. Diabetes S. Afr. 2010; 15:79-82.https://doi.org/10.1080/22201009.2010.10872231

9) Chikani, U. N., Bisi-Onyemaechi, A. I., Oguonu, T., Ugege, S. M., Ogugua, C. Childhood diabetes: a myth or reality? perception of the public from a low-income country: a crosssectional study. BMC Public Health 18, 852 (2018). https://doi.org/10.1186/s12889-018-5744 -5747.https://doi.org/10.1186/s12889-018-5744-7 PMid:29986694 PMCid:PMC6038320

10) Ekpenyong CE, Akpan UP, Ibu JO, Nyebuk DE. Gender and age-specific prevalence and associated risk factors of type 2 diabetes mellitus in Uyo metropolis South Eastern Nigeria. Diabetol. Croat. 2012; 41:17-28.

11) Epidemiologychildtype1diabetes.

12) Glanz K, Lewis EM, Rimer BK. (Eds.) Health Behaviour and Health Education: Theory, Research, and Practice. San Francisco: Jossey-Bass Publishers 1997.

September 27, 2022

13) International Diabetes Federation (IDF). Diabetes Atlas 10th Edition; 2021. Available from: http://www.diabetesatlas.org. [Last accessed on 2022 May 10].

14) Jaja T, Yarhere IE. Risk factors for type 2 diabetes mellitus in adolescents secondary school students in Port Harcourt, Nigeria. Niger. J. Paediatr. 2015; 42(2):137-141. DOI: 10.4314/njp.v4 2i2.13.https://doi.org/10.4314/njp.v42i2.13

15) Johnson N. Perceived benefits and barriers to the diabetes prevention program. People Living with and Inspired by Diabetes 2016.https://d oi.org/10.17125/plaid.2016.65

16) Kamdema F, Lemogoumb D, Jingic AM, Guetchuin SC, Kenmegne C, Doualla MS, et al. Prevalence and determinants of abnormal glucose metabolism in urban and rural secondary schools in Cameroon: A cross-sectional study in a sub-Saharan Africa setting. Prim. Care Diabetes 2019; 13(4):370-375. DOI:10.1016/j.pcd.2019.02 .006.https://doi.org/10.1016/j.pcd.2019.02.006P Mid:31031133

17) Mbanya JC, Ngogang JY, Salah JN, Minkoulou E, Balkau B. Prevalence of NIDDM and impaired glucose tolerance in a rural and an urban population in Cameroon. Diabetologia. 1997; 40:824-9.https://doi.org/10.1007/s0012500 50755PMid:9243104

18) Mgbahurike AA, Amadi DO, Onwusah DO. Knowledge attitude and perception of diabetes mellitus among students of university of Port Harcourt, rivers state, South-south zone Nigeria. World Journal of Pharmaceutical Research 2018; 6(10): 92-107.https://doi.org/10.20959/wjpr2017 10-9388

19) Nakiriba R, Mayega RW, Piloya T, Nabukeera-Barungi N, Idro R. Prevalence and factors associated with dysglycemia among girls in selected boarding secondary schools in Wakiso District, Uganda. Adolesc. Health Med. Ther. 2018; 9:167-176. doi: 10.2147/AHMT.S178746.ht tps://doi.org/10.2147/AHMT.S178746PMid:304 64672 PMCid:PMC6211585

20) National Cancer Institute. The theory at a Glance: A guide for health promotion practice. 2nd Edition 2003.

21) Nwafor A, Owhoji A. Prevalence of diabetes

mellitus among Nigerians in Port Harcourt correlates with socioeconomic status. J. Appl. Sci. Environ. Manage. 2001; 5:75-7.https://doi.org/1 0.4314/jasem.v5i1.54950

22) Okoh BA, Jaja T. Knowledge and awareness of diabetes among adolescents in Port Harcourt, Nigeria. Afr. J. Diabetes Med. 2014; 22:18-20.

23) Okpere AN, Anochie IC, Eke FU. Prevalence of Microalbuminuria among secondary school children. Afr. Health Sci. 2012; 12(2):140-147. doi: 10.4314/ahs.v12i2.10.https://doi. org/10.4314/ahs.v12i2.10PMid:23056019 PM-Cid:PMC3462545

24) Olatunbosun ST, Ojo PO, Fineberg NS, Bella AF. Prevalence of diabetes mellitus and impaired glucose tolerance in a group of urban adults in Nigeria. J. Natl. Med. Assoc. 1998; 90:293-301.

25) Oluwayemi IO, Brink SJ, Oyenusi EE, Oduwole OA, Oluwayemi MA. Fasting Blood Glucose Profile among Secondary School Adolescents in Ado-Ekiti, Nigeria. Nutr. Metab. 2015; Article ID 417859:4. https://doi.org/10.1155/20 15/417859.https://doi.org/10.1155/2015/417859 PMid:25922761 PMCid:PMC4398941

26) Omisore AG, Alebiosu CO, Abe OS, Kolawole BA, Familoni OB, Adeleye JO, et al. Awareness and knowledge about diabetes mellitus and hypertension amongst adolescents in secondary schools, Oyo State, Nigeria- an interventional Study by the +SIDCAIN Research Group. Res. J. Health Sci. 2014; 2(2).

27) Onu R, Babatunde S. Perceived severity of diabetes and associated factors among patients attending a referral hospital in Port Harcourt, Nigeria. Int. J. Res. Med. Sci. 2018; 6(6): 1856-1861.https://doi.org/10.18203/2320-6 012.ijrms20181964

28) Owoaje EE, Rotimi C, Kaufman JS, Tracy J, Cooper RS. Prevalence of adult diabetes in Ibadan, Nigeria. East Afr. Med. J. 1997; 74:299-302.

29) Seo DC, Torabi MR, Li K, John PM, Woodcox SG, Perera B. Perceived susceptibility to diabetes and attitudes towards health preventing diabetes among college students at a large Midwestern university. Am J. of Health Stud. 2008; 23(3): 143-150.

30) Tuomilehto J, Ogle GD, Lund-Blix N, Stene LC. Epidemiology of childhood type 1 diabetes. Pediatr. Endocrinol. Rev. 2020; 17(Suppl 1):198-209. doi: 10.17458/per.vol17.2020.tol.

31) Wilcox KM. Assessing type 2 diabetes risk perception among college students and creating health education tools using the health belief model. A thesis presented to the Honors College of Middle Tennessee State University in partial fulfillment of the requirements for graduation from the University Honors College 2018.

10. Publisher details:

Publisher: Student's Journal of Health Research (SJHR) (ISSN 2709-9997) Online Category: Non-Governmental & Non-profit Organization Email: studentsjournal2020@gmail.com WhatsApp: +256775434261 Location: Wisdom Centre, P.O.BOX. 148, Uganda, East Africa.



Author biography

Agofure Otovwe is currently a lecturer at Achievers University Owo, Ondo State

Edema-Eyen Oritseje was a former PostGraduate Diploma student of Department of Public and Community Health, Novena University Ogume Delta State Nigeria

Oghenerume HonourGod was a former undergraduate student of Department of Public and

Community Health, Novena University Ogume Delta State Nigeria.