

Published by NIGERIAN SOCIETY OF PHYSICAL SCIENCES Available online @ https://journal.nsps.org.ng/index.php/jnsps

J. Nig. Soc. Phys. Sci. 4 (2022) 297-309

Journal of the Nigerian Society of Physical Sciences

# An Internet-of-Things based Real-time Monitoring System for Smart Classroom

O. E. Ojo, M. K. Kareem, O. Samuel, C. O. Ugwunna

Department of Computer Science, Federal University of Agriculture, Abeokuta, Nigeria

## Abstract

The Development in technology has brought about a common norm of communicating and interacting with appliances remotely using portable devices like laptops and smartphones that have Internet connections. This is possible with the use of the Internet of Things, popularly referred to as IoT. This paper presents a system by which classroom held interactions specifically seat allotment is made a simpler process by secured automation coupled with the Internet of Things to develop a system that enables a person or group of people to remotely monitor seat allotment, de-allotment with precision over a wide distance. Traditional means of allotment are quite slow and tiresome especially when dealing with a large number of students. Hence there is a need to develop a system to automatically allot, track, and monitor real-time seats in a classroom. In this research, an IoT seat allotment system is proposed; the system is developed and tested within a smart classroom environment using the Federal University of Agriculture Abeokuta (FUNAAB), Nigeria as a case study. The system is implemented on Arduino IDE using C++ programming language and a prototype of the mobile IoT seat allotment application is developed using Java programming language. Through experimental analysis, it was discovered that the IoT Seat allotment achieved the ranges of 30 % to 50 % reduced time, and higher accuracy when compared with the traditional seat allotment method.

#### DOI:10.46481/jnsps.2022.573

Keywords: IoT, cloud computing, automation, allotment, seat, connectivity, Internet

Article History : Received: 13 January 2022 Received in revised form: 17 May 2022 Accepted for publication: 18 May 2022 Published: 29 May 2022

> ©2022 Journal of the Nigerian Society of Physical Sciences. All rights reserved. Communicated by: J. Ndam

#### 1. Introduction

A Computer network refers to two or more computers connected, to transfer data electronically. Apart from connecting computers physically, a network system establishes a cohesive architecture that allows a variety of machine types to transfer and communicate information in an almost seamless fashion. Two popular architectures are ISO Open Systems Interconnection (OSI) and IBM's Systems Network Architecture (SNA).The Internet is considered the largest wide area network because it can connect computer systems over extremely large distances across the world. It is enabled by several high bandwidth lines that are called backbones. To connect to the Internet, you must be connected to an Internet service provider which acts as a middleman between you and the Internet. The Internet is embedded in strong connections that allow seamless communication between a computer and other computers. A thing or device can only be referred to as an Internet of things if it connects to the Internet in some form, creating a connection between multiple devices [1, 2].

Local Area Networks (LANs) allow users to communicate with each other, and share privileges and storage facilities.

Email address: ojoeo@funab.edu.ng (O. E. Ojo)

Users can also access other LANs or tap into Wide Area Networks (WANs). LANs that possess similar architectures are linked by "bridges", serving as transfer points. LANs that possess different architectures are linked by "gateways", which convert data as it passes between systems [3, 4]. Cloud computing is a model that enables limitless and convenient on-demand access to a shared pool of computing resources like servers, networks, applications, services, and other configurable computing devices. Cloud computing is mostly viewed as a service rather than a product because shared resources and information are provided to the computer and other devices Cloud computing has rapidly increased the growth of Internetbased computing by enhancing the delivery of information and communication technology resources through a network. In cloud infrastructure, the Internet of Things (IoT) can benefit from increased efficiency, performance, and payload. The advancement in cloud computing has supported the manner of development and dissemination, and modern electronic business bundling. Subsequently, IoT and cloud are currently extremely near future web innovations that are viable with IoT frameworks [5]. In the IoT, cloud computing enables seamless communication between IoT devices. This offers a wide range of powerful application programming interfaces (APIs) to interface with connected smart devices. Cloud computing sets the path for the development of linked technologies in this way [6]. A key feature of cloud computing is the fact that minimum efforts and management cloud models give us rapid services. Another key feature is that service operations are consistent, regardless of the underlying systems. The IoT is made up of physical objects that have been integrated with software and sensors, which allows objects to be controlled remotely across a network infrastructure [7]. It enables integration between the physical world and computer networks and contributes significantly to increased accuracy, efficiency, and economic benefits [8, 9]. IoT devices have gained so much cognizance and importance in several spheres of activities such as sports, tourism, home, and educational automation. To increase comfort and security, IoT devices are used to monitor and control electronic, electrical, and mechanical systems in homes and buildings [10]. IoT is concerned with the real- time optimization of industrial and distribution network systems by connecting sensors, actuators, control systems, and machines [11]. The smart grid is an IOT technology that focuses on energy management systems. IoT expands the advantage of the smart grid beyond the utilities' digitization, transmission, and supervision. The Internet of Things has facilitated the growth of mobile digital medical systems to some extent. It allowed for the transmission of several physiological parameters from the human body to a healthcare service center via a smart multiparameter sensor node. By creating a link between drivers or users and vehicles, IOT may unify control, data processing, and interactions across multiple transportation systems [12]. The domains and IoT applications are so numerous to mention buts even though smart classrooms are gaining ground, smart classrooms still have challenges such as high implementation costs, need for technical know-how, in-class ethics, lack of data processing infrastructure, security, and privacy that need to be

addressed. There is more than enough justification to automate and create platforms whereby IoT devices turn conventional classrooms into smart classrooms and mainly automate seat allotment using IoT devices. This research aims at developing a routine mechanism for IoT-based classrooms for seat allotment by designing a model for automatic allocation of seats and monitoring students in a smart classroom, deploying the model designed on suitable IoT hardware devices, and evaluating the model using suitable performance metrics. IoT integration with classroom learning brings automation into a classroom, enabling us to achieve complete control over electric equipment around us. It is indeed possible to control them using either gesture-based techniques or voice-based commands. IoT will be useful in developing an intelligent system that can decipher and understand our needs or requirements and function accordingly, without even having to command them [13].

In recent times, the IoT, as well as Cloud computing has enjoyed the great attention from the academic institutions to develop a smart learning atmosphere. Several devices and infrastructure are connected in a Smart Campus that provides smart lighting, projection, security, and efficient use of resources many more [14]. Smart classrooms can be referred to as a technology-enabled form of education. Integration of advanced hardware with software technology is used to enhance teaching and student learning, and it has become even more relevant and necessary to implement smart classrooms due to its efficiency ratio, which is evident in its track record of making regular tasks easier, as well as saving time and effort. There are various ways to automate a classroom and give it the resources it needs to be considered smart, like smart student ID cards, environmental sensors, smart cameras and projectors, and smart lighting systems. Even as little as a few minutes saved every day will result in an unquestionable return on investment, which can be measured in both actual costs and improved student outcomes. Due to the bloom in the automation and wireless connectivity industry, all devices within the classroom can be connected to a central network and remotely controlled. This improves the comfort, energy efficiency, security, and savings of the classroom [15]. Reducing the levels of truancy and absenteeism by students continues to be a very important goal of every level of the school system. Attendance to lessons does not only affect the individual student involved but can affect the learning environment of the school [16, 17]. Generally, the institutes always request that the tutors do what is referred to as 'education guidance', but it is noteworthy that this is not the best solution for these truancies by the students. The tutors would issue one warning to the absent students in advance, by roll call and this, in turn, takes about 5 to 10 minutes. Therefore, most teachers may not bother doing the roll call regularly, since it would take lots of time. An important question that must be discussed is if the operations of roll call for every class in the university can be effectively handled by tutors who are familiar with their jobs.

With the rapid development of IoT, how to enhance the

management level of classrooms in colleges and improve the utilization of classroom resources has become the core of the informatization construction of smart classrooms [18]. Generally, several schemes have been proposed for managing or allocating resources in smart systems. For example, resource allocation algorithm and task scheduling strategy were used for edgecomputing based environmental monitoring system in [19]. In addition, the development of a smart parking system suitable for urban environment was proposed. The system assigns and reserves an optimal parking space based on the driver's cost function that combines proximity to destination and parking cost [20]. Similarly, some researchers designed a framework for resource management in a pervasive IoT environment with limited resources; by applying a use case study of IoT-based body area network and proposed a model for resource management in personal and community healthcare [21]. Furthermore, an intelligent decision-making model based on IoT data-driven technology, which offers significant insights and ideas was proposed in [22], the resource allocation approach for services-oriented IoT applications presented in [23], and many more. Given the relevance of resources management in Smart systems, similarly, an intelligent resource allocating scheme is proposed in this study. Specifically, this research proposes an IoT-based smart classroom for automatic seat allotment and effective monitoring in real-time. This study will design, and deploy IoT sensors, ESP82622, and middleware APIs with the benefit of providing a structured system for smart classrooms. The rest of the paper is organized thus: Section 2 discusses the related work on automated seat allocation, smart classrooms, and IoT applications. Section 3 presents the proposed IoT Seat allotment framework and Algorithms. Section 4 presents experimental setup and implementation procedures; Section 5 presents implementation results and discussions, and Section 6 concludes this paper and discusses potential future work.

# 2. Related works

Computer science as a field has seen the application of several IoT implementations and several attempts have been made to improve the metrics over the years. He et al. presented an intelligent chair system based on the network of sensors attached to chairs to collect certain information. The IoT device Arduino board was used to get information about the user through the RFID tag and if the pressure sensor on the chair was occupied. Data were uploaded to the ThingSpeak cloud. An Android application was also built to parse the implemented stored data. It is also important to note that the system developed doesn't only proffer a solution to a problem, it also lays the foundation for future works [24]. The authors in [25] observed that technology plays a vital role in education. In this scope, the role of the smart classroom is extensive. A digitized classroom is quickly transforming the way both a teacher and student learning in school by introducing meaningful and resourceful use of technology. A smart classroom brings in technology right next to the blackboard for teachers in the classroom. The results of this research concluded that students performed better when they were exposed to digitized learning

materials compared to the traditional method of teaching.

In [9] the researcher investigates, "The potential Risks of IoT device supporting IR Remote Control", and discussed risks like how IoT devices that support IR remote control can be taken advantage of to leak data from a secured network using malicious IR hardware module. Precisely, a malicious IR hardware module is used to confirm the existence of such threats. Majorly, IR signals are used for their novel purpose. Therefore, it is difficult to differentiate the real signals and the fake simulated signals that are produced by an IR light-emitting diode (LED) by the MIRM, which reduces the chances of detection. The investigation in [26] pointed out that smart campuses and smart classrooms are distinct situations. While the smart classroom is made up of offline and online classroom pockets, the smart campus refers to broad campus activities. It is possible in certain circumstances that they intersect, they can also exist void of each other. To be considered smart, technological processes require colossal and diverse information databases to enhance experience and power artificially intelligent systems [27]. Physical environments which include towns and cities are described as smart when they start to combine the IoT and Big Data. Smart universities are developing smart environments that are intimately tied to developments in smart cities. With smart environments as such, individuals, governments, and corporations accrue massive troves of data from widely spread sensors and networks, utilities, social media, and other various sources, to better understand, inform and manage to live in the city [28]. The researchers in [29] revealed in their studies that the use of smart classroom technologies in the teaching and as well as learning process increases the productivity, interest, and motivation of both the teacher and the students. The processes of attendance, assignments, assessments and many tasks have become much easier with the help of advanced technology. Now, knowledge is taught through innovative methods. The automation-based system provides a common infrastructure for teaching and training initiatives in smart schools. Smart classes have changed the trajectory and process of learning over the past few years.

Authors in [30] studied the development of a scale for the smart classroom by first compiling major scales to form existing technology-integrated classroom instruments, including Technology Integrated Classroom Inventory (TICI), Technology-Rich outcomes-focused Learning Environment Inventory (TROFLEI), and Computerized Classroom Ergonomic Inventory (CCEI). A Smart Classroom Scale (SCS) was developed in this study using data gotten from primary and secondary schools in China. The results show that SCS has a magnanimous structure and sound psych properties. In [5], an investigation was conducted on the advanced sensible room. The sensible room was represented as an intelligent technique for learning and education. The major aim of this analysis was to circulate previous works connected to the sensory room. The study reviewed a range of sensible school rooms used in the recent studies, and the level of student acceptance and use. The researchers in [31] designed an intrusion detection

framework for energy-affected IoT devices such as sensible homes, sensible offices/organizations, sensible transport, and sensible education services. The study showed that the technique reduced the energy consumption and memory (overhead performance), and is effective among affected devices. The authors in [32] explained that IoT devices square measure the driving force required for a sensible world, wherever the items concerned play crucial roles in human's regular activities. Nodes square measure largely radio-frequency identification tags, pressure sensors, or wireless sensors. In a general IoT design, three basic layers exist application, perception, and the network layer [33]. These layers have their problems with security. The perception layer stores the physical IoT devices that ascertain numerous parameters for its atmosphere. If hacked into, it would be simple to extract very important information from it. The network layer is the medium that permits knowledge to be transferred between two alternative layers. The application layer is involved with the storage of knowledge, and analysis. For example, the physical hardware at the perception layer can be managed by one supplier and the network layer may additionally be controlled by another network supplier. Knowledge at the application layer may be maintained by a cloud service company and accessed from a computer code developed by some alternative computer code organization. An IoT node that has been compromised by an assaulter can be trained and fed with false knowledge and this might in flip be harmful as well as cause abnormal behaviors. To keep the IoT nodes away from attacks, a trustworthy infrastructure is required. To improve the security, and privacy in later engineered IoT networks, developments involving the 5G wireless network, machine learning, distributed intelligence, and blockchain technologies can increase. Effectively mistreatment of all these new rising technologies will offer space for security problems [34]. The sensible school rooms offer analyzers opportunities to research and experiment with new ways of real-time observance technologies that will be used in alternative scopes, that may embrace but not be restricted to control and work management. The ability to observe emotional changes mistreatment knowledge science and face recognition, or cross-reference knowledge regarding location with alternative patterns of life may simply be used to use innocent people, staff, crowds, or unsuspecting shoppers, and this may threaten the civil liberties of these individuals being monitored. Personal management of sensible room chokes teacher and student freedom [35]. Sensible school rooms that rely on giant technology corporations, denationalize basic functions like analysis, and assessment publicly colleges. If such systems square measured and applied in colleges, most room practices can be structured by the businesses that style them [26].

Based on the literature, it is observed that several smart classroom systems have been designed for effective virtual interaction between teachers and students using various approaches in the artificial intelligence domain. The summary of existing literature on automated seat allocation is presented in Table 1; the strengths and limitations of the closely related

methods of seat allotment are summarized. The main constraints deduced from the existing schemes are the lack of an appropriate intelligent mechanism for seat allotment, inability to monitor automated seats remotely, lack of efficient approach to automatically allocate seat numbers to students, expensive IoT components, and limitation of seat allotment software to operate on selected variants of mobile devices. Additionally, it was observed that most smart classroom frameworks lack automated seat allotment functionswhich make them unsuitable for conducting a virtual examination or electronic examination and effective monitoring of students in the smart classroom. Thus, this paper aims to address the aforementioned challenges by designing a robust and efficient digital seat allotment mechanism suitable for the smart classroom using low-cost IoT infrastructures to further enhance the virtual learning experience and improve smart classroom functionalities in developing countries.

#### 3. Methodology

The IoT-based seat allotment was developed using a smart application. Arduino Uno Wi-Fi Rev2 board are connected to the Firebase server, and then there were connections of load sensors and devices. The system was used to implement a smart classroom that enables seat allotment and de-allocation. An application with a user interface was used to control the devices and commands sent from the application to the Firebase server through the Wi-Fi. The application has an interface that allows the admin users to allocate seats to a particular set of users using a sorting algorithm, such that, two students cannot possess the same seat at the same time. Radio Frequency Identification (RFID) is a method of identifying persons or items by using radio waves. This is a gadget that takes messages from a wireless device or "tag" without establishing physical contact or requiring a line of sight from a remote [46]. The hardware was connected with RFID sensors and a load sensor to detect whether a seat allocated to a student is occupied at a particular point in time by that student, and data is transferred to the cloud/server in real-time. Every student would have to be found in the database using a User ID (UID), which would contain a pre-registered number of students as regards the available number of seats entered into the database. The architecture as shown in Figure 1 is divided into two phases which are the Seat Records and Information Management phase can be labeled the backend of the system, while the Information service phase can be labeled the frontend of the architecture. In the backend, RFID tags were used to authenticate users, and such information is parsed using the Arduino Uno Rev 2, which is connected to a Wi-Fi module referred to as 8266. Information from the load cells is transferred through the Arduino's 8266 module to the Cloud Server and Firebase and information is stored. In the Frontend, allotment takes place after similar authentication as done in the backend, and the information as to a vacant, un-allotted, or allotted is displayed on the mobile application.

The Arduino Uno Wi-Fi Rev2 runs on the ESP8266 Wi-Fi. This architecture was designed for the user end. The Table 1: Summary of the existing work

S/N	Author	Methodology	Strength	Limitation
1.	Inamdar [36]	Students Seating Ar- rangement (SSA) and Supervision Duties Allo- cation (SDA) Algorithms	Allocation of seating ar- rangement and supervi- sion duties. Arranging students with a different subject on a bench	The system lacks an in- telligent mechanism tha allows students to moni- tor their seats.
2.	Acharyya [37]	Music Inspired Harmony Search Algorithm	The method helped to separate seats for stu- dents offering the same subject	Constraints, when sea number is larger than th number of students, wer not considered
3	Keerthi [38]	Web-based Application	Solved the problem of exam hall clash	Lack of allocation of sea numbers and monitoring
4	Adetona [39]	web-based application using a Graph search algorithm	The pairing of each stu- dent to individual courses was solved	Seat numbers cannot b accessed by students re motely
5	Chaki & Anir- ban [40]	Seat allocation algorithm	Solved the problem of exam seating arrange- ment 4	The system does not provide the optimum result for the worst case
6	Mhamane & Shriram [41]	QR Code	The vacant seat of the unavailable passengers is allocated to the waiting passengers. The method helps to solve the prob- lem of waiting time.	The seat number cannot be monitored remotely.
7	Singh S. <i>et al</i> ., [42]	Concentrated on how dif- ferent strategies are uti- lized to complete assign- ments.	Methods are employed to reduce the system's cost.	Due to incorrect assign ment, some methods ar not optimized.
8	SL & Sam- sudeen [43]	RFID was combined alongside GPS technol- ogy.	This method gives data for forecast- ing,congestion detection, travel route planning, and modeling in the future.	The system is operate manually.
9	Menon <i>et al.</i> [44]	The bus's unoccupied seats were calculated using sensors at the entry and exit points.	IoT was used to forecast real-time traffic on roads.	Installation of expensiv IoT-enabled component raises system costs.
10	Nagadapally et al. [45]	Passengers' waiting time is reduced by combining GPS monitoring with a mobile application to ob- tain the actual location of the bus on a map.	Shows the actual position of the bus.	This method will not of fer a precise result in there is a shortage of dat in the mobile device, and it only works with certain variants of Android and iOS.

application requires student's signup at the beginning which is for one time. Mandatory fields include the matric number, email address, and password. This information is stored in the static database and information can only be retrieved with details matching that user. The android application was used to control the hardware which is developed using Java programming language while Arduino programming language scripting is used to communicate with the Arduino Uno Wi-Fi Rev2. The designed algorithms for this system are robust and scalable, it also has a low communication complexity, meaning there is a low number of sent messages within the network. The procedure for Registration is presented in Algorithm 1.

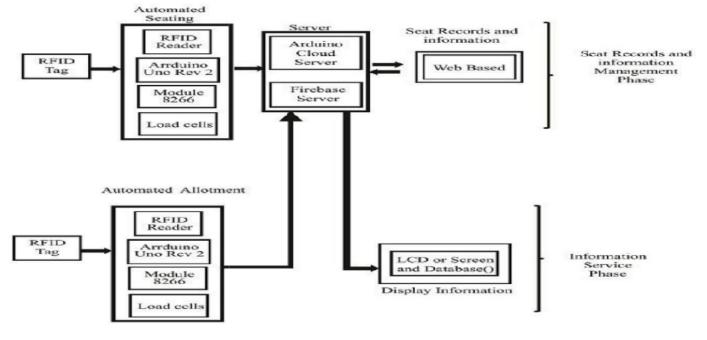


Figure 1: Architecture of IoT connection

#### Algorithm 1: Registration on Application

Input: U  $\rightarrow$  User Id, P  $\rightarrow$  Password, E  $\rightarrow$  Email, Se  $\rightarrow$ Secret answer Procedure: 1, START 2, ForU != Ø&& P!= u && E != Ø&& Se != Ø DO 2, database ().update 3, DISPLAY 'registration success'

4, END FOR

5, **Begin** registration-process

```
6, {

7, If (U == Ø&& P == Ø&& E == Ø&& Se!-= Ø,)

8, {

9, DISPLAY 'enter all fields'

10, }

11, End registration-process

12, STOP

Output: DISPLAY
```

Line 1 initiates the algorithm; the registration algorithm requests certain inputs for the system to initiate registration. The inputs in this section must be completed for the registration to finalize. Line 2 checks to see that the required input fields are filled. If they are filled, the inputs are then stored in the database using a database update function and the registration is complete. If fields are empty, line 9 displays a message that says "enter all fields".

The Login process is presented in Algorithm 2; the database is first initialized in line 1. Line 2 selects user details from the initialized database. The inputs are checked with data in the database for any match. If there is a match, a message "login successful" is thrown, then the landing page where activities can be carried out is displayed. A method is initiated called alled session\_begin() to process activities. If there isn't a match in the database, a message with wrong details is thrown.

The operations on the application is presented in Algorithm The Begin Session-process must be initialized before 3. operation can be carried out on the application. There are two options to choose among the operations to be carried out. Line 3 states if a user selects "ALLOCATE", then the database () is initiated to be searched and fetches data as regards a list of all students, and seat numbers in the database. Line 8 states that where Student is not equal to a seat, then the user has only the option to allocate an unallotted seat. Whereas line 12 states that if a user selects "DEALLOCATE, database () is initiated to be searched and fetches data as regards the list of all students, and seat numbers in the database and deallocation can occur. The device status is requested through the Dev\_st method represented in Algorithm 4 and line 2 states that if Dev\_st is ON, then Wi-Fi protocol is initiated and communication to Server is established. For as long as the Server is connected, hx711 amplifies data and pushes it to the firebase database.

#### Input: $U \rightarrow User Id, P \rightarrow Password$ Procedure: 1, START 2, SELECT $U_1 \dots \dots U_n$ from database() 3, Begin login-process 4. { 5, For $(U \&\& P \in database ())$ 6. { 7, DISPLAY 'login successful' 8, DISPLAY landing page 9, Begin Session.check() 10. } 11, FOR (U & & $P \notin database()$ ) 12. { 13, DISPLAY 'wrong details' 14, } 15, } 16, STOP

Output: DISPLAY

## 4. Implementation

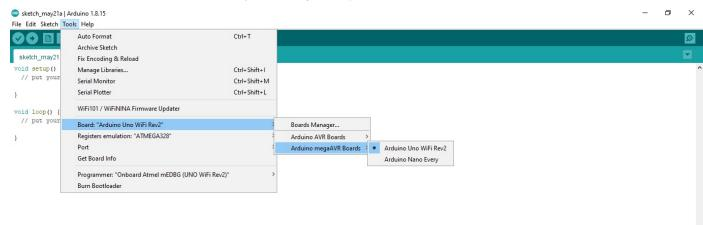
The system was implemented using Arduino Integrated Development Environment, to send and receive signals from the Arduino Uno Rev2 device on twenty seats in a classroom and was evaluated using metrics like time saved (m),  $\cos(\mathbb{N})$ , accuracy, and sensitivity (ms). The arduino IDE provides a service-based based approach to communicating with Arduino devices, in general, using software development. The procedures are written as a set of instructions and services which are then interfaced by a Console Application that calls the services. Each resource resourc in the system has a designated service that exposes its functions to the Console Application to call as required. The resources are RFID Tags, Load Cells, the Arduino board, and the Web Application interface that processes the allotment and de de-allocation. To implement the physical seat allocation system, three procedures are needed to be fulfilled and put into place. The first procedure involves the Arduino Uno Rev2 device and the Arduino IDE. The Arduino Uno Rev2 device was used to communicate between devices over the Internet. To communicate with the Arduino device, it must first be plugged into a computer device that has Arduino IDE installed on it. The Arduino IDE is installed from the Arduino official website. The Arduino IDE version used in the implementation of this work is the Arduino IDE 1.8.1.5 Windows Operating System Version. On loading the application, the first step is to install the Arduino megaATR board as shown in Figure 2 which includes the board used in this implementation; the Arduino Uno Rev2 board. Thereafter, the library that activates the Wi-Fi module (Wi-FiNINA) was installed on the IDE as shown in Figure 3. On complete installation of the board, and the Wi-Fi libraries, the device can then be used without being directly connected to a computer system through its Wi-Fi features. The last step in this procedure is the installation of the firebase and HX711 libraries respectively as shown in Figure 3.

## **Algorithm 3: Operations on Application**

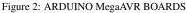
Input: SE	LECT				
Procedure					
1, START					
2, Begin Session-process 3, If (SELECT = "Allocate")					
4, {					
5, Begin Database-search					
	in Database-search				
6, {					
6,	Students list is fetched				
7,	Seat's numbers are fetched				
8,	Where (student !=seat)				
9,	Allocate				
10,	}				
11, en	d database-search				
12, ELSE					
13, {					
14, Beg	gin Database-search				
15,	{				
16,	Students list is fetched				
17,	Seat's numbers are fetched				
18,	Where $(student = seat)$				
19,	Deallocate				
20,	}				
21. end	Database-search				
22, }					
. ,	ession-process				
24, STOP	_				
27,0101					

#### Output: Database() update

Server $\rightarrow$ Firebase, Seat $\rightarrow$ 0, Dev_st $-$ Lcd_st $\rightarrow$ LCD Status <b>Procedure:</b> <b>1, START</b> 2, Select Dev_st() <b>3, Begin</b> Device-connection <b>4,</b> { <b>5, If</b> (Dev_st() = ON) <b>6,</b> { 7, Wifi protocol INIT 8, Connect to Server 9, } 10, <b>For</b> (Server = CONNECTED) 11, { 12, seat = HX711(value).begin 13, seat = 1 $\rightarrow$ firebase().push	i Client,
Procedure:         1, START         2, Select Dev_st()         3, Begin Device-connection         4, {         5, If (Dev_st() = ON)         6, {         7, Wifi protocol INIT         8, Connect to Server         9, }         10, For (Server = CONNECTED)         11, {         12, seat = HX711(value).begin	Device Status
<ol> <li>START</li> <li>Select Dev_st()</li> <li>Begin Device-connection</li> <li>{</li> <li>f (Dev_st() = ON)</li> <li>{</li> <li>Wifi protocol INIT</li> <li>Connect to Server</li> <li>}</li> <li>For (Server = CONNECTED)</li> <li>{</li> <li>seat = HX711(value).begin</li> </ol>	
2, Select Dev_st() 3, Begin Device-connection 4, { 5, If (Dev_st() = ON) 6, { 7, Wifi protocol INIT 8, Connect to Server 9, } 10, For (Server = CONNECTED) 11, { 12, seat = HX711(value).begin	
<ul> <li>3, Begin Device-connection</li> <li>4, {</li> <li>5, If (Dev_st() = ON)</li> <li>6, {</li> <li>7, Wifi protocol INIT</li> <li>8, Connect to Server</li> <li>9, }</li> <li>10, For (Server = CONNECTED)</li> <li>11, {</li> <li>12, seat = HX711(value).begin</li> </ul>	
4, { 5, If (Dev_st() = ON) 6, { 7, Wifi protocol INIT 8, Connect to Server 9, } 10, For (Server = CONNECTED) 11, { 12, seat = HX711(value).begin	
<pre>5, if (Dev_st() = ON) 6, { 7, Wifi protocol INIT 8, Connect to Server 9, } 10, For (Server = CONNECTED) 11, { 12, seat = HX711(value).begin</pre>	
6, { 7, Wifi protocol INIT 8, Connect to Server 9, } 10, <b>For</b> (Server = CONNECTED) 11, { 12, seat = HX711(value).begin	
7, Wifi protocol INIT 8, Connect to Server 9, } 10, <b>For</b> (Server = CONNECTED) 11, { 12, seat = HX711(value).begin	
8, Connect to Server 9, } 10, For (Server = CONNECTED) 11, { 12, seat = HX711(value).begin	
9, } 10, <b>For</b> (Server = CONNECTED) 11, { 12, seat = HX711(value).begin	
10,         For (Server = CONNECTED)           11,         {           12,         seat = HX711(value).begin	
11, { 12, seat = HX711(value).begin	
12, seat = HX711(value).begin	
13, seat = $1 \rightarrow$ firebase().push	
14, lcd_st_green = on	
15, }	
16, }	







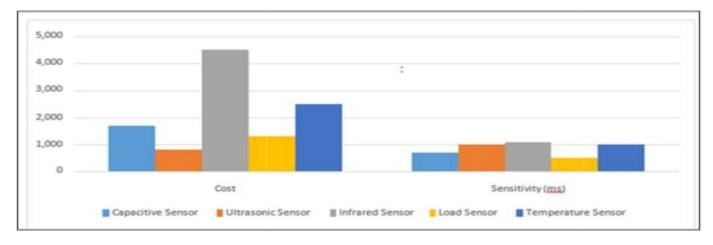


Figure 3: Firebase Library Installation



Figure 4: HX711 Connection

Table 2: Evaluation of Traditional Seat Allotment against IoT Allotment

304

No of the Seat Allot-	Time Taken	Time Taken for IoT
ted	for Traditional	Allotment(M)
	Allotment(M)	
1	1	0.5
2	2.5	1
5	4	2

The HX711 library ensures that the Arduino board can amplify the readings gotten from the load cells, while the Arduino

٥ × COM3 \_ load Send 19:59:55.873 -> Load\_cell output val: 47.88 19:59:55.973 -> Load\_cell output val: 47.96 19:59:56.020 -> Load\_cell output val: 47.25 19:59:56.121 -> Load\_cell output val: 46.15 19:59:56.221 -> Load\_cell output val: 45.28 19:59:56.321 -> Load\_cell output val: 43.93 19:59:56.422 -> Load\_cell output val: 42.54 19:59:56.512 -> Load\_cell output val: 40.87 19:59:56.607 -> Load\_cell output val: 40.25 19:59:56:652 -> Load\_cell output val: 40.28
19:59:56:776 -> Load\_cell output val: 40.48
19:59:56:877 -> Load\_cell output val: 40.47 19:59:56.977 -> Load\_cell output val: 40.47 19:59:57.077 -> Load\_cell output val: 40.09 19:59:57.177 -> Load\_cell output val: 39.24 19:59:57.277 -> Load\_cell output val: 37.38 19:59:57.378 -> Load\_cell output val: 35.76 19:59:57.478 -> Load\_cell output val: 34.14 19:59:57.525 -> Load\_cell output val: 32.56 19:59:57.625 -> Load\_cell output val: 31.26 19:59:57.726 -> Load\_cell output val: 30.25 19:59:57.810 -> Load\_cell output val: 29.30 19:59:57.942 -> Load\_cell output val: 28.46 19:59:58.027 -> Load\_cell output val: 27.96 19:59:58.127 -> Load\_cell output val: 27.14 19:59:58.180 -> Load\_cell output val: 25.70 19:59:58.281 -> Load\_cell output val: 24.27 19:55:58:381 -> Load\_cell output val: 22.81 19:55:58:58:462 -> Load\_cell output val: 20.80 19:55:58:58 -> Load\_cell output val: 14.79 19:55:58:58:65 -> Load\_cell output val: 12.42 19:59:58.785 -> Load\_cell output val: 10.28 19:59:58.885 -> Load\_cell output val: 8.43 19:59:58.932 -> Load\_cell output val: 6.81 19:59:59.032 -> Load\_cell output val: 5.30 19:59:59.133 -> Load\_cell output val: 3.91 19:59:59.233 -> Load\_cell output val: 2.44 19:59:59.333 -> Load\_cell output val: 0.85 19:59:59.434 -> Load cell output val: -0.81 19:59:59.534 -> Load\_cell output val: -2.43 19:59:59.634 -> Load\_cell output val: -4.02 19:59:59.688 -> Load\_cell output val: -5.46 Autoscroll Show timestamp Newline ~ 57600 baud ~ Clear output

#### Figure 5: HX711 Output

🎽 Seat Allotment – Firebase consol 🗙 🍐 Sea	t Allotment – Firebase consol 🗙 🕂			-	٥	×
$\leftarrow$ $\rightarrow$ $\circlearrowright$ $\land$ https://console.f	irebase.google.com/project/seat-allotment/database/seat-allotment-default-rtdb/data	坛	∱≡	Ē		
👌 Firebase 🛛 🛛 Sea	t Allotment 👻	G	o to doo	cs 🌲	s	Î
♠ Project Overview	ealtime Database				?	
Build	a Rules Backups Usage					. [
Authentication						
😞 Firestore Database	https://seat-allotment-default-rtdb.firebaseio.com/	Đ	Э	:		
🚍 Realtime Database			-			
🛌 Storage	seat-allotment-default-rtdb					
S Hosting	— Data: 47.88			- 1		
() Functions	— Data1: 47.96			- 1		
🕁 Machine Learning	Data10: 40.48			- 1		
	— Data11: 40.47			- 1		
Release & Monitor	— Data12: 40.47			- 1		
Crashlytics, Performance, Test La	— Data13: 40.09			- 1		
	— Data14: 39.24			- 1		
Analytics	— Data15: 37.38			- 1		
	— Data2: 47.25					
Extensions	Data3: 46.15					
Spark	Data4: 45.28 Data5: 43.93					
Spark Upgrade Free \$0/month	— Data6: 43.93					
<	Database location: United States (us-central1)			•		•

Figure 6: Firebase Cloud Server connection

firebase library for Wi-FiNINA allows the Arduino board to communicate with the firebase cloud server, sending and

receiving data. The second procedure involves the hardware implementation and setup of the devices used for this project.

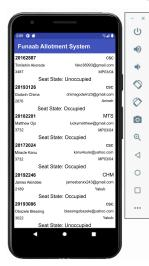


Figure 7: Allotted Seats and their states

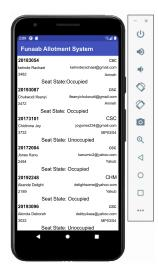


Figure 8: Allotted Seats and their states

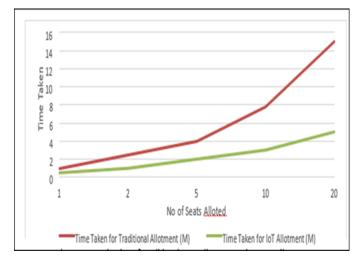


Figure 9: Evaluation of Traditional Seat Allotment against IOT Allotment

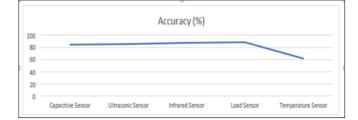


Figure 10: Sensor Comparison by Accuracy

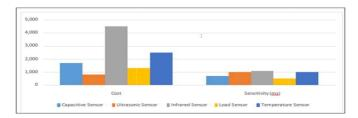


Figure 11: Sensor Comparison by Cost and Sensitivity

Table 3: Sensor Comparison by the accuracy

Sensors	Accuracy (%)	
Capacitive Sensor	85	
Ultrasonic Sensor	86	
Infrared Sensor	88	
Load Sensor	89	
Temperature Sensor	62	

Table 4: Sensor Comparison by cost and sensitivity

Sensors	Cost	Sensitivity (ms)
Capacitive Sensor	1,700	700
Ultrasonic Sensor	800	1,000
Infrared Sensor	4,500	1,100
Load Sensor	1,300	500
Temperature Sensor	2,500	1,000

The Arduino board is powered on, using a 12Volts power adapter which is plugged into a power outlet, as shown in Figure 4. After powering up the board, RFIDs and load cells are attached to the seats and powered using a direct current from the power source. The load cells are connected to the HX711 amplifier in the order of Red: E+, Black: E-, White: A-, and Green: A+. The white wire connects to the digital Pwm 2, and the green wire connects to the digital Pwm 3 on the board. This connection had to be precise, else the board would not be able to read the values from the HX711 amplifier. After a student is authenticated and occupied the seat, the 20kg load cells collected readings and sent them to the Arduino board, which was then stored in the firebase cloud server.

The load cells also determined when exactly the student stood up from the allotted seat and sent the readings to the Arduino board. The last procedure works with the application that implements the changes to the state of the seat. The application works with an SQLite database of a pool of formulated student names. The admin user then allocates seats to particular students and then deallocates seats. The application is connected to the firebase cloud server; this is the same cloud server and database to which the Arduino device sends its readings, through its Wi-Fi functionality. When a seat is allocated, the student uses the RFID tag to bypass authentication, and the Arduino signals the application that the seat has been occupied. If the students don't pass the authentication, the Arduino signals the application and the seat can be red-flagged by the admin user. The user could also deallocate a seat. Any deallocated seat would also be red-flagged if the load cell reads anything. The application serves as a means for a non-tech non individual to be able to communicate with the Arduino, give instructions and signal the device comfortably.

Another section of the application is the student user. The student user is allowed to create an account after which they can then be allotted seats on the application. Information from this section is stored in an SQLite database and can be retrieved by the Admin user to carry out operations on it. Figure 5 depicts the output of the HX711 Output. Figure 6 shows values acquired from the Load cell, starting from when pressure was put on it to when there was no pressure on it. The output of this can only be viewed using the baud rate of 57600 as shown in the figure. The output gotten from the HX711 amplifier is retrieved in a loop function, hence the recurring output would continue to read. Figures 7 and 8 show the output from the firebase cloud database to the mobile application developed using Android studio. The output is parsed into the application in the backend which then gives a string value of "Occupied" or "Unoccupied". Table 2 depicts the performance of IoT based system against the traditional system.

## 5. Results

The system performance is evaluated to ascertain that this technique is very effective and efficient using two metrics; these are traditional classroom seat allotment and similar sensorbased systems for seat allotments. The traditional classroom seat allotment metric measures the amount of time taken to allot seats in a traditional classroom, compared to the time taken to allot seats under an IoT classroom using the developed system. The time taken for this system to allot seats is considerably low compared to a traditional system. Figure 8 shows the time taken for the allotment of a total of 20 students. The allotment is carried out twice for each sample case of the number of seats and the average time taken is recorded in each case. This shows that the system is fair.

On the other hand, the similar sensor sensor-based systems for seat allotment focused on the cost of the sensor, sens sensitivity, and accuracy and then, compare with similar systems. It is seen that the system performed excellently in most comparisons being carried out under this metric. Tables 3 and 4, and Figures 9 and 10 show the comparisons between capacitive sensors. It shows that the chances of error are quite low which signifies that the system is good. This sensor uses electric currents to check if a seat is occupied, Ultrasonic Sensors measure distance and objects in their surroundings using ultrasonic waves reflected from objects in their surroundings, Infrared sensors use optoelectronic components with spectral sensitivity to detect things in its surrounding, load sensors which uses displacements of seat position using mass, and temperature sensors which measure the temperature change in the environment to determine if the seat is occupied. Furthermore, Figure 11 shows the graphical implementation of the analysis between sensors in terms of their cost and sensitivity.

The empirical analysis revealed that the IoT seat allotment implemented using a load cell is highly recommendable and gives optimal results as well as a reasonable choice for a largescale implementation compared to other research and systems similar to this work. Generally, it is concluded that the system is not expensive, is accurate, and is highly sensitive to response and change in its environment.

# 6. Conclusion

This research focused on using IoT devices to better improve overall seat allotment in a classroom, which saved time, improved accuracy, served as a means of security, as well as elevation of general classroom awareness. Seats were allocated and deallocated successfully through sensors connected to the seats. The connection of devices over wireless networks is indeed the next generation of computing as it becomes more seamless over time. IoT can help enhance classroom instruction by saving time, improving techniques and methods of learning, and saving costs. It was discovered through this project that a group of devices connected over a network framework using the Arduino Uno as a basis, can be used to develop a smart seat allotment platform for classroom settings. Classroom performance metrics improved with the inculcation of technology into the learning environment. The key idea is to take away manual allotment and save time and resources by being able to automatically allot seats even without being physically present with the seats or students in this view. Resource reciprocation is also carried out by the database networks which help ensure that the admin continues to get data, changes in data, and their requests are being carried out. The Seat-Solution Algorithm is implemented on Arduino IDE using C++, and Java for mobile applications. The results of prototype testing and deployment revealed that the proposed seat allotment solution can improve Google classroom or other smart classroom facilities by assigning virtual seats for each candidate which will automatically update student attendance, keep a record of their activities in the virtual classroom, and provides an atmosphere close to the real classroom experience. Furthermore, the seat allotment solution is also suitable for automatically allocating seats for students in physical examinations, especially for large classes. The Seat-Solution algorithm can be improved upon by introducing other means of connection like Infrared connections and Bluetooth. Though these means are not necessarily faster or more versatile than the Wi-Fi connection used in this project, it allows a user to be able to decide what connection module they would prefer, and could also be expanded to cover more devices in the classroom environment like fans, smart boards, and other electrical devices, to further automate the classroom environment.

## References

- A. H. Payberah, H. Kavalionak, V. Kumaresan, A. Montresor, A. & S.C. Haridi. "Cloud-assisted P2P live streaming", IEEE 12th International Conference on Peer-to-Peer Computing. (2012) 79.
- R. H. Pupsita, & D. Rohedi. "The Impact of Internet use for students". IOP Conference Series: Materials Science and Engineering 306 (2018) 012106.
- [3] P. K. Paul, & M. K. Ghose. "Cloud computing: possibilities, challenges and opportunities with special reference to its emerging need in the academic and working area of Information Science". Procedia Engineering 38 (2012) 2222.
- [4] Q. Zhang, L. Cheng, & R. Boutaba, R. "Cloud computing: state-of-theart and research challenges". Journal of Internet Service Application 1 (2010) 7.
- [5] G. AlFarsi, M. Ghaliya, J. Jasiya, M. T. Ragad, I. Sohail, A. Abir, A. Maryam, & S. Hidayah "Mobile application system supported BUC students' services and learning". International Journal of Interactive Mobile Technologies 14 (2020) 79.
- [6] M. Domb. "Smart home systems based on Internet of Things". Internet of Things (IoT) for Automated and Smart Applications, IntechOpen (2019).
- [7] A. Atabekov, M. Starosielsky, D. Lo & J. He. "Internet of Things-based temperature tracking system". IEEE 39th Annual Computer Software and Applications Conference 3 (2015) 493.
- [8] C. Feng, & B. Li. "On large-scale peer-to-peer streaming systems with network coding". Proceedings of the 16th ACM International Conference on Multimedia (2008) 269.
- [9] Z. Zhou., Y. Ma, & M. Bai. "Development of artificial intelligence in education in China in smart education era - An interpretation and enlightenment of preparing for the future of artificial intelligence". E-education Research 38 (2017) 123.
- [10] M. A. Sadeeq, & S. Zeebaree. "Energy management for the Internet of Things via distributed systems". Journal of Applied Science and Technology Trends 2 (2021) 59.
- [11] H. Boyes, B. Hallaq, J. Cunningham, & T. Watson. "The industrial Internet of Things (IIoT): An analysis framework". Computers in Industry 101 (2018) 1
- [12] P. Hidas. "Modelling vehicle interactions in microscopic simulation of merging and weaving". Transportation Research Part C: Emerging Technologies 13 (2005) 37.
- [13] E. Ani, N. Patrick, & B. Onyancha. "Perceived effect of accessibility and utilization of electronic resources on productivity of academic Staff in selected Nigerian Universities". SAGE Open. 5 (2015), doi: 10.1177/2158244015607582.
- [14] Y. D. Iren, B. Aysolmaz, & H. Reijers. "Detecting role inconsistencies in process models. 27th European Conference on Information Systems. (2019).
- [15] S. Kamane, A. Bhoyar, S. Kulsange, S. Gajbe, & S. Patil. "Smart classroom automation system using Arduino and IoT". International Journal of Research and Analytical Reviews 7 (2020) 315.
- [16] K. Ashton. "That 'Internet of Things' thing.", RFID journal 22 (2009) 97.
- [17] A. A. Kumbhar, K. S. Wanjara, D. H. Trivedi, A. U. Khairatkar & D. Sharma. "Automated attendance monitoring system using Android platform". International Journal of Current Engineering and Technology 4 (2014) 1096.
- [18] R. Nai. "The design of a smart classroom for modern college English teaching under the Internet of Things", PloS One 17 (2022) e0264176.
- [19] J. Fang, J. Hu, J. Wei, T. Liu, & B. Wang. "An efficient resource allocation strategy for edge-computing based environmental monitoring system", Sensors 20 (2020) 6125.
- [20] Y. Geng, & C. G. Cassandras. "New smart parking system based on resource allocation and reservations". IEEE Transactions on Intelligent Transportation Systems 14 (2013) 1129.
- [21] S. Zahoor, & R. N. Mir. (2021). Resource management in pervasive Internet of Things: A survey. Journal of King Saud University-Computer and Information Sciences 33 (2021) 921.

- [22] D. Kavitha, & A. Chinnasamy. "AI integration in data-driven decision making for resource management in the Internet of Things (IoT): A Survey". 10th International Conference on Internet of Everything, Microwave Engineering, Communication and Networks (2021) 1.
- [23] M. Bali, A. Tari, A. Almutawakel, & O. Kazar. "Smart design for resources allocation in IoT application service based on multi-agent system and CSP". Informatica 44 (2020) 373.
- [24] D. Assante, M. Castro, I. Hamburg, & S. Martin. "The use of cloud computing in SMEs". Procedia Computer Science 83 (2016) 1207.
- [25] N. Malik & V.K. Shanwal. "A comparative study of traditional and smart classrooms in relation to their creativity and academic achievement". Integrated Journal of Social Sciences 4 (2017) 15.
- [26] M. Kwet & P. Prinsloo. The ?smart classroom: a new frontier in the age of the smart-university. Teaching in Higher Education 25 (2020) 510.
- [27] C. Cheng, T. Jiang, & Q. Zhang. TESLA-based homomorphic MAC for authentication in P2P system for live streaming with network coding. IEEE Journal on Selected Areas in Communications **31** (2013) 291.
- [28] Y. Kim, T. Soyata, & R. F. Behnagh. "Towards emotionally aware AI smart classroom: Current issues and directions for engineering and education". IEEE Access 6 (2018) 5308.
- [29] R. M. Tawafak, A. Romli, S. I. Malik, M. Shakir, & G. A. Farsi. "A systematic review of personalized learning: Comparison between e-Learning and learning by coursework program in Oman". International Journal of Emerging Technologies in Learning 14 (2019) 93.
- [30] B. Li, & S. C. Kong. "Technology intelligence of the smart learning environment: A content analysis of publications in the past decade". 18th Global Chinese Conference on Computers in Education (2014)
- [31] J. Arshad, M. A.Azad, M. M. Abdeltaif, & K. Salah. An intrusion detection framework for energy constrained IoT devices. Mechanical Systems and Signal Processing 136 (2020) 106436.
- [32] L. Atzori, A. Iera, & G. Morabito. "The Internet of Things: A survey". Computer Networks 54 (2010) 2787.
- [33] L. Aversano, M. L. Bernardi, M. Cimitile, & R. Pecori. "A systematic review on deep learning approaches for IoT security". Computer Science Review. 40 (2021) 100389.
- [34] M. A. Khan, & K. Salah. "IoT security: Review, blockchain solutions, and open challenges". Future Generation Computer Systems 82 (2018) 395.
- [35] E. Zeide. "The structural consequences of big data-driven education", Big Data. 5 (2017) 164.
- [36] A. Inamdar, A. Gangar, A. Gupta, & V. Shrivastava. "Automatic exam seating & teacher duty allocation system". Second International Conference on Inventive Communication and Computational Technologies (2018) 1302.
- [37] A. Acharyya, A. Losalka, P. S. Gupta, G. Panda. "Development of an automated examination seating arrangement generation system using musicinspired harmony search algorithm". Proceedings of the International Conference on Soft Computing for Problem Solving, Springer, India (2012) 301.
- [38] K. Keerthi, V. Sai, C. Sowmithri, K. Chiathanya, L. Divya, & S. Achyutha. "Exam seating arrangement system". A Journal of Composition Theory 14 (2021) 135.
- [39] S. Adetona, E. Hassan, R. Salawu, & S. Omolola. "The development of a web-based application of examination seating arrangement for student". ABUAD Journal of Engineering Research and Development 3 (2020) 23.
- [40] P. K. Chaki, & S. Anirban. (2016, March). "Algorithm for an efficient seating plan for a centralized exam system". International Conference on Computational Techniques in Information and Communication Technologies, IEEE (2016) 320.
- [41] S. Mhamane, & P. Shriram. "Digirail The digital railway system and dynamic seat allocation". 2nd International Conference on IoT in Social, Mobile, Analytics, and Cloud, IEEE (2018) 384.
- [42] S. Singh, G. C. Dubey, & R. Shrivastava. "A comparative analysis of assignment problem". IOSR Journal of Engineering 2 (2012) 1.
- [43] A. H. SL, & S. N. Samsudeen. "Real time bus tracking and scheduling system using wireless sensor and mobile technology". Journal of Information Systems and Information Technology 1 (2016) 18.
- [44] A. Menon, R. Sinha, D. Ediga, & S. Iyer. "Implementation of the Internet of Things in the bus transport system of Singapore". Asian Journal of Engineering Research 1 (2013) 8.
- [45] A. S. R. Nagadapally, B. B. Krishnaswamy, C. A. R. Shettap, D. D.

Prathika, & E. R. Lee. "A step ahead to connect your bus-with GPS". Proceedings of the International Conference on Software Engineering Research and Practice (2015) 171.

[46] S. M. Shahid, "Use of RFID technology in libraries: A new approach

to circulation, tracking, inventorying, and security of library materials", Library Philosophy and Practice  ${\bf 8}$  (2005) 1.