

Vol. 19, No. 1, May 2022, pp. 8-14

p-ISSN 1693-5683; e-ISSN 2527-7146

**Research Article** 

# Drug Utilization 90% Profile of Antibiotics Use during the Period of 2013 – 2017 at a Private Teaching Hospital in Yogyakarta

## Saepudin<sup>1,2\*</sup>, Cinthia Sendysagita<sup>1</sup>, Endang Yuniarti<sup>3</sup>

<sup>1</sup>Department of Pharmacy, Universitas Islam Indonesia, Yogyakarta - Indonesia 55581 <sup>2</sup>Drug Utilization Research Center, Universitas Islam Indonesia, Yogyakarta – Indonesia 55581 <sup>3</sup>PKU Muhammadiyah Hospital of Yogyakarta, Yogyakarta 55122

doi	https://doi.org/10.24071/jpsc.003061
-----	--------------------------------------

J. Pharm. Sci. Community, 2022, 19(1), 8-14

Article Info	ABSTRACT
Received: 28-01-2021	Evaluation of antibiotics use plays an important role in antimicrobial
Revised: 31-03-2021	stewardship programs to support the rational use of antibiotics at all
Accepted: 22-04-2021	healthcare facilities. This study aimed to describe the profile of drug
	utilization 90% (DU90%) of antibiotics use for hospitalized patients at
*Corresponding author:	a private teaching hospital in Yogyakarta over period of 2013 – 2017.
Saepudin	Aggregate data of all systemic antibiotics having an anatomic
email: saepudin@uii.ac.id	therapeutic chemical (ATC) code and used for hospitalized patients
	during 2013 – 2017 were included in this study. Quantity of antibiotics
Keywords:	use was expressed in defined daily dose (DDD) and final quantity was
Anatomic therapeutic	expressed in DDD/100 bed days. DU90% profile was obtained by
chemical/defined daily	calculating the cumulative use of antibiotics from the highest to the
dose; antibiotics; drug	lowest percentage. There were 44 antibiotic agents used each year over
utilization90%	the period of 2013 – 2017. However, there were only 10 – 12 agents
	within the DU90% segment. Cephalosporins group was identified as
	the most used antibiotics consistently over the period and the top three
	antibiotics that were consistently prescribed were: ceftriaxone,
	levofloxacin, and cefixime. It can be concluded that only about a quarter
	of the total antibiotic agents used in hospitals are within the DU90%
	segment and those antibiotic agents are relatively consistent,
	especially for the top three of the highest used antibiotics.

## INTRODUCTION

The development of bacterial resistance to antibiotics is one of the major problems in the health sector faced by all countries worldwide (Shallcross et al., 2015). Given the urgency for serious action to tackle the growing problem of World antibiotics resistance, the Health Organization (WHO) has compiled recommendations on global action plans to be implemented in all countries at all levels of healthcare facilities (WHO, 2015). Optimizing the use of antibiotics in infection management is one of those recommendations and is also one of the pillars in the implementation of antibiotic stewardship recommended by various research centers and policy makers related to infectious diseases (Barlam et al., 2016; Dyar et al., 2017; WHO, 2015).

One of the important activities to optimize the use of antibiotics is continuous evaluation quantitatively and qualitatively both to determine the profile and quality of antibiotics use (WHO, 2015). Results from those evaluations further considered for can he policy improvement on the use of antibiotics in healthcare facilities to increase the rationality of antibiotics use. Pharmacists and hospital pharmacy departments play an important role as one of the pillars in the implementation of antimicrobial stewardship policies to increase effectiveness and minimize the adverse effects of antibiotics (Gallagher et al., 2018; Wang et al., 2019).

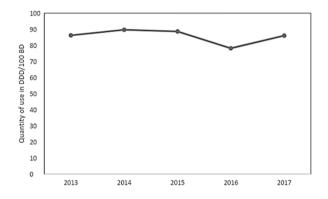
In conducting quantitative drug use evaluation at various levels of healthcare facilities, the WHO recommends the use of anatomical therapeutic chemical/defined daily dose (ATC/DDD) with the aim that the results from the evaluation can be compared among healthcare facilities, regions, and even among countries globally (Sözen *et al.*, 2013). To assess the profiles of drug use, the ATC/DDD method is usually combined with other methods, including the drug utilization 90% (DU90%) method which has been shown to be a good method to assess the profile of drug use (Bergman *et al.*, 1998).

This study was conducted with the aim of describing the profile of antibiotic use for hospitalized patients at a private teaching hospital in Yogyakarta with the main focus on the antibiotic agents used and their quantity of use. The quantity of antibiotic use in this study was calculated in DDD units and the profile focused on the DU90% profile which describes a list of antibiotics in which the quantity of use is within the 90% segment of cumulative use.

#### **METHODS**

This study collected data from the hospital pharmacy department (HPD) of one of the private teaching hospitals in Yogyakarta and has received a research permit with number 0564/PI.24.2/III/2018. This descriptive study used retrospective aggregate data on antibiotics use for all hospitalized patients during the period 2013 - 2017. All systemic antibiotics having ATC code and coded with J01 in the ATC classification system were included in this study. This study also collected data from the medical record department (MRD) to obtain the number of hospitalized patients and the average length of stay each year during the study period.

Antibiotic-related data collected from HPD included the name of the antibiotic agents, dosage form and dosage strength, and the quantity of use each year during the study period. The quantity of use of each antibiotic was then calculated in DDD units by dividing the total use of each antibiotic in grams by the definitive DDD obtained from the WHO website page (WHO Collaborating Centre for Drug Statistics Methodology, 2021). The final unit used to express the quantity of antibiotic use in this study is DDD/100 bed days (DDD/100 BD) as a unit commonly used to express the quantity of drug use for hospitalized patients. To obtain a DU90% profile of antibiotic use per year, the quantity of each antibiotic is converted into a percentage by dividing the quantity of each antibiotic by the total quantity of all antibiotics used over the year. All antibiotics were then sorted according to the percentage of use from the highest to the lowest and a DU90% was obtained by looking at the list of antibiotics which quantity of use was in the 90% segment of cumulative use. The R<sup>2</sup> values that resulted from linear regression were used to identify antibiotic agents showing consistent increase or decrease in terms of utilization during the study period.

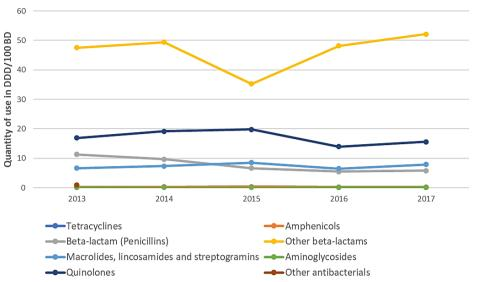


**Figure 1.** Total quantity of antibiotics used at the hospital each year over five-year-period of 2013 – 2017

**Table 1.** Numbers of antibiotics agents used at the hospital based on pharmacological subgroup according to ATC classification system

classification sy	stem		
ATC Code	Pharmacological subgroup	Number of antibiotics agents	
(3 <sup>rd</sup> level)	(4 <sup>th</sup> level in ATC classification)	used in the hospital	
J01A	Tetracyclines	1	
J01B	Amphenicols	2	
J01C	Beta-lactam (Penicillins)	6	
J01D	Other beta-lactams	15	
J01F	Macrolides, lincosamides and streptogramins	7	
J01G	Aminoglycosides	4	
J01M	Quinolones	5	
J01X	Other antibacterials	4	
Total of antib	iotic agents used in the hospital	44	

ATC, anatomic therapeutic chemical.



**Figure 2.** Quantity of antibiotic use at the hospital expressed in DDD/100BD during the period 2013-2017 based on pharmacological group according to ATC classification system

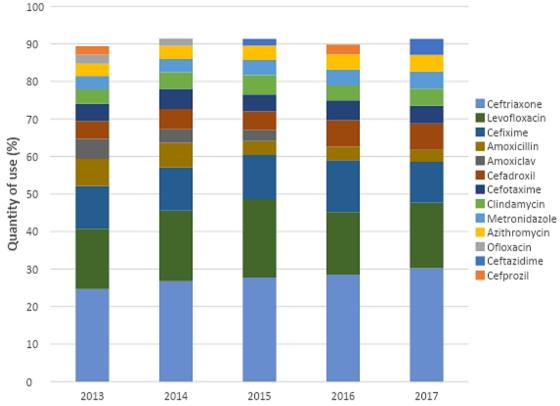


Figure 3. DU90% profiles of antibiotics use at the hospital each year during the period of 2013-2017

### **RESULTS AND DISCUSSION**

This study found that there were 44 antibiotic agents used for hospitalized patients at the hospital based on the generic name of the antibiotics. Table 1 lists the number of antibiotic agents used at the hospital based on pharmacological subgroups following the ATC classification system in which 8 pharmacological subgroups of antibiotics were used. Antibiotic agents from other beta-lactams subgroups which include cephalosporins, monobactam and carbapenem are the most used antibiotics during the study period of 2013-2017. Fourteen out of 15 antibiotic agents within other beta-lactams subgroups used in the hospital are cephalosporins, consisting of the first, second and third generation of cephalosporins. Among the cephalosporins found in this study, the third generation cephalosporins were the most widely used (57%). While the level of bacterial resistance to antibiotics from the third generation cephalosporins is reported to be increasing worldwide due to the extensive development of extended spectrum betalactamase-producing bacteria, those antibiotics are still the most widely used antibiotics in hospitals for the treatment of various infections until now (Kim et al., 2020; Plüss-Suard et al., 2011; Qu et al., 2018).

Patterns of infectious diseases and policies on antibiotics can influence the selection of classes and types of antibiotics used in hospitals. Figure 1 depicts the total quantity of antibiotics use each year during the study period of 2013 -2017. Overall, the total quantity of antibiotics used each year during the study period is relatively constant with average of 83.75 DDD/100 BD which is much higher when compared to the results from studies in hospitals in China, but slightly lower when compared to the results of similar studies in Korea (Kim et al., 2020; Qu et al., 2018; Versporten et al., 2018). Meanwhile, Figure 2 indicates the quantity of antibiotics used based on pharmacological subgroup showing that in addition to being the most used based on the number of antibiotic agents within the subgroup, other beta-lactams antibiotics also become the subgroup that consistently used with highest quantity each year during the study period with average use of close to 50 DDD/100BD. Of the total quantity of cephalosporin antibiotics, 57% are third generation cephalosporins consisting of cefotaxime, ceftazidime, ceftriaxone, ceftizoxime, cefixime, cefoperazone and cefditoren. The cephalosporin antibiotics as the most widely used antibiotic have been reported by many studies both in Indonesia and in other countries (Versporten *et al.*, 2018).

Following the subgroup of other betalactams, quinolone subgroup is also consistently ranked second in terms of quantity with an average quantity of use of 17 DDD/100BD. There are 5 antibiotic agents within the quinolone subgroup used at the hospital in which levofloxacin is the most widely used. Antibiotic subgroups other than the other beta-lactams and quinolones were used with a significantly low quantity of use with an average annual use of less than 5 DDD/100BD with the lowest quantity of antibiotics used were from the aminoglycoside subgroup. Vancomycin is the only antibiotic in the glycopeptide class that was used and its very low use compared to other antibiotics can be understood because vancomycin is an antibiotic whose use is very limited in order to maintain its effectiveness in overcoming infections caused by Methicillin Resistant Staphylococcus aureus (MRSA) bacteria (Álvarez et al., 2016).

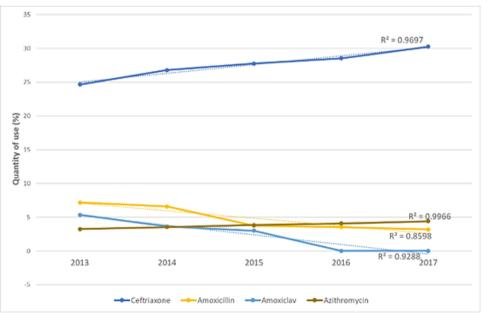


Figure 4. Antibiotics agents with consistent increase or decrease over the five-year-period of 2013 – 2017

DU90% profiles of antibiotics use each year during the study period are shown in Figure 3 which shows that although there are 44 antibiotic agents used in the hospital, only 10-12 out of those 44 agents have the quantity of use within the area of 90% of use. These data mean that around 70% of the antibiotic agents were used within the rest of the 10% quantity. Apart from being remarkable as a clinical review, these profiles can also be reviewed in more depth from the administration and management aspects to evaluate the efficiency and effectiveness of drug management.

Figure 3 also shows that ceftriaxone. levofloxacin and cefixime consistently were the three highest used antibiotics each year during the period of 2013-2017. Results from this study are almost the same as the results of other studies related to the use of antibiotics which also found ceftriaxone to be the most widely used antibiotic in hospitals (Kim et al., 2020; Sözen et Ceftriaxone's broad-spectrum al., 2013). antibacterial properties have made it widely chosen as an empirical therapy in the treatment various infections. In addition. of the pharmacokinetic characteristics possessed by ceftriaxone which allow it to be used with a frequency of 1-2 times a day and the availability of quite diverse branded products at affordable prices make ceftriaxone a popular choice (Fauziyah et al., 2011). However, the high use of ceftriaxone should receive more attention in terms of its effectiveness (Krockow et al., 2019) as well as the risk in causing the development of extended spectrum beta lactamases-producing bacteria (Krockow et al., 2019; Paterson et al., 2001).

Levofloxacin and other auinolone antibiotics have also been reported by other studies as being widely used in hospitals (Vu et al., 2019; Yang et al., 2020). Fluoroquinolone antibiotics generally have a broad spectrum and especially levofloxacin has excellent activity against streptococcus bacteria as the main bacteria causing infections in the respiratory tract. Its availability in an oral dosage form with an effectiveness almost equivalent to that of third generation cephalosporins also makes fluoroquinolone antibiotics used widely (Cheng et al., 2012). However, the use of fluoroquinolone antibiotics also needs to be continuously evaluated given the increasing prevalence of fluoroquinolone resistant Enterobacteriaceae infections (Cheng et al., 2012; Kim et al., 2018; Klein et al., 2018).

Cefixime is the only third generation cephalosporin antibiotic that can be used orally

and has a relatively broad spectrum. Its effectiveness in fighting infection-causing bacteria in the respiratory tract makes cefixime widely used as a follow-up therapy in inpatients who experience respiratory infections and previously received parenteral therapy with third-generation cephalosporin antibiotics (Dreshaj *et al.*, 2011). In addition to respiratory infections, cefixime is also one of the antibiotics of choice for the treatment of infections related to sexually transmitted diseases (Tanvir *et al.*, 2018).

In addition to focusing on DU90% profiles, this study identified antibiotics agents showing significant trends either increased or decreased in use. These trends were identified using  $R^2$ measures resulting from linear regression analysis. Antibiotic agents with  $R^2$  value of 0.8 or higher are considered as having significant trends in this study. Figure 4 shows that the quantity ceftriaxone and azithromycin use tended to increase over the study period with  $R^2$ values of 0.9687 and 0.9966, respectively. In contrast, the quantity of use of amoxicillin and amoxiclav tended to decrease during the study period with  $R^2$  value of 0.8598 and 0.9288, respectively.

Results from this study are remarkable and require further follow-up from both the clinical and management points of view. Further research from a clinical point of view is needed to ensure that those antibiotics with a high quantity of use are used rationally and achieve higher benefits in terms of expected therapeutic outcomes compared to the risk of adverse effects and the development of bacterial resistance (Cusini et al., 2010; Davey et al., 2017; Krockow et al., 2019). Further research from the management point of view is very important to ensure that the more antibiotic agents are used, even with very low quantities, they do not reduce the efficiency and effectiveness of the drug management processes.

### CONCLUSIONS

It can be concluded that the DU90% segments of antibiotics over the five years of the study period consisted only of about a quarter of the total antibiotic agents used in the hospital. In addition, the antibiotic agents that are within the DU90% segments are relatively unchanged during the study period between 2013-2017, in which ceftriaxone, levofloxacin and cefixime have consistently been the top three antibiotics with the highest use.

## REFERENCES

- Álvarez, R., Cortés, L. E. L., Molina, J., Cisneros, J. M., and Pachón, J., 2016. Optimizing the clinical use of vancomycin: implications for drug monitoring. *Antimicrobial Agents and Chemotherapy*, *60*(5), 2601–2609.
- Barlam, T. F., Cosgrove, S. E., Abbo, L. M., Macdougall, C., Schuetz, A. N., Septimus, E. J., Srinivasan, A., Dellit, T. H., Falck-Ytter, Y. T., Fishman, N. O., Hamilton, C. W., Jenkins, T. C., Lipsett, P. A., Malani, P. N., May, L. S., Moran, G. J., Neuhauser, M. M., Newland, J. G., Ohl, C. A., ... Trivedi, K. K., 2016. Implementing an antibiotic stewardship program: Guidelines by the Infectious Diseases Society of America and the Society for Healthcare Epidemiology of America. *Clinical Infectious Diseases*, 62(10), e51– e77.
- Bergman, U., Popa, C., Tomson, Y., Wettermark, B., Einarson, T. R., Åberg, H., and Sjöqvist, F., 1998. Drug utilization 90%: a simple method for assessing the quality of drug prescribing. *European Journal of Clinical Pharmacology*, 54(2), 113–118.
- Cheng, A. C., Turnidge, J., Collignon, P., Looke, D., Barton, M., and Gottlieb, T., 2012. Control of fluoroquinolone resistance through successful regulation, Australia. *Emerging Infectious Diseases*, *18*(9), 1453–1460.
- Cusini, A., Rampini, S. K., Bansal, V., Ledergerber, B., Kuster, S. P., Ruef, C., and Weber, R., 2010. Different patterns of inappropriate antimicrobial use in surgical and medical units at a tertiary care hospital in Switzerland: a prevalence survey. *PLoS ONE*, 5(11), 1–8.
- Davey, P., Scott, C. L., Brown, E., Charani, E., Michie, S., Ramsay, C. R., and Marwick, C. A., 2017. Interventions to improve antibiotic prescribing practices for hospital inpatients (updated protocol). *Cochrane Database of Systematic Reviews*, 2017(2).
- Dreshaj, S., Doda-Ejupi, T., Tolaj, I. Q., Mustafa, A., Kabashi, S., Shala, N., Geca, N., Aliu, A., Daka, A., and Basha, N., 2011. Clinical role of cefixime in community-acquired infections. *Prilozi*, *32*(2), 143–155.
- Dyar, O. J., Huttner, B., Schouten, J., and Pulcini, C., 2017. What is antimicrobial stewardship? *Clinical Microbiology and Infection*, 23(11), 793–798.
- Fauziyah, S., Radji, M., and Nurgani, A., 2011. Hubungan penggunaan antibiotika pada terapi empiris dengan kepekaan bakteri di ICU RSUP Fatmawati Jakarta. *Jurnal Farmasi Indonesia*, *5*(3), 150–158.

- Gallagher, J. C., Justo, J. A., Chahine, E. B., Bookstaver, P. B., Scheetz, M., Suda, K. J., Fehrenbacher, L., Klinker, K. P., and MacDougall, C., 2018. Preventing the postantibiotic era by training future pharmacists as antimicrobial stewards. *American Journal of Pharmaceutical Education*, 82(6), 6770.
- Kim, B., Hwang, H., Kim, J., Lee, M. J., and Pai, H., 2020. Ten-year trends in antibiotic usage at a tertiary care hospital in Korea, 2004 to 2013. *Korean Journal of Internal Medicine*, 35(3), 703–713.
- Kim, B., Kim, Y., Hwang, H., Kim, J., Kim, S. W., Bae, I. G., Choi, W. S., Jung, S. I., Jeong, H. W., and Pai, H., 2018. Trends and correlation between antibiotic usage and resistance pattern among hospitalized patients at university hospitals in Korea, 2004 to 2012: A nationwide multicenter study. *Medicine (United States)*, 97(51).
- Klein, E. Y., Boeckel, T. P. Van, Martinez, E. M., Pant, S., Gandra, S., and Levin, S. A., 2018. Global increase and geographic convergence in antibiotic consumption between 2000 and 2015. *Proc Natl Acad Sci* USA, 115(15), 3463–3470.
- Krockow, E. M., Colman, A. M., Chattoe-Brown, E., Jenkins, D. R., Perera, N., Mehtar, S., and Tarrant, C., 2019. Balancing the risks to individual and society: a systematic review and synthesis of qualitative research on antibiotic prescribing behaviour in hospitals. *Journal of Hospital Infection*, 101(4), 428–439.
- Paterson, D. L., Ko, W., Gottberg, A. V. O. N., Casellas, J. M., Mulazimoglu, L., Klugman, K. P., Bonomo, R. A., Rice, L. B., Cormack, J. G. M. C., and Yu, V. L., 2001. Outcome of cephalosporin treatment for serious infections due to apparently susceptible organisms producing extended-spectrum beta-lactamases: implications for the clinical microbiology laboratory. *Journal of Clinical Microbiology*, 39(6), 2206–2212.
- Plüss-Suard, C., Pannatier, A., Kronenberg, A., Mühlemann, K., and Zanetti, G., 2011. Hospital antibiotic consumption in Switzerland: comparison of a multicultural country with Europe. *Journal of Hospital Infection*, 79(2), 166–171.
- Qu, X., Yin, C., Sun, X., Huang, S., Li, C., Dong, P., Lu, X., Zhang, Z., and Yin, A., 2018. Consumption of antibiotics in Chinese public general tertiary hospitals (2011-2014): Trends , pattern changes and regional differences. *PLoS ONE*, 1–17.

- Shallcross, L. J., Howard, S. J., Fowler, T., and Davies, S. C., 2015. Tackling the threat of antimicrobial resistance: From policy to sustainable action. *Philosophical Transactions of the Royal Society B: Biological Sciences*, 370(1670).
- Sözen, H., Gönen, I., Sözen, A., Kutlucan, A., Kalemci, S., and Sahan, M., 2013. Application of ATC/DDD methodology to eveluate of antibiotic use in a general hospital in Turkey. *Annals of Clinical Microbiology and Antimicrobials*, 12(1), 2– 7.
- Tanvir, S. B., Qasim, S. S. Bin, Shariq, A., Najeeb, S., and Shah, A. H., 2018. Systematic review and meta-analysis on efficacy of cefixime for treating gonococcal infections. *International Journal of Health Sciences*, *12*(5), 90–100. http://www.ncbi.nlm.nih.gov/pubmed/30 202413%0Ahttp://www.pubmedcentral.n ih.gov/articlerender.fcgi?artid=PMC61248 30
- Versporten, A., Zarb, P., Caniaux, I., Gros, M. F., Drapier, N., Miller, M., Jarlier, V., Nathwani, D., Goossens, H., Koraqi, A., Hoxha, I., Tafaj, S., Lacej, D., Hojman, M., Quiros, R. E., Ghazaryan, L., Cairns, K. A., Cheng, A., Horne, K. C., ... May, S., 2018. Antimicrobial consumption and resistance in adult hospital inpatients in 53 countries: results of an internet-based global point prevalence survey. *The Lancet Global Health*, 6(6), e619–e629.
- Vu, T. V. D., Do, T. T. N., Rydell, U., Nilsson, L. E.,

Olson, L., Larsson, M., Hanberger, H., Choisy, M., Dao, T. T., van Doorn, H. R., Nguyen, V. K., Nguyen, V. T., and Wertheim, H. F. L., 2019. Antimicrobial susceptibility testing and antibiotic consumption results from 16 hospitals in Viet Nam: The VINARES project 2012–2013. *Journal of Global Antimicrobial Resistance, 18*, 269–278.

- Wang, H., Wang, H., Yu, X., Zhou, H., Li, B., Chen, G., Ye, Z., Wang, Y., Cui, X., Zheng, Y., Zhao, R., Yang, H., Wang, Z., Wang, P., Yang, C., and Liu, L., 2019. Impact of antimicrobial stewardship managed by clinical pharmacists on antibiotic use and drug resistance in a Chinese hospital, 2010-2016: a retrospective observational study. *BMJ Open*, 9(8), 1–9.
- World Health Organization, 2015. Global Action Plan on Antimicrobial Resistance. *Microbe Magazine*, *10*(9), 354–355.
- WHO Collaborating Centre for Drugs Statistics Methodology, 2021. Guidelines for ATC Classification and DDD assignment 2021, Oslo, Norway. available at https://www.whocc.no/filearchive/public ations/2021\_guidelines\_web.pdf
- Yang, P., Chen, Y., Jiang, S., Shen, P., Lu, X., and Xiao, Y., 2020. Association between the rate of fluoroquinolones-resistant gramnegative bacteria and antibiotic consumption from China based on 145 tertiary hospitals data in 2014. BMC Infectious Diseases, 20(1), 1–10.