

Iraqi Journal of Chemical and Petroleum Engineering Vol.8 No.3 (September 2007) 37-41 ISSN: 1997-4884



Biotreatment Technique to Treat Oil Wells Drilling Wastes

Akram H. Al-Hiti^{*}, Muna H. Al-Joubori^{**}, and Ayad A. A. Abd Al-Razaq^{***}

*Petroleum Engineering Department - College of Engineering - University of Baghdad – Iraq

** Biology Department - College of Science - University of Baghdad - Iraq

*** Geology Department - College of Science – University of Baghdad – Iraq

Abstract

The minimization, treatment and disposal of drilling wastes especially oily wastes are important environmental issues. In this research two fungal isolates named Pleurotus ostreatus and Trichoderma harzianum were chosen carefully for the purpose of biotreatment of oily drilled cuttings which resulting from drilling oil wells using oil based muds (OBMs).

A relationship of total petroleum hydrocarbon degradation in oily drilled cuttings with time has been obtained. The results showed that Pleurotus ostreatus and Trichoderma harzianum can be considered hydrocarbon degrading microorganisms and the used biotreatment is cost effective process since most of the materials used in the cultivation and growth of the present fungi were available and cheap agricultural wastes.

The best hydrocarbon degradation was observed in case of using both fungi together with 5 % by weight microorganisms concentration ratio (MCR) and with the same ratio of nuirients expressed as C/N/P equal to 100/50/10 nutrients components ratio which gave average total petroleum hydrocarbon degradation of about 205 ppm per day.

Keywords: oil wells, drilling wastes, biotreatment, fungal.

Introduction

Obviously, no oil or gas well can be drilled without creating waste. Drilling wastes include formation cuttings and drilling fluids with their chemical additives. The drilling waste solids from oil base mud (fluid) operations require specialized treatment prior to the appropriate "end-point" disposal. Sometimes, bioremediation is used as an interim treatment to reduce the overall level of hydrocarbon contamination prior to disposal step [1].

Biotreatment (also known as biological treatment or bioremediation) is a well-proven environmentally acceptable technology that uses microorganisms (fungi) to biologically degrade (break down) hydrocarbon waste into nontoxic residues and reduce contaminates concentrations to acceptable levels

Many microorganisms have been isolated from soil contaminated with oil, sedimentary lakes and petroleum tanks, which can utilize some petroleum components like gasoline, kerosene, naphthalene, benzene, mineral oils and paraffin wax [2].

Also, many microorganisms involving bacteria, fungi and yeasts were isolated and studied for their ability of utilizing or producing hydrocarbons [3, 4, 5].

United States Environmental Protection Agency (USEPA) stated that there are many contaminants which can be treated through bioremediation like diesel fuel, oil and coal tar, lubricating oils, gasoline, kerosene, heavy and light oil, benzene, toluene, ethyl-benzene ...etc [6]. Table 1 gives the bio-degradability of different petroleum products from more degradable products to less degradable one.

The selected fungi, *Pleurotus ostreatus* (white type) and *Trichoderma harizanum* are screened for their ability in hydrocarbon degradation. These fungi can be utilized commercially for conversion of various agriculture products and wastes into fungal culture containing valuable protein. The agriculture byproducts like cereal,

straw, rice hulls, reed residues and cattail residues are available in Iraq with a dense association form occupy hundred square kilometers of land. *Pleurotus* mushroom can directly grow on these agriculture wastes involves preferential lignin and cellulose degradation due to its enzymatic activity [7]. Similarly *Trichoderma harizanum* is proved to have the ability of playing very important role in present biotreatment according to activity of producing extra cellular enzymes.

Table 1	Biodegradability of different petroleum
	products[6]

Biodegradability	Example constituents	Products in which constituent is typically found
Hydrocarbons and biodegradability	Bagiraha' - 1999	ce – University c
More degradable	n-butane, n-pentane, n- octane.	Gasoline
	Nonane	Diesel fuel
	Methylbutane, dimethylpenetes, Methyloctanes	Gasoline
inseries variation in the series of the s Series of the series of the se	Benzene, toluene, ethyl benzene, xylenes	Gasoline
steeres) a course para	Propoylbenzenes	Diesel, Kerosene
C Deut de Loss	Decanes	Diesel
	Dodecanes	Kerosene
	Tridecanes	Heating fuels
and the second	Tetradecaes	Lubricating oils
in the second	Naphthalenes .	Diesel
Section and the	Fluoranthenes	Kerosene
ŧ	Pyrenes	Heating oil
Less degradable	Acenaphthenes	Lubricating oils

Experimental Work

Experimental procedure

Many samples with different concentrations of hydrocarbon contamination were collected for this process. The sample with total petroleum hydrocarbon (TPH) concentration equal to 17600 ppm was selected to be the base of measuring the biodegradability by both types of microorganisms.

Biotreatments consisted of the following:

- 1. Un-amended soil (waste + soil),
- 2. Supplemented with fertilizers to provide a carbon: nitrogen: phosphorous ratio of 100/10/1, and
- 3. Supplemented with fertilizers to provide a carbon: nitrogen: phosphorus ratio of 100/50/10.

The two types of fertilizers were selected according to many studies which confirmed an optimum microorganism's growth with these types [8, 9].

The contaminated cuttings were crushed and mixed with soil at a ratio of 1:1 (weight to weight). Plastic containers with a capacity of 500 g (0.5 kg) with a seven repeated samples (containers) for each case are prepared to make the various biotreatments. Different concentrations of microorganisms were used containing 1, 2, 3, 4 and 5% by dry weight of container total mixture. Two ratios of nutrients 3 % and 5 % (weighted ratio by dry weight of total mixture) were considered in cases of nutrients addition.

Each type of fungi was processed with the above treatments besides a combination of both types together. Temperatures and moisture were maintained at approximately 20 to 40° C and 15 to 35 % respectively. Also, there was some tillage to support aeration of the soil. 50-ml grab samples were taken at time zero and then at approximately two weeks intervals to measure progress in biodegradation process. Samples were taken at 0, 2, 4, 6, 8, 10 and 12 weeks and transported to the analytical laboratory and analyzed for their TPH concentrations. Periodic measurements of TPH contents (concentrations) were done by high pressure liquid chromatography (HPLC) device.

The special parameters concerning the biotreatment technology are selected and optimized with respect to world experiments in this option.

In general, biotreatment is optimum at soil water saturation of 20 % to 80 %, temperature between 20 °C and 40 °C, pH range from 5 to 9, moisture value less than 40 % and oxygen levels must be as high as possible [10,11].

Culture preparation

The microorganisms were grown on potato dextrose agar (PDA) composed essentially of 200 g potato, 20 g dextrose and 20 g agar dissolved in one liter distillated water [12]. The organisms were maintained in slants at 4° C.

Preparation of inoculums

The inoculums were prepared in one liter bottles. Two hundred grams of boiled wheat corn seeds or straw mixed with 6 % CaCO₃ and 2% CaSO₄ were added and sterilized at 121° C for one hour in two successive days. Grains were inoculated with mycelium, developed separately in Petri dishes and incubated at 25° C until the mycelium covered all the wheat seeds which took around 10 to 14 days [7].

Preparation of substrates

Parallel to the elaboration of the inoculums, the substrate was prepared for the development of the fungus. Substrates (agricultural wastes) should be first chopped to a length of 4 to 6 cm then soaked overnight in tap water, drained in the following day, dried to some extent and steamed at 80° C for 12 hours then they cooled and

packed in polyethylene bags (size $30 \times 60 \text{ cm}^2$) after mixing the spawn at a rate of 5% by wet weight of substrate and incubated at 25° C for 2 to 3 weeks in growing rooms have 30% light intensity [7].

Results and Discussion

en

ed

ent

ng

tal

ed

in

ve

er.

at

y.

ne

en

SS

4

al s.

S)

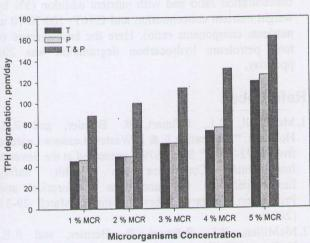
y

It

0

n

Fig. 1 illustrates the result of biotreatment technology which applied to oily drilled cuttings without nutrient addition. This Figure shows that total petroleum hydrocarbon concentration decreased when microorganisms' concentration ratio (MCR) increased. Also, this decreasing is more significant in the case of using both types of microorganisms together. The results of biotreatment by *Trichoderma harzianum* are relatively close to those of *Pleurotus ostreatus*.



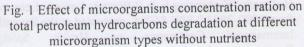


Fig. 2 and 3 show the effect of nutrients addition on biotreatment process with two ratios of nutrients components (C/N/P=100/10/1 and C/N/P=100/50/10). These treatments have been done with 3% nutrient ratio by weight. The results demonstrated the necessity of nutrients for the bioprocess which significantly reduced cuttings TPH concentration.

Fig. 4 and 5 show the effect of nutrients but with a 5 % nutrient ratio by weight. Here, the effect of increasing in nutrients ratio is shown in significant form especially with 5% MCR and with the action of both microorganisms together.

No significant differences were noticed with biotreatment by *Trichoderma harzianum* with that by *Pleurotus ostreatus*. In general, the addition of nutrients with the mentioned ratios (C/N/P=100/50/10) allow an optimal microbial growth and the biodegradation of hydrocarbons [9, 13, 14].

It was found that numerous types of fertilizers can be used in bioremediation, for example ammonium nitrate, ammonium sulfate, super phosphates, urea and sulfur coated urea [8].

According to biotreatment results, one can conclude that the purified form *Pleurotus ostreatus* may play a very important role in treatments of infested soil added alone and/or together with *Trichoderma harzianum* where the compilation on soil nutrient is increased.

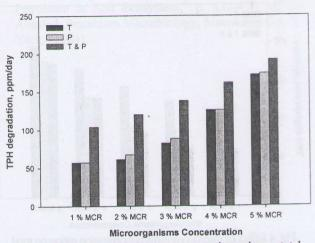


Fig. 2 Effect of microorganisms concentration ration on total petroleum hydrocarbons degradation at different microorganism types with 3% nutrients ratio and C/N/P= 100/10/1

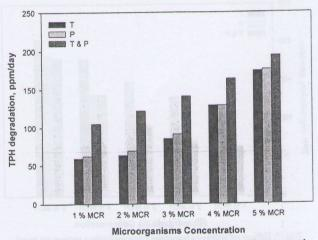


Fig. 3 Effect of microorganisms concentration ration on total petroleum hydrocarbons degradation at different microorganism types with 3% nutrients ratio and C/N/P= 100/50/10

Finally, the following are noticed from these Figures:The results of *Trichoderma harzianum* are relatively

- close to those of *Pleurotus ostreatus*.
- Highest hydrocarbon degradations values can be noticed within the result of using *Trichoderma* harzianum and *Pleurotus ostreatus* in the same biotreatment.
- TPH concentration decrease with an increase in MCR.

- TPH concentration decrease with nutrients addition.
- TPH concentration decrease with an increase in nutrients ratio by weight.

With the same nutrients ratio, no significant difference in hydrocarbon degradation can be observed with the change in nutrients components ratio.

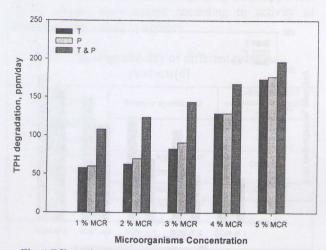
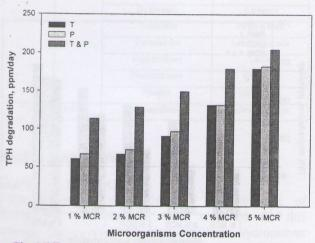
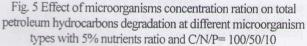


Fig. 4 Effect of microorganisms concentration ration on total petroleum hydrocarbons degradation at different microorganism types with 5% nutrients ratio and C/N/P= 100/10/1





Conclusions

- 1. For the first time, *Trichoderma harizanum* and *Pleurotus ostreatus* were proven through this study to be considered hydrocarbon degrading microorganisms.
- Trichoderma harizanum which is known as biological control and fertilizer called "Al-Tahadi" is proved to have an important role in this biotreatment according to the activity of producing extra cellular enzymes.

3. The suitability of using different cheap and available agricultural wastes substrate in the cultivation of *Pleurotus ostreatus* will lead to the use of this fungus in wide range of biological treatment or control.

9

- 4. The used biotreatment can be considered as an effective treatment option since most of used materials at incubation and growth of microorganisms were available and cheap.
- 5. Specific local conditions can affect the biological activity. For example, certain levels of temperature degrees can limit all microbial activity and reduce the rate of hydrocarbon biodegradation. The study showed that the optimum humidity and temperature were 15 to 35% and 20 to $40\degree$ C respectively.
- 6. The best hydrocarbon degradation occurred by using the two microorganisms together with 5% by weight concentration ratio and with nutrient addition (5% by weight nutrient concentration and C/N/P=100/50/10 as nutrients components ratio). Here the best average of total petroleum hydrocarbon degradation was 205 ppm/day.

References

- 1. McMillen, S.J., R.Smart, R. Bernier, and R.E. Hoffman: "Biotreating E & P Wastes: Lessons Learned from 1992-2003," SPE 86794, presented at the Seventh International Conference on Health, Safety Environment in Oil and Gas Exploration and Production, Calgary, Alberta, Canada, March 29-31 (2004).
- 2. McMillen, S.J., R.Smart, R. Bernier, and R.E. Hoffman: "Biotreating E & P Wastes: Lessons Learned from 1992-2003," SPE 86794, presented at the Seventh International Conference on Health, Safety Environment in Oil and Gas Exploration and Production, Calgary, Alberta, Canada, March 29-31 (2004).
- ZoBell, C. E.: "Assimilation of hydrocarbons by microorganisms", Adv. Enzymol, no. 10, pp. 443-486, (1950).
- 4. Beerstecher, E.: "Petroleum Microbiology," Elsevier Publishing Company, Amsterdam, pp. 375, (1954).
- 5. Davis, J. B.: "Petroleum Microbiology," Elsevier Publishing Company, Amsterdam, London, NewYork, (1967).
- 6. Environmental Protection Agency (EPA): "Land Fariming In: How to Evaluate Alternative Cleanup Technologies for Underground Storage Tank Sites: A Guide for Corrective Action Plan Reviews," EPA, 510-B-94-003 and EPA 510-B-95-007. (1994).
- Hassan, A. A. K.: "Production of Fibrinolytic Proteas from Pleurotus ostreatus by Solid State Fermentation," Ph. D. Thesis University of Baghdad, (2005).
- 8. Atlas, R. M., and Bartha, R.: "Hydrocarbon Biodegradation and Oil Spill Bioremediation,"

Advances in Microbial Ecology, 12, pp. 287-388, (1992).

- 9. Chaineau, C. H., Morel, J. L., and Oudot, J.: "Biodegradation of Fuel Oil Hydrocarbons in The Rhizophere of Maize, J. Environ. Qual., 29, pp. 569-578, (2000).
- 10. Zimmerman, P.K., and Robert, J. D.: "Oil Based Drill Cuttings Treated by Landfarming," Oil and Gas Journal, 81 (1991).
- 11. Chaineau, C. H., Morel, J. L., and Oudot, J.: "Land Treatment of Oil Based Drill Cutting in an Agricultural Soil," J. Environ. Qual., 25, 858 – 867 (1996).
- 12. Quimio, T. H.; Chang, S. T. and Royes, D. J. "Technical guidelines for mushroom growing in the tropics. "FAO. Plant Production and Protection, paper 106, Rome, Italy (1990).
- 13. Page, Paul, 2006. Pers Comm. on 17.8.2006. with Paul Page of BP Exploration, England, United Kingdom.
- 14. Bossert, I., and Bartha, R.: "The Fate of Petroleum in Soil Ecosystem," p. 435-476. In R.M. Ahasled, Petroleum Microbiology, Macmillan Co. New York. (1984).

abetract

In this source the transmission of devid/period light trapp petroleum naphtha (Al-Duro Keymery) who bollong pend anye of 37 to 124 °C, 80.5 API specific gravity and 68.2 octains number, has been investigated. This specific studyets were prepared (PETHX and PESNX) by impregnation of 0.8 with Pt on 13X apolite. The catalyst activity and decenvity seward teometization, and catalyst deactivation were in estigated.

The bomeraution with continued of a vertical tabular stabilities steel reactor of 2 cm internal diameters – co external flameter and 68 cm helgis. The operating pressure was atmospharic for all coverimental runs. The liquid flow of light highling was 0.4 U/h, and the unablet weight was 50 gm. H./H.C. ratio steel was 5 for all experimental rate. The highling was 0.4 U/h, and the unablet weight was 50 gm. H./H.C. ratio steel was 5 for all experimental rate. The highling was 0.4 U/h, and the unablet weight was 50 gm. H./H.C. ratio steel was 5 for all experimental rate. The highling was 0.4 U/h, and the unablet weight was 50 gm. H./H.C. ratio steel was 5 for all experimental rate. The highling was produced was studied at different temperatures of 250, 270, 275, 300, 325; and 350 °C. It was found that the column isomerication temperature is 278 °C.

The terministication activities and selectivities of a function of time showed high activity at the beginning of the reaction and west deactivitied raphily. This indicates that the deactivation of PUHX and PUSeX results from the blocking of parmouth by the deposited carbon. The following deactivation decleasing order, PUHX > PuSeX was found. On the other mouth, PUHX conduct shows his her activity and selectivity than that of PUSeX.

It was concluded that, only on energys of 20 wilk of the carbon stoms faels into the reactor (light capitals) is detected in the product stream due to formation of coke deposits which leads to catalyst deactivation. The results clearly show that hydrogen is necessary for the hydrogenation of alefast in order to prevent aligometration reaction that hydro take formation and catalyst deactivation.

Deswerfer extends isomerization, light-months, Pr/HX and PuSiXContelysts, deactivation,

Introduction

Due to a heightness sourcents of the environmental roblem worldwide expectations of clean and antesded problem world demand for geschine have been bereasing. Catalytic isomorization is regarded one of the need important processes in oil refinement which produce than and high entance pasoline isomerization converts a batter, operating and reference into their respective inspectations of substantially higher ocurse number The common technicate for isomerization process is the light tranglet can substantially higher ocurse in the light tranglet can substantially higher ocurse in the light tranglet can substantial constants of the lighter fraction Control technicke for isomerization process is the light In general, a catalyst may here its activity of an selectivity due to polisoning, fouling, statuting and loss of active species [1]. One of the most shalloning tasks in the design and operation of industrial catalysic processes is the prevention, or at least the control, of obalysi descrivation. Loss of catalysi antisity is office accompanied by a loss in selectivity. This leasts to proteer formation of undesired co-protection out of descrivation actives in selectivity. This leasts to cathon axides, poor utilization of eithe materials, signific o energy, and increased pollution [3,4]. This, solving descrivation problems is of parameters dependence for the seconomic and ecologie performance of the groups