

IMPACT OF VEHICULAR TRAFFIC ON CONCENTRATIONS OF SELECTED HEAVY METALS IN CASSAVA TUBERS HARVESTED FROM ROADSIDE IN OWERRI, NIGERIA

*Henry Uzoma ANUFORO¹, Campbell Onyeka AKUJOBI², Ethelbert Uchechukwu EZEJI³, Confidence Chiamaka OKEHI¹

¹Department of Biology, School of Biological Sciences, Federal University of Technology, Owerri, Nigeria, <u>henry.anuforo@futo.edu.ng</u>

²Department of Microbiology, School of Biological Sciences, Federal University of Technology, Owerri, Nigeria ³Department of Biotechnology, School of Biological Sciences, Federal University of Technology, Owerri, Nigeria *Correspondence author

Received 17th November 2019, accepted 27th December 2019

Abstract: Cassava tubers and soil samples on which they were cultivated were collected at 10m, 15m and 20m from two sections of roadsides of Owerri-Aba expressway. Samples from section 1 were analyzed for the presence of lead (Pb), cadmium (Cd), copper (Cu) and manganese (Mn) while those from section 2 were analyzed for lead, zinc (Zn), chromium (Cr), cadmium and nickel (Ni) using atomic absorption spectrophotometer (AAS). Results obtained showed that at section 1, the concentrations of heavy metals in cassava samples were in the range (0.0-13.5mg/kg) Pb, (0.0-0.5mg/kg) Mn, (1.5-16mg/kg) Cu and (0.05-0.4mg/kg) Cd. At section 2, they ranged from 3.22-5.48mg/kg (Pb), 8.70-14.18mg/kg (Zn), 0.0-0.16mg/kg (Cr), 1.70-2.12mg/kg (Ni) and 0.03-0.22mg/kg (Cd). Similarly, in soil samples from section 1, the concentrations were (0.0-25mg/kg) Pb, (0.5-4.5mg/kg) Mn, (0.0-10mg/kg) Cu and (0.1-0.55mg/kg) Cd, while those from section 2 were (7.4-9.6mg/kg) Pb, (9.5-15.5mg/kg) Zn, (0.2-0.7mg/kg) Cr, (3.1-4.8mg/kg) Ni and (0.3-0.5mg/kg) Cd. In both samples from section 1, as well as only soil samples from section 2, the average concentrations of heavy metals studied decreased from 10 to 20m from the roadsides, except for Pb. Moreover, at section 1, the order of concentration of heavy metals is Pd>Cu>Mn>Cd for both soil and cassava tuber samples but Zn>Pb>Ni>Cr>Cd in samples from section 2. Only Pb in cassava tubers harvested at most of the locations in the two sections far exceeded the 2.0 mg/kg maximum permissible limit (MPL) set by WHO/FAO. Furthermore, result of bioaccumulation factor showed that the cassava samples moderately bioaccumulated the heavy metals.

Keywords: *Vehicular traffic, heavy metals, cassava tubers, food safety, roadsides*

1. Introduction

Vehicular traffic constitutes a major nonpoint source of environmental pollution with its emissions polluting nearby air, land and water bodies [1]. Studies have shown that fumes from exhausts of automobile account for about 80% of air pollution due to heavy metals in Nigeria [2], [3]. In addition, mechanical abrasions of vehicular components including alloys, wires, tyres, oil and brake pads release some metals like cadmium, zinc, lead, iron and copper into roadside soil and plants [4]. Thus, there is an increasing concentration of heavy metals in urban roadside soils and plant samples due mostly to higher traffic [5]. Soil is considered major reservoir or sink for metal contaminants in automobile emissions [1].

Some heavy metals like Cu, Co, Mn, Ni, V, Mo, Fe and Zn are essentially required in minute quantities by organisms for normal metabolic activities. For instance, Cu and Zn are known cofactors or activators of some enzymes [6]. However, when in excess, these elements may organisms become harmful to with associated neurological and cardiovascular impairments. Other heavy metals like Cd, Pb, Hg are toxic with no beneficial effects to organisms.

Heavy metal pollution is of very serious public health concern due to their persistence. toxicity and nonbiodegradability in the environment [7], [8]. These heavy metals may be found in the atmosphere in particulate form and can be transferred to land or water surfaces by wind, precipitation and occult deposition [9]. Plants exposed to these heavy metals may absorb them through the leaves and roots [10].

Cassava (*Manihot esculenta* Crantz) is a major staple food and feedstock in the world [11]. Over 2 billion people worldwide, with about 700 million in tropical and sub-tropical regions depend on cassava tubers for the provision of carbohydrates and energy [12]. In fact, cassava is the fourth staple crops, following rice, sugar, and corn. The global output of cassava is about 183 million tons a year [13].

Studies have indicated increasing presence of harmful levels of heavy metals such as cadmium, nickel, manganese, chromium, zinc, mercury, lead and iron in cassava and its associated products [14], [15]. This calls for an increasing public health concern and monitoring to avert the harmful effects on plants, animals and humans which share the same food chain [8].

2. Materials and methods

Study area

The samples used in this study were collected from randomly selected farms on Aba-Owerri expressway, Imo State, Nigeria. The GPS locations are 159428N, 512590E; 159333N, 513089E; 158814N, 514161E.

Collection of samples

The cassava (Manihot esculenta) tubers were harvested and samples of soil on which they were growing collected from three cassava farms cultivated over a year ago along Aba -Owerri expressway in Imo state, Nigeria. At each of the six locations studied, both cassava tubers and soil samples were collected at three distances of 10m, 15m and 20m from the roadside respectively. Soil samples were collected using well cleaned soil auger at depths of 0.30m. The samples were properly labeled and sent to the laboratory for further processing. Both soil and cassava samples from section 1 were analyzed for Cadmium (Cd), Copper (Cu), Manganese (Mn) and Lead (Pb) while those from section 2 were analyzed for Cadmium (Cd), Nickel (Ni), Chromium (Cr) Zinc (Zn) and Lead (Pb).

Sample preparation and analysis for heavy metals

The collected cassava tubers were carefully peeled, pelletized, sun dried, pounded and then packaged in clean containers fitted with lids. As described by Akinyele and Shokunbi [16] with modifications, "wet digestion of samples was performed using mixtures of acids; HNO₃:HCl (3:1). Twenty millilitres of the acid mixture was used for each 1 g sample digested. Each mixture was heated up to 150 °C for $2\frac{1}{2}$ h on the heating digestion block. Then the acid digest was allowed to cool and filtered into a 25 mL volumetric flask, using Whatman No 1 filter paper and made up to mark with de-ionized water. This way, organic matter was destroyed in the sample and a high concentration of the sample was achieved. The blank digests spiked samples were similarly and processed. The concentrations of Pb, Cd, Mn, Cr, Zn and Cu, depending on the section involved, were obtained using the atomic absorption spectroscopy (AAS)." Also, the modified method described by Akinyele and Shokunbi [16] was adopted in processing and analyzing soil samples. "One gram of each dried sample was weighed into a porcelain crucible and dryashed in a muffle furnace by stepwise increase of temperature up to 500 °C within 1 h and then leaving to ash at this temperature for additional 12 h. The residue was dissolved in 1 M nitric acid, filtered into a 25 mL volumetric flask using Whatman No 1 filter paper and made up to mark with the nitric acid (1 M). The blank digests was similarly processed. The concentrations of Pb, Cd, Mn, Cr, Zn and Cu, depending on the section involved, were obtained using the atomic absorption spectroscopy (AAS)."

3. Results and discussion

The concentrations of all the selected heavy metals studied were expectedly higher in soil samples than in cassava samples. The results further revealed that section 1, the heavy at metals concentrations ranged from 0.0 to 13.5 mg/kg, 0.0 to 0.5 mg/kg, 1.5 to 16mg/kg and 0.05 to 0.4mg/kg for lead, manganese, copper and cadmium in cassava samples respectively. Similarly, at section 2, the concentrations ranged from 3.22 to 5.48mg/kg, 8.70 to 14.18mg/kg, 0.0 to 0.16mg/kg, 1.70 to 2.12mg/kg and 0.03 to 0.22mg/kg for Pb, Zn, Cr, Ni and Cd in cassava samples respectively. These findings are similar to the results reported by Kalagbor et al [17], but lower than the reports of Osakwe and Okolie [1], Ogundele et al [18].

In soil samples from section 1, the concentrations were however, 0.0 to 25 mg/kg, 0.5 to 4.5 mg/kg, 0.0 to 10mg/kg and 0.1 to 0.55mg/kg for lead, manganese, copper and cadmium in soils samples respectively. The concentrations were 7.4 to 9.6mg/kg, 9.5 to 15.5mg/kg, 0.2 to 0.7mg/kg, 3.1 to 4.8mg/kg and 0.3 to 0.5mg/kg for Pb, Zn, Cr, Ni and Cd respectively for soil samples in section 2. The results of this study lend credence to those reported by Rahman and Zaim [19], but lower than the concentrations reported by Ogundele *et al* [18], Asdeo [20], Mbong *et al* [21], Yahya *et al* [22].

It was also found that the concentrations of Pb in the cassava tubers harvested at most of the locations in the two sections far exceeded the 2.0 mg/kg maximum permissible limit (MPL) set by WHO [23], WHO/FAO [24], Ahmad et al [25]. However, this corresponds to the results reported by Kalagbor et al [17], Ogundele et al [18]. Such excessive concentration of Pb in cassava tuber samples studied poses great risk to vulnerable populations including children [26]. Conversely, the concentrations of chromium in all the cassava tuber samples were well below the 20mg/kg by WHO [23], WHO/FAO [24] at all the locations studied.

Similarly, the concentrations of cadmium in all the tubers from the two sections studied were below the 0.5mg/kg limit by WHO [23], WHO/FAO [24]. Also, the concentrations of copper in the cassava tuber samples were far below 30mg/kg MPL by WHO [23], Sauerbeck [27]. The concentrations of manganese in the tubers studied were far below the 55.5mg/kg MPL of WHO. Moreover, the concentrations of zinc were found to fall below 60mg/kg MPL of WHO [23]. The concentrations of nickel were well below the 10mg/kg MPL set by WHO [23]. Kalagbor et al [17] have earlier reported that the concentrations of most heavy

Henry Uzoma ANUFORO, Campbell Onyeka AKUJOBI, Ethelbert Uchechukwu EZEJI, Confidence Chiamaka OKEHI, Impact of vehicular traffic on concentrations of selected heavy metals in cassava tubers harvested from roadside in Owerri, Nigeria, Food and Environment Safety, Volume XVIII, Issue 4 – 2019, pag. 272 – 278

metals in cassava samples studied were below the MPL.

For soil samples from both sections studied, the concentrations of the heavy metals were quite below the MPL of 2-300mg/kg, 20-100mg/kg, 140mg/kg, 3.0 mg/kg set by FEPA [28], EU [29], 35mg/kg by Ogundele *et al* [18], 30.8-219.23mg/kg and 2-100mg/kg by Mbong *et al* [21] for Pd, Mn, Cu, Cd, Ni, Zn and Cr.

The low concentrations of most of the heavy metals studied are clear evidence of low industrialization and limited anthropogenic activities in Imo State, Nigeria [30].

Distribution of heavy metals in cassava tubers on roadside

The average concentrations of heavy metals studied decreased from 10 to 20m distance away from the roadside at both sections. except for Pb. This is corroborated by the results reported by Yan et al [31]. These results are shown in figures 1 and 2 respectively. At section 1, the order of concentration of the heavy metals is Pd>Cu>Mn>Cd for both soil and cassava tuber samples. At section 2, it was Zn>Pb>Ni>Cr>Cd for both soil and cassava tuber samples. These orders are related to the findings of Osakwe and Okolie [1] except for Pb, but differ from the reports of Mbong et al [21] and Yan et al [31]. The higher concentrations of Zn and Pb in the soil samples, compared to other heavy metals studied could be due to the use of Zn in manufacture of brake linings owing to its heat conducting properties. It may be released onto the road due to mechanical abrasion of vehicular parts like tyres, cables as well as from engine oil combustion [32-34].

Similarly, the high concentration of lead could be attributable to anthropogenic activities which include fuel combustion, vehicular emissions, use in electronic devices, and a constituent of lead-acid batteries in car and tyres which release it to the soil through corrosion [18].

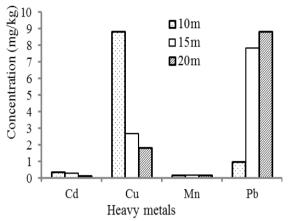


Fig. 1: Average concentrations of heavy metals in cassava tubers harvested at various distances away from the roadside at section 1.

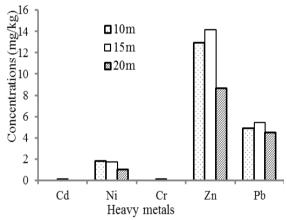


Fig. 2: Average concentrations of heavy metals in cassava tubers harvested at various distances away from the roadside at section 2.

Distribution of heavy metals in soil on roadside

At section 1, the concentrations of the heavy metals in the soil increased from 10 m to 20m away from the roadside, except for lead. Conversely, at section 2, the concentrations for all the heavy metals decreased with distance away from the roadside, except for lead. These are shown in figure 3 and 4 respectively.

Henry Uzoma ANUFORO, Campbell Onyeka AKUJOBI, Ethelbert Uchechukwu EZEJI, Confidence Chiamaka OKEHI, Impact of vehicular traffic on concentrations of selected heavy metals in cassava tubers harvested from roadside in Owerri, Nigeria, Food and Environment Safety, Volume XVIII, Issue 4 – 2019, pag. 272 – 278

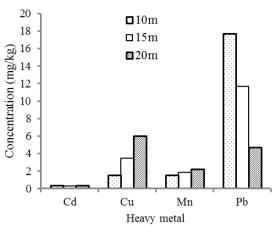


Fig.3: Average concentrations of heavy metals in soil samples collected at various distances away from the roadside, at section 1.

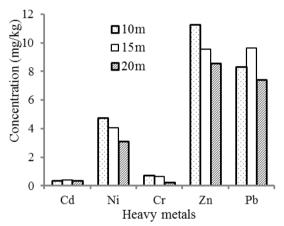


Fig. 4: Average concentrations of heavy metals in soil samples collected at various distances away from the roadside, at section 2.

Heavy Metal Bioaccumulation Factor (BAF)

Heavy metal bioaccumulation factor is a measure of the rate of uptake of each jeavy metal by plants. Values above 1 indicates that the plant is a hyperaccumulator of heavy metals. When it is below 1, then the plant moderately bioaccumulated the heavy metal. This is of great importance because heavy metals at excessive concentrations have harmful effects to both plants and animals when ingested. Also, plants can serve as indicators to accessible fraction of metals [22]. This was computed using the equation 1;

$$BAF = \frac{Conc \text{ of heavy metal in plant sample}}{Conc \text{ of heavy metal in soil sample}}$$
(1)

 Table 1

 Bioaccumulation factors for cassava samples in

 continue 1

Distance (m)	Cd	Cu	Mn	Pb
10	1.22	1.89	0.11	0.06
15	1.00	0.76	0.09	0.67
20	0.38	0.30	0.08	1.89

	Table 2
Bioaccumulation factors for cas	ssava samples in
<i>·</i> • •	

Distance (m)	Cd	Ni	Cr	Zn	Pb
10	0.24	0.40	0.04	1.2	0.60
15	0.31	0.43	0.20	1.50	0.57
20	0.52	0.34	0.42	1.0	0.62

The results shown in tables 1 and 2 indicate that cassava tubers did not hyperbioaccumulate heavy metals at most of the locations studied except for Cd at secton 1 and Zinc at section 2. These are related to the results reported by Yahya *et al* [22], Yan *et al* [31], Opaluwa *et al* [35]. Thus, the metals studied were moderately bioaccumulated in the cassava tuber samples (0.01-1.0) [1].

4. Conclusion

The results obtained revealed the presence of lead, cadmium, nickel, manganese, zinc, chromium and copper in most of the soil and cassava samples studied. The trands exhibited by the concentrations of heavy metals are Pd>Cu>Mn>Cd and Zn>Pb>Ni>Cr>Cd for both soil and cassava tuber samples from sections 1 and 2 respectively.

Moreover, the concentrations of all the heavy metals studied were below maximum permissible limits set by FAO/WHO, except for the concentration of lead in cassava tuber in both sections.

Henry Uzoma ANUFORO, Campbell Onyeka AKUJOBI, Ethelbert Uchechukwu EZEJI, Confidence Chiamaka OKEHI, Impact of vehicular traffic on concentrations of selected heavy metals in cassava tubers harvested from roadside in Owerri, Nigeria, Food and Environment Safety, Volume XVIII, Issue 4 – 2019, pag. 272 – 278

Similar to the results obtained from soil samples of section 2, the concentrations of heavy metals in cassava tuber of both sections also decreased with increasing distance 10 to 20m away from the roadside. However, it increased with increasing the distance from roadside. The results showed that cassava cultivated on roadsides of Owerri-Aba expressway were moderately bioaccumulating heavy metals.

5. References

[1]. OSAKWE S. A., OKOLIE L. P., Physicochemical characteristics and heavy metals contents in soils and cassava plants from farmlands along a major highway in Delta State, Nigeria, *Journal of Applied Science and Environmental Management*, 19(4): 695 – 704, (2015)

[2] ONIANWA P. C., FAKAYODE S. O., Lead contamination of topsoil and vegetation in the vicinity of a battery factory in Ibadan, *Environmental Geochemistry and Health*, 22: 211-218, (2000)

[3] ADRIANO D. C., *Trace elements in terrestrial environment*, 2nd edition, Springer-Verlay Company, New York. Pp. 12 -34, (2001)

[4] QUASEM M. J., KAMAL A. M. Contamination of roadside soil, plants and air with heavy metals in Jordan: A comparative study, *Turkish Journal of Chemistry*, 23:209-220, (1999)

[5] ONDER S., DURSUN S., GEZGIN S., DEMIRBAS A., Determination of heavy metal pollution in grass and soil of city centre green areas, Konya, Turkey, *Polish Journal of Environmental Study*, 16(1):145-154, (2007).

[6] NEMATSHAHI N., LAHOUTI M., GANJEALI A., Accumulation of chromium and its effect on growth of (*Allium cepa* cv. Hybrid), *European Journal of Experimental Biology*, 2(4): 969-974, (2012)

[7] ADELEKEN B., ABEGUNDE K., Heavy metal contamination of soil and ground water at automobile mechanic village in Ibadan, Nigeria, *International Journal of the Physical Sciences*, 6: 1045-1058, (2011)

[8] MTUNZI F. M., DIKIO E. D., MOJA S. J., Evaluation of heavy metal pollution on soil in Vaderbijl Park, South Africa, *International Journal of Environmental Monitoring and Analysis*, 3(2): 44-49, (2015)

[9] SHRIVASTAV R., Atmospheric heavy metal pollution, development of chronological records and geological monitoring, (2001). Accessed from www.ias.ac.in

[10] AMBIKA A., MOHNISH P., UMAR N. Effects of heavy metals on plants: An overview, *International Journal of Application and Innovation in Engineering & Management*, 5(3): 56-66, (2016)

[11] VINCENZA F., CLARA P., KEITH T., MANUELA E. P., Cassava (*Manihot esculenta* Crantz) and yam (*Dioscorea* spp.) crops and their derived foodstuffs: Safety, security and nutritional value. *Critical Reviews in Food Science and Nutrition*, 56(16): 2714-2727, (2016)

[12] MONTAGNAC J. A., DAVIS C. R., TANUMIHARDJO S. A., Processing techniques to reduce toxicity and antinutrients of cassava for use as a staple food. *Comprehensive Review of Food Science*, 8:7–27, (2009)

[13] FAOSTAT, Cassava. Food and Agricultural Organization of the United Nations: Commodity balances, (2012). Available from <u>http://faostat3.fao.org/home/index.html#DOWNLO</u> <u>AD</u>. Accessed in May 2019

[14] IDODO-UMEH G., OGBEIBU A. E., Bioaccumulation of the heavy metal in cassava tubers and plantains fruits grown in the soils impacted with petroleum and non-petroleum activity. *Resource Journal of Environmental Science*, 4(1): 33–41

[15] EMMANUEL O., OTUTU O. J., OTUYA O. B. Concentration of heavy metal in soils, tubers and leaves of cassava plants grown around some oils spills and gas fairing zones in Delta State, Nigeria, *Applied Science Resource Journal*, 1(1): 1–6, (2013)

[16] AKINYELE I. O., SHOKUNBI O. S., Comparative analysis of dry-ashing and wet digestion methods for the determination of trace and heavy metals in food samples, *Food Chemistry*, 173: 682-684, (2015)

[17] KALAGBOR I. A., DIGHI N. K., JAMES R. Levels of some heavy metals in cassava and plantain from farmlands in Kaani and Kpean in Khana Local Government Area of Rivers State, *Journal of Applied Science and Environmental Management*, 19 (2): 219 – 222, (2015)

[18] OGUNDELE D. T., ADIO A. A., OLUDELE O. E., Heavy metal concentrations in plants and soil along heavy traffic roads in North Central Nigeria, *Journal of Environmental Analysis and Toxicology*, 5(6): 1-5, (2015)

[19] RAHMAN H. A., ZAIM F. A. Concentration level of heavy metals in soil at vegetables areas in Kota Bharu, Kelantan, Malaysia, *International Journal of Environmental Science and Development*, 6(11): 843-848, (2015)

Henry Uzoma ANUFORO, Campbell Onyeka AKUJOBI, Ethelbert Uchechukwu EZEJI, Confidence Chiamaka OKEHI, Impact of vehicular traffic on concentrations of selected heavy metals in cassava tubers harvested from roadside in Owerri, Nigeria, Food and Environment Safety, Volume XVIII, Issue 4 – 2019, pag. 272 – 278

[20] ASDEO A. Toxic metal contamination of staple crops (Wheat and Millet) in Periurban Area of Western Rajasthan, *International Refereed Journal of Engineering and Science*, 3(4): 08-18, (2014)

[21] MBONG E. O., AKPAN E. E., OSU S. R., Soil-plant heavy metal relations and transfer factor index of habitats densely distributed with *Citrus reticulata* (tangerine), *Journal of Research in Environmental Science and Toxicology*, 3(4), 61-65, (2014)

[22] YAHYA A., NAIEM N. E., MONA M., Giesy J. P. Seif A. Metals in agricultural soils and plants in Egypt, *Toxicological & Environmental Chemistry*, 96(5): 730-742, (2014)

[23] WHO/FAO, Permissible limits of heavy metals in soil and plants (Geneva: World Health Organization), Switzerland, (1996)

[24] WHO/FAO, Joint FAO/WHO food standard programme codex alimentarius commission 13th session. In: Report of the thirty eight session of the Codex Committee on Food Hygiene,

Houston, United States of America, 103p, (2007)

[25] AHMAD I., ZAMAN A., SAMAD N., AYAZ M. M., RUKH S., Atomic absorption spectrophotometry detection of heavy metals in milk of camel, cattle, buffalo and goat from various areas of Khyber- Pakhtunkhwa (KPK), *Pakistan. Journal of Analytical and Bioanalytical Techniques*, 8(3): 1-6, (2017)

[26] WANG S., ZHANG J., Blood lead levels in children. *China Environmental Research*, 101:412-418, (2006)

[27] SAUERBECK D., Funktonen, güte und belastbarkeit aus agrikulturchemischer sicht. Materialien zur Umweltforschung 10, Kohlhammer, Stuttgart, (1985)

[28] FEPA, Guidelines and standard for environmental impact assessment in Nigeria, 87– 95, (1997) [29] EUROPEAN UNION, Heavy metals in wastes, European Commission on Environment (2002).

http://ec.europa.eu/environment/waste/studies/pdf/h eavy_metalsreport.pdf. Retrieved on 06 October, 2019

[30] AKSOY A., OZTURK, M. A., *Nerium oleander* L. as a biomonitor of lead and other heavy metal pollution in Mediterranean environments, *Science of the Total Environment*, 205:145-150, (1997)

[31] YAN X., ZHANG F., ZENG C., ZHANG M., DEVKOTA L. P., YAO T. Relationship between heavy metal concentrations in soils and grasses of roadside farmland in Nepal, *International Journal of Environmental Research and Public Health*, 9: 3209-3226, (2012)

[32] HJORTENKRANS D., Diffuse metal emission to air from road traffic: A case study of Kalmar, Sweden, *Environmental Science Sector Bulletin*, 1-55, (2003)

[33] DOLAN M. S., CLAPP C. E., ALLMARAS R. R., BAKER J. M., MOLINA J. A. E. Soil organic carbon and nitrogen in a Minnesota soil as related to tillage, residue and nitrogen management, *Soil Tillage & Research* 89: 221-231, (2006)

[34] SAEEDI M., HOSSEINZADEH M., JAMSHIDI A., PAJOOHESHFAR S. P., Assessment of heavy metals contamination and leaching characteristics in high way side soils, Iran. *Environmental Monitoring Assessment*, 151(1/4): 231-241, (2009)

[35] OPALUWA O. D., AREMU M. O., OGBO L. O., ABIOLA K. A., ODIBA I. E., ABUBKAR M. M., NWEZE N. O. Heavy metal concentrations in soils, plant leaves and crops ground around dumpsites in Lafia Metropolis, Nassarawa State, Nigeria, *Advances in Applied Science Research*, 3(2): 780 – 784, (2012)