

Journal homepage: www.fia.usv.ro/fiajournal Journal of Faculty of Food Engineering, Stefan cel Mare University of Suceava, Romania Volume XIV, Issue 2 - 2015, pag.127 - 137



MODELLING OF THIN LAYER DRYING KINETICS OF COCOA BEANS IN A MICROWAVE OVEN AND SUN

*Verdier N. ABOUO^{1,2}, Clément D. AKMEL¹, Ernest K. KAKOU¹, Emmanuel N. ASSIDJO¹, Georges N. AMANI², Benjamin K. YAO¹

¹Laboratoire des Procédés Industriels de Synthèses de l'Environnement et des Energies Nouvelles (LAPISEN), INPHB BP 1093 Yamoussoukro

²Laboratoire de Biochimie Alimentaire et de Transformation des Produits Tropicaux (LBATPT), UNA 02 BP 801 Abidjan 02

v.abouo@gmail.com
*Corresponding author
Received April 1st 2015, accepted June 5th 2015

Abstract: The purpose of this work was to make a drying experiment of fermented cocoa beans concomitantly in the sunlight (using the experimental tray as a recommended device) and in a microwave oven (MO) to simulate the process by empirical models. The gradient method was used to estimate the coefficient of empirical models used in the study. The experimental data were adjusted from eleven equations published in the literature. The best suitable model was evaluated using the coefficient of determination (R^2), reduced chi square (χ^2), the Root Mean Square Error (RMSE), the Sum Square Error (SSE) and the Mean Relative Deviation (MRD) in percentage (%) between the experimental and predicted values. The diffusion approach model was selected for the solar drying because this model presents the best statistics characteristics (0.991; 2.49 E-04; 0.036; 0.037 and 3.401%). For the microwave oven drying, high R^2 values (higher than 0.95), low values of χ^2 , RMSE, SSE and the MRD values below 10% are given by the Page and Newton models proposed: 0.981; 0.002; 0.080; 0.080; 3.718% for the device MO 2400W; 0.974; 0.003; 0.096; 0.067; 7.708% for the MO 2800W and 0.982; 0.002; 0.069; 0.107; 8.496% for MO 3200W.

Keywords: drying, microwave, sun, empirical models, gradient method.

1. Introduction

The cocoa bean is the raw base material of the chocolate industry. It is used to obtain chocolate products [1]. The beans must undergo different processing including drying [2]. It is one of the oldest preserving methods of agricultural products [3]. It consists in evaporation, thus reducing the potential growth of microorganisms and some undesirable chemical reactions such as the enzymatic browning in order to increase the product life [3]. It provides a dry and homogeneous product [4]. At harvest which occurs just after the maturity of the pods, the beans are fermented and dried before any other form of industrial transformations. The fermentation lasts for approximately six days and can be done with banana leaves or wooden crates [5, 6]. After fermentation two drying methods of beans are used. Natural drying in the sunlight and artificial drying by forced convection. The beans are dried until they reach the accepted limit of moisture (8%) and the established limit for free fatty acid (≤1.75%) [2, 7]. Natural drying has a high

dependence on weather conditions, which could influence the quality of cocoa beans [8]. Artificial drying meanwhile is carried out with hot air that is forced convection. Several authors report the influence of different crops post-treatment on the quality of agricultural products [8, 9]. Many research studies were conducted in order to provide solutions [7]. Drying is a crucial step. Sunlight drying of cocoa beans is done on tray at free air with a relatively long time (7-21 days) [10]. The recovery of the moisture beans causes the change of the constituents of fat depending on seasons' variability [11]. In industry, the drying of beans is carried out by the forced convection mode in 24 to 48 hours which is a relatively short time in comparison with solar drying [12, 13]. However, this heat transfer mode has the disadvantage of retaining volatile acids in the cotyledons [12-14]. This fact can change the physical and chemical leading to properties, an acid and unstructured cocoa butter [11]. Among other reported disadvantages of hot air drying, one can notice the increase of bitterness, appearance and smell caused by the presence of acrolein and an undesirable flavor of burnt beans [15]. Several studies of artificial drying in electromagnetic environment have shown excellent results on various products and in various fields. Derya and Mehmet showed that the onion drying kinetics by electromagnetic waves has better characteristics than those obtained by sun-drying modes (drive) and the hot air oven (forced convection). This study showed that the mineral constituents (K⁺, Ca²⁺) are higher and have better rectangular coordinates L * a * b *. Concentrations of phenolic compounds are also more important for electromagnetic wave drying as compared to the others mentioned above [16]. Chekroune showed that the dates are likely to be dried with the aid of electromagnetic

waves while maintaining their physicochemical characteristics [17]. Furthermore, the work done by Kone has shown that the tomato could be dried in electromagnetic environment intermittently with a specific power steering [18]. The results of this work showed improved retention rate of the lycopene. Lucchesi efficiency, demonstrated the (reduction factor extraction time 9) and selectivity without inertia in the heating mints by using microwave, revolutionizing the vegetable oil extraction process [19]. Their work has been the subject of a study Patent in Europe and the United States. Microwave drying generally has enough benefits including speed, uniformity of the dried material and more effectiveness in terms of energy transfer compared to convection (forced) and infrared. accelerates moisture loss from the inside to outside of the material Microwave technology is quickly growing. Indeed, it is variously used for drying, either directly to dry agricultural products and or as an adjunct to other drying methods (convection hot air) in industry [18, 21, 22, 23]. A good practice and monitoring of the drying process is necessary to obtain good quality of cocoa beans by the formalization of the phenomenon [2]. In this regard, several empirical models (mathematical equations) were exploited and described in the literature [2, 22]. These models establish relations between reduced water content and drying time in order to obtain the characteristic curves and describing the phenomenon [24]. The aims of this work are to describe drying characteristics and to model the cocoa beans drying as an experimental tray device and microwave oven by the empirical models of thin layer.

2. Matherials and methods

2.1 Sample preparation

Thirty kilograms of fresh cocoa beans were purchased in the month of October 2013 from growers (3) Yamoussoukro (a town in central Cote d'Ivoire, West Africa) and put into fermentation for six days in banana leaves.

2.2 Drying procedure

The obtained fermented beans were removed from waste before starting the drying process. During this period, a thermo-hygrometer (Auriol IAN 71010, France) was used to raise the ambient temperature. Relative humidity and air velocity were recorded using anemometer (PCE-81 AM, France). Solar drying operation took place five hours on experimental tray of one square meter raised of one meter in relation to the ground during seven days. For artificial drying device, a microwave (Guangzhou Qualiway LTD 510630, China) at three power levels (2400W, 2800W and 3200W) was used. Thirty (30) samples of the same mass (200 g) were spreaded in thin layer of 3 to 4 cm thick in experimental tray [7, 24]. The weight loss was recorded regularly every hour using scales (Sartoruis, A200S, France) until stability thereof ie the difference between three successive weighing not more than 0.001g. For drying oven at MO, three sets of 30 samples of 200 g were dried in the three powers mentioned above. differential mass loss was regularly recorded every minute (application time) under the same conditions as above [25]. The initial and final water content was performed according to AOAC methods [26].

2.3 Mathematical modelling

The reduced water content and the drying rate were determined using the following equations (1 and 2):

$$X^* = \frac{X_t - X_e}{X_c - X_c} \tag{1}$$

$$X^* = \frac{X_t - X_e}{X_o - X_e}$$

$$\frac{dX}{dt} = \frac{X_{t+dt} - X_t}{dt}$$
(2)

Where X_t is the water content at t; Xe is the water content at equilibrium and X_0 is the initial water content [27, 28].

The table 2 below presents eleven models used to model the drying kinetics of cocoa beans in thin layer. They are semiempirical models used in the literature [22]. These equations contain coefficients that need to be adjusted from experimental data [29]. To do the calculation, a program implemented in MatLab R2014a was developed. It is based on the gradient method to estimate model coefficients and linear regressio to calculate the following statistical criteria: the coefficient of determination (R²), the reduced chi-square (chi-square), the Root Mean Square Error (RMSE), the Sum Square Error (SSE) and Mean Relative Deviation (MRD) [30]. They have been used for the selection of models that fit best the experimental values and values predicted by the model [23, 29].

Table 1

Nomenclature					
	Classifications				
a, b, c,	Drying coefficients				
RMSE	Root Mean Square Error				
MRD	Mean Relative Deviation				
SSE	Sum Square Error				
k, g, n, h	Constants drying				
N	Number of observations				
R ²	Coefficient of determination				
X^*	Reduced water content				
DM	Dry matter				
Greek					
Symbols					
χ^2	Reduce chi square				
Subsrcipts					
i	At time <i>i</i>				
e	Equilibrium				
0	Initial				
exp	Experimental				
pre	Predicted				

Table 2 Description of the empirical models in thin layer drying tested in the study

Equation N°.	Model name	Expression of the model Referen	ices
I	Newton	$X^* = Exp^{(-kt)}$	[31]
II	Page	$X^* = Exp^{(-kt^n)}$	[32]
III	Page I modified	$X^* = Exp^{((-kt)^n)}$	[24]
IV	Henderson and Pabis	$X^* = aExp^{(-kt)}$	[33]
V	Logarithmic	$X^* = aExp^{(-kt)} + c$	[34]
VI	Two term	$X^* = aExp^{(-k_0t)} + bExp^{(-k_1t)}$	[29]
VII	Two term exponential	$X^* = aExp^{(-kt)} + (1-a)Exp^{(-kat)}$	[24]
VIII	Wang and Singh	$X^* = 1 + at + bt^2$	[35]
IX	Diffusion approach	$X^* = aExp^{(-kt)} + (1-a)Exp^{(-kbt)}$	[3]
X	Verma et al.,	$X^* = aExp^{(-kt)} + (1-a)Exp^{(-gt)}$	[36]
XI	Midilli and Kucuk	$X^* = aExp^{(-kt^n)} + bt$	[37]

With a, b, c (coefficients) and g, h, k, k_0 , k_1 , n (parameters) to be determined. Statistical criteria for choosing models:

Coefficient of determination
$$R^{2} = \frac{\sum_{i=1}^{N} (X^{*}_{exp,i} - X^{*}_{pre,i})^{2}}{\sqrt{\left[\sum_{i=1}^{N} (X^{*}_{exp,i} - X^{*}_{pre,i})^{2}\right] * \left[\sum_{i=1}^{N} (X^{*}_{exp,i} - X^{*}_{pre,i})^{2}\right]}}$$
(3)

Reduced chi square:
$$\chi^{2} = \frac{\sum_{i=1}^{N} (X^{*}_{exp,i} - X^{*}_{pre,i})^{2}}{N-z}$$
 (4)

Root Mean Square Error:
$$RMSE = \left[\frac{1}{N}\sum_{i=1}^{N}(X_{exp,i}^{*} - X_{pre,i}^{*})^{2}\right]^{\frac{1}{2}}$$
 (5)

Sum Square Error:
$$SSE = \frac{100}{n} \sum_{i=1}^{N} (X^*_{exp,i} - X^*_{pre,i})^2$$
 (6)

Root Mean Square Error:
$$RMSE = \left[\frac{1}{N}\sum_{i=1}^{N}(X^{*}_{exp,i} - X^{*}_{pre,i})^{2}\right]^{\frac{1}{2}}$$
(5)
Sum Square Error:
$$SSE = \frac{100}{n}\sum_{i=1}^{N}(X^{*}_{exp,i} - X^{*}_{pre,i})^{2}$$
(6)
Mean Relative Deviation:
$$MDR = \frac{100}{n}\sum_{i=1}^{N}\left|\frac{X^{*}_{exp,i} - X^{*}_{pre,i}}{X^{*}_{exp,i}}\right|$$
(7)

3. Results and discussion

3.1 Drying characteristics

The initial water content of the cocoa beans is $53.52 \pm 2.93\%$ and is reduced to a value less than 8% at end of the drying [1, 2, 7]. The mean levels of the end of drying beans vary from 5.49 to 5.77%. They are respectively: MO 2400W (5.77 \pm 0.17%); MO 2800W (5.63 \pm 0.20%); MO 3200W $(5.60 \pm 0.14\%)$ and $5.49 \pm 0.11\%$ at the tray device. The figure 1 shows the

evolution of aerodynamic parameters during 35hours of solar drying. These are: the relative humidity which fluctuated between 52-74%, the temperature flucted to 27.4-36.2°C and the velocity air of the drying varied from 0.2-2ms⁻¹.

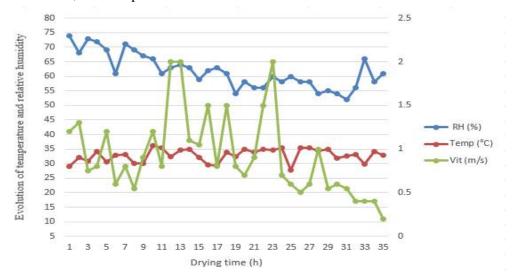


Fig. 1: Evolution of aerodynamic parameters (solar drying)

Similarly, the evolution of the temperatures of dried cocoa beans with

different powers in the microwave oven is shown in figure 2.

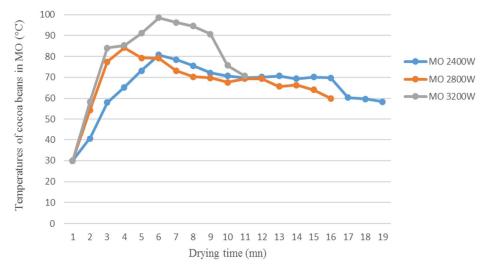


Fig. 2: Evolution of cocoa beans drying temperature in MO

The curves reflecting changes in the temperatures during microwave drying of cocoa beans generally have the same allure. The trend of evolution can be seen in six (6) minutes followed by falling to

the tenth (10th) minutes. Then some stabilization thereof is noticed until the end for MO 2400W device. At the drying MO 2800W, the temperature increases during first four (4) minutes, and then decreases

until the end of drying with a phase slight increase in the eleventh to twelfth minute. An increasing speed to phase ((3) first three minutes) followed by a lasting stable phase one (1) minute and a decrease thereof to 3200W. Following the determination of the water content of the beans after drying, successive readings of

the masses permitted to establish the curves of the differential mass loss of samples of fermented cocoa beans. They are obtained by expressing the reduced water content as a function of drying time $[X^* = f(t)]$ and are plotted for triplicates (figure 3 and 4).

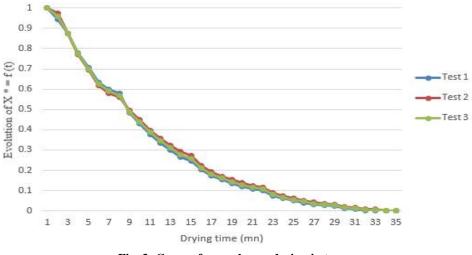


Fig. 3: Curve of cocoa beans drying in tray Test 1 MO 2400W 0.9 Test 2 MO 2400W 0.8 Test 3 MO 2400W 0.7 Evolution of X * = f(t)Test 1 MO 2800W 0.6 Test 2 MO 2800W 0.5 Test 2 MO 2800W 0.4 Test 1 MO 3200W 0.3 Test 2 MO 3200W 0.2 Test 3 MO 3200W 0.1 9 10 11 12 13 14 15 16 17 18 8 Drying time (mn)

Fig. 4: Curve of cocoa beans drying in the microwave oven

The end of the experiment is reached after thirty-five hours (35) on drying experimental tray, 16, 12 and 8 minutes in the microwave oven as shown in figures 3 and 4. All drying curves have the same shape. Three (3) drying periods are observed: the heating period, the constant

rate period and the falling rate; except that obtained at the 3200W power that has almost no heating temperature. The heating period observed during the first 2 hours of drying on tray, 4th and 3rd minute respectively for the MO 2400W and MO 2800W devices. That operates at a constant

rate of 2-25 hours of sunshine cumulated on tray, between 4-13th minute for the device MO 2400W; 3-10th minute at MO 2800W and for MO 3200W device during 1-7th minute. The third period is observed during 25-35 hours in the sun, 13-16th minute at 2400W; the 10-12th minute at 2800W and of 7-8th minute at 3200W. Thus, the maximum rate reached during drying of cocoa beans in the microwave oven is 7.59 Kg of H₂O/Kg DM/minute to 2400W; 9.19 Kg of H₂O/Kg DM/minute to 2800W; 13.12 Kg of H₂O/Kg DM/minute to 3200W and 6.24 Kg of H₂O/Kg DM/hour at sun (tray).

The drying characteristics curves fitting allow to obtain the equations of drying rate in the form of polynomial of degree 3 with the determination coefficients higher than 0.95 (0.982 for sun drying; 0.993 at 2400W; 0.984 at 2800W and 0.982 at 3200W) [24,38]. Mathematical expressions of drying rates of cocoa beans of two devices are:

```
1.078X^{*3} - 1.753X^{*2} + 1.631X^{*}; (claie)

0.665X^{*3} - 0.516X^{*2} + 0.825X^{*}; (2400W)

2.454X^{*3} - 2.995X^{*2} + 1.508X^{*}; (2800W)

2.367X^{*3} - 3.003X^{*2} + 1.563X^{*}; (3200W)
```

The drying time in the microwave oven has an incomparable application time to the sun. The drying of cocoa beans by microwave oven shows a fast decrease of the mass with the increased level of power. Dried beans in the microwave oven have higher drying rates than those dried in the sun in the descending order of power level. Dried beans in the microwave oven have higher drying rates than those dried in the sun in descending order of power level. This fast loss of mass of the different samples (beans) can be explained by the large amount of dipolar molecule such as water $(53.59 \pm 2.93\%, initial water)$ content). Their polarization then allows

them to orient themselves in the alternating electromagnetic field creating a rotational movement and resulting in the conversion of kinetic energy into heat energy dissipation [39, 40, 41]. To this end, a fast gradual rise of the temperature is observed. They evolve from: 30 to 80.2°C; 30 to 84.4°C and 30-98,5°C respectively for the MO 2400W, MO 2800W and MO 3200W (Fig. 2). The beans become source of energy for the simple reason that the heating system is in volume. In fact, the difference vapor pressure between the inside and outside of the beans is high [21]. Thus, the matter and energy spread from the inside to the outside of the product subject to radiation [18, 27, 39]. Thus, from the standpoint of speed, the microwave drying mode can be a good alternative to solar drying in experimental tray mode which moreover is strongly influenced by the weather [11].

3.2 Mathematical modelling

The table 3 below presents the estimated coefficients of the eleven (11) thin layer drying models of the experimental data used, and the accuracy of the models by comparing the settings: the R^2 , the reduced γ^2 , RMSE, the SSE and MRD (%). The analysis of the above table (2) shows that the values of the parameter R² fluctuate from 0.855 to 0.991: from 0.903 to 0.981: from 0.883 to 0.974; from 0.895 to 0.982, respectively, for the tray, MO 2400W, MO 2800W and MO 3200W. Those (values) of the reduced χ^2 fluctuate from 2.49E-04 to 0.017 for the tray; from 0.002 to 0.065 at MO 2400W; from 0.002 to 2.717 at MO 2800W and from 0.002 to 0.034 at MO 3200W. While it is recorded RMSE of 0.036 to 0.370 for drying on tray; 0.080 to 0.497 at 2400W; 0.096 to 2.760 at 2800W and 0.069 to 0.932 for the MO 3200W drying. As for the SSE, they fluctuate from 0.037 to 13.529 for solar drying; 0.004 to 7.807 at 2400W; 0.001 to 5.672 at

2800W and 0.011 to 8.247 at 3200W. Finally, the MRD fluctuate from 3.401 to 15.200 for the tray device; from 3.718 to 18.309; from 0.249 to 13.628 and from 3.070 to 13.974 in ascending order of powers in microwave oven. Based on what the model that best describes the drying kinetics thin layer is the one with the highest value of the determination coefficient (\mathbb{R}^2), low values of reduced χ^2 , RMSE, SSE and a lower MRD 10% [23, 29]. The model of the approach of diffusion is retained for solar drying (experimental tray). Those Page and Newton are retained respectively for levels

of 2400W, 3200W and 2800W in microwave oven. Other models which have been selected are reported in the literature during solar drying and would be the result of the influence of experimental conditions [8, 9, 42, 43]. Indeed, Akmel *et al*, retained the logarithmic model while Hii *et al*, a new model that is similar to Page model at two terms. This difference in selected models is due to the influence of the following parameters such as temperature, relative humidity, wind speed and initial water content of the cocoa beans [2, 24].

Table 3
Coefficients of models and statistical parameters of models choice

Model number	Devices	Coe	fficients & m	odels paran	neters	R ²	χ^2	RM SE	SSE	MRD (%)
	claie	k=0.070				0.991	2.91E-04	0.046	0.022	8.834
	2400W	k=0.078				0.975	0.003	0.112	0.274	8.544
т	2800W	k=0.115				0.974	0.003	0.096	0.067	7.708
I	3200W	k=0.072				0.966	0.014	0.161	1.135	11.346
	claie	k=0.078	n=0.091			0.982	0.014	0.315	13.523	13.782
	2400W	k=0.171	n=0.901			0.981	0.002	0.080	0.080	3.718
II	2800W	k=0.219	n=0.598			0.970	0.006	0.137	0.206	7.670
	3200W	k=0.148	n=1.029			0.982	0.002	0.069	0.107	8.496
	claie	k=0.093	n=0.148			0.978	0.002	0.119	0.174	5.702
	2400W	k=0.013	n=0.521			0.970	0.013	0.211	2.071	10.248
III	2800W	k=0.112	n=0.052			0.955	0.011	0.169	0.001	0.249
	3200W	k=0.104	n=0.080			0.948	0.010	0.141	0.021	3.070
	claie	a=1.040	k=0.009			0.881	0.012	0.304	12.903	14.128
IV	2400W	a=0.966	k=0.009			0.915	0.022	0.267	4.330	11.495
	2800W	a=0.906	k=0.010			0.894	0.025	0.263	3.094	11.208
	3200W	a=0.958	k=0.009			0.936	0.041	0.281	3.471	12.609
	claie	a=-0.654	c=0.338	k=0.135		0.977	0.014	0.232	7.533	4.906
\mathbf{V}	2400W	a=-0.324	c=0.286	k=0.157		0.980	0.031	0.263	4.980	6.157
	2800W	a=1.421	c=0.069	k=0.060		0.943	0.027	0.296	5.239	13.628
	3200W	a=-1.391	c=0.420	k=0.064		0.963	0.370	0.909	6.358	13.974
	claie	a=0.928	b=0.452	ko=0.009	k1=0.043	0.931	0.017	0.370	9.174	15.200
VI	2400W	a=1.444	b=0.150	ko=0.005	k1=0.443	0.954	0.065	0.497	7.807	14.556
	2800W	a=0.839	b=0.003	ko=0.010	k1=0.514	0.899	0.021	0.246	2.332	10.526
	3200W	a=1.363	b=1.585	ko=0.006	k1=0.105	0.974	0.348	0.932	8.247	7.237
	claie	a=0.942	k=0.009			0.881	0.011	0.289	11.578	13.907
VII	2400W	a=0.870	k=0.009			0.915	0.024	0.279	4.947	11.799
	2800W	a=0.809	k=0.010			0.894	0.301	0.291	4.431	12.044
	3200W	a=0.862	k=0.009			0.936	0.046	0.301	3.996	12.926

claie	a=-7.49E-6	b=2.39E-11			0.855	0.018	0.359	7.961	14.327
2400W	a=-1.27E-3	b=7.49E-6			0.903	0.031	0.319	6.619	12.128
2800W	a=-1.52E-2	b=2.45E-5			0.883	0.039	0.325	5.673	12.319
3200W	a=-6.96E-2	b=4.56E-3			0.922	0.055	0.33	4.799	13.138
claie	a=0.271	b=0.27	k=0.305		0.991	2.49E-04	0.036	0.037	3.401
2400W	a=0.613	b=0.162	k=0.261		0.962	0.003	0.098	0.004	4.441
2800W	a=0.401	b=0.208	k=0.174		0.971	0.007	0.148	0.602	9.477
3200W	a=0.747	b=0.132	k=0.253		0.971	0.003	0.077	0.081	7.726
claie	a=0.668	g=0.288	k=0.023		0.981	0.002	0.114	1.417	10.688
2400W	a=0.591	g=0.289	k=0.025		0.966	0.005	0.139	0.376	7.981
2800W	a=0.472	g=0.105	k=0.066		0.962	0.005	0.127	0.377	9.199
3200W	a=0.565	g=0.377	k=-0.003		0.895	0.017	0.171	1.104	10.552
claie	a=1.425	b=-0.301	k=0.119	n=0.992	0.976	0.011	0.267	9.245	13.264
2400W	a=1.308	b=-0.047	k=0.145	n=1.067	0.976	0.014	0.23	3.814	18.309
2800W	a=0.815	b=-0.698	k=0.162	n=0.671	0.887	2.717	2.760	5.016	13.001
									4.944
	2400W 2800W 3200W claie 2400W 2800W 3200W claie 2400W 2800W 3200W claie 2400W 2800W	2400W a=-1.27E-3 2800W a=-1.52E-2 3200W a=-6.96E-2 claie a=0.271 2400W a=0.613 2800W a=0.401 3200W a=0.747 claie a=0.668 2400W a=0.591 2800W a=0.472 3200W a=0.565 claie a=1.425 2400W a=1.308 2800W a=0.815	2400W a=-1.27E-3 b=7.49E-6 2800W a=-1.52E-2 b=2.45E-5 3200W a=-6.96E-2 b=4.56E-3 claie a=0.271 b=0.27 2400W a=0.613 b=0.162 2800W a=0.401 b=0.208 3200W a=0.747 b=0.132 claie a=0.668 g=0.288 2400W a=0.591 g=0.289 2800W a=0.472 g=0.105 3200W a=0.565 g=0.377 claie a=1.425 b=-0.301 2400W a=1.308 b=-0.047 2800W a=0.815 b=-0.698	2400W a=-1.27E-3 b=7.49E-6 2800W a=-1.52E-2 b=2.45E-5 3200W a=-6.96E-2 b=4.56E-3 claie a=0.271 b=0.27 k=0.305 2400W a=0.613 b=0.162 k=0.261 2800W a=0.401 b=0.208 k=0.174 3200W a=0.747 b=0.132 k=0.253 claie a=0.668 g=0.288 k=0.023 2400W a=0.591 g=0.289 k=0.025 2800W a=0.472 g=0.105 k=0.066 3200W a=0.565 g=0.377 k=-0.003 claie a=1.425 b=-0.301 k=0.119 2400W a=1.308 b=-0.047 k=0.145 2800W a=0.815 b=-0.698 k=0.162	2400W a=-1.27E-3 b=7.49E-6 2800W a=-1.52E-2 b=2.45E-5 3200W a=-6.96E-2 b=4.56E-3 claie a=0.271 b=0.27 k=0.305 2400W a=0.613 b=0.162 k=0.261 2800W a=0.401 b=0.208 k=0.174 3200W a=0.747 b=0.132 k=0.253 claie a=0.668 g=0.288 k=0.023 2400W a=0.591 g=0.289 k=0.025 2800W a=0.472 g=0.105 k=0.066 3200W a=0.565 g=0.377 k=0.003 claie a=1.425 b=-0.301 k=0.119 n=0.992 2400W a=1.308 b=-0.047 k=0.145 n=1.067 2800W a=0.815 b=-0.698 k=0.162 n=0.671	2400W a=-1.27E-3 b=7.49E-6 0.903 2800W a=-1.52E-2 b=2.45E-5 0.883 3200W a=-6.96E-2 b=4.56E-3 0.922 claie a=0.271 b=0.27 k=0.305 0.991 2400W a=0.613 b=0.162 k=0.261 0.962 2800W a=0.401 b=0.208 k=0.174 0.971 3200W a=0.747 b=0.132 k=0.253 0.971 claie a=0.668 g=0.288 k=0.023 0.981 2400W a=0.591 g=0.289 k=0.025 0.966 2800W a=0.472 g=0.105 k=0.066 0.962 3200W a=0.565 g=0.377 k=-0.003 0.895 claie a=1.425 b=-0.301 k=0.119 n=0.992 0.976 2400W a=1.308 b=-0.047 k=0.145 n=1.067 0.976 2800W a=0.815 b=-0.698 k=0.162 n=0.671 0.887	2400W a=-1.27E-3 b=7.49E-6 0.903 0.031 2800W a=-1.52E-2 b=2.45E-5 0.883 0.039 3200W a=-6.96E-2 b=4.56E-3 0.922 0.055 claie a=0.271 b=0.27 k=0.305 0.991 2.49E-04 2400W a=0.613 b=0.162 k=0.261 0.962 0.003 2800W a=0.401 b=0.208 k=0.174 0.971 0.007 3200W a=0.747 b=0.132 k=0.253 0.971 0.003 claie a=0.668 g=0.288 k=0.023 0.981 0.002 2400W a=0.591 g=0.289 k=0.025 0.966 0.005 2800W a=0.472 g=0.105 k=0.066 0.962 0.005 3200W a=0.565 g=0.377 k=0.003 0.895 0.017 claie a=1.425 b=-0.301 k=0.119 n=0.992 0.976 0.011 2400W a=1.308 b=-0.047 k=0.145 n=1.067 0.976 0.014 2800W a=0.815 b=-0.698 <th>2400W a=1.27E-3 b=7.49E-6 0.903 0.031 0.319 2800W a=1.52E-2 b=2.45E-5 0.883 0.039 0.325 3200W a=6.96E-2 b=4.56E-3 0.922 0.055 0.33 claie a=0.271 b=0.27 k=0.305 0.991 2.49E-04 0.036 2400W a=0.613 b=0.162 k=0.261 0.962 0.003 0.098 2800W a=0.401 b=0.208 k=0.174 0.971 0.007 0.148 3200W a=0.747 b=0.132 k=0.253 0.971 0.003 0.077 claie a=0.668 g=0.288 k=0.023 0.981 0.002 0.114 2400W a=0.591 g=0.289 k=0.025 0.966 0.005 0.139 2800W a=0.472 g=0.105 k=0.066 0.962 0.005 0.127 3200W a=0.565 g=0.377 k=-0.003 0.895 0.017 0.171 claie a=1.425 b=-0.301 k=0.119 n=0.992 0.976 0.011 0.267</th> <th>2400W a=-1.27E-3 b=7.49E-6 0.903 0.031 0.319 6.619 2800W a=-1.52E-2 b=2.45E-5 0.883 0.039 0.325 5.673 3200W a=-6.96E-2 b=4.56E-3 0.922 0.055 0.33 4.799 claie a=0.271 b=0.27 k=0.305 0.991 2.49E-04 0.036 0.037 2400W a=0.613 b=0.162 k=0.261 0.962 0.003 0.098 0.004 2800W a=0.401 b=0.208 k=0.174 0.971 0.007 0.148 0.602 3200W a=0.747 b=0.132 k=0.253 0.971 0.003 0.077 0.081 claie a=0.668 g=0.288 k=0.023 0.981 0.002 0.114 1.417 2400W a=0.591 g=0.289 k=0.025 0.966 0.005 0.139 0.376 2800W a=0.472 g=0.105 k=0.066 0.962 0.005 0.127 0.377 3200W a=0.565 g=0.377 k=0.003 0.895 0.017 0.171 1.104 claie a=1.425 b=0.301 k=0.119 n=0.992 0.976 0.011 0.267 9.245 2400W a=1.308 b=-0.047 k=0.145 n=1.067 0.976 0.014 0.23 3.814</th>	2400W a=1.27E-3 b=7.49E-6 0.903 0.031 0.319 2800W a=1.52E-2 b=2.45E-5 0.883 0.039 0.325 3200W a=6.96E-2 b=4.56E-3 0.922 0.055 0.33 claie a=0.271 b=0.27 k=0.305 0.991 2.49E-04 0.036 2400W a=0.613 b=0.162 k=0.261 0.962 0.003 0.098 2800W a=0.401 b=0.208 k=0.174 0.971 0.007 0.148 3200W a=0.747 b=0.132 k=0.253 0.971 0.003 0.077 claie a=0.668 g=0.288 k=0.023 0.981 0.002 0.114 2400W a=0.591 g=0.289 k=0.025 0.966 0.005 0.139 2800W a=0.472 g=0.105 k=0.066 0.962 0.005 0.127 3200W a=0.565 g=0.377 k=-0.003 0.895 0.017 0.171 claie a=1.425 b=-0.301 k=0.119 n=0.992 0.976 0.011 0.267	2400W a=-1.27E-3 b=7.49E-6 0.903 0.031 0.319 6.619 2800W a=-1.52E-2 b=2.45E-5 0.883 0.039 0.325 5.673 3200W a=-6.96E-2 b=4.56E-3 0.922 0.055 0.33 4.799 claie a=0.271 b=0.27 k=0.305 0.991 2.49E-04 0.036 0.037 2400W a=0.613 b=0.162 k=0.261 0.962 0.003 0.098 0.004 2800W a=0.401 b=0.208 k=0.174 0.971 0.007 0.148 0.602 3200W a=0.747 b=0.132 k=0.253 0.971 0.003 0.077 0.081 claie a=0.668 g=0.288 k=0.023 0.981 0.002 0.114 1.417 2400W a=0.591 g=0.289 k=0.025 0.966 0.005 0.139 0.376 2800W a=0.472 g=0.105 k=0.066 0.962 0.005 0.127 0.377 3200W a=0.565 g=0.377 k=0.003 0.895 0.017 0.171 1.104 claie a=1.425 b=0.301 k=0.119 n=0.992 0.976 0.011 0.267 9.245 2400W a=1.308 b=-0.047 k=0.145 n=1.067 0.976 0.014 0.23 3.814

4. Conclusion

The water content of the cocoa beans is less than 8% after 35 hours in sunshine. For the MO, we have respectively 16 min at 2400W, 12 min at 2800W and 8 min at 3200W. The estimated coefficients models and the statistical parameters determined describe well the cocoa beans drying kinetics showed that the model of the diffusion approach is retained for the solar drying. On the other hand, the models Page and Newton have been retained to describe the kinetics of drying thin layer of cocoa beans in electromagnetic environment with high R² values (greater than 0.95); low values of χ^2 ; RMSE; SSE and less than 10% for MRD.

5. References

- [1] AFOAKWA E., Cocoa and chocolate consumption- Are there aphrodisiac and other benefits for human health? *African Journal Clinic Nutrition*. 21(3): 107-113, (2008)
- [2] HII C.L, LAW C.L. AND CLOKE M., Modelling of thin layer drying kinetics of coca beans during artificial and natural drying. *Journal of Engineering Sciences and Technology*, 3(1): 1-10, (2008)
- [3] GOWEN A, ABU-GHANNAM N. AND OLIVIERA J., Modelling dehydratation and rehydratation of cooked soybeans subjected to combined microwave-hot air drying. Innovative

Food Science and Emerging Technologies. 9: 129-137, (2008)

- [4] BONAZZI C, DUMOULIN E. AND BIMBENET J., Le séchage des produits alimentaire. *Industrie Alimentaire Agricole*, 125 (03-04): 12-22, (2008)
- [5] AFOAKWA E, KONGOR J, TAKRAMA J. AND BUDU A., Changes and nib acidification and biochemical composition during fermentation of pulp pre-conditioned cocoa (Theobroma cocoa) beans. *International Food Research Journal*, 20(4): 1843-1853, (2013)
- [6] LAGUNES G, LOISEAU G, PAREDES J, BAREL M. AND GUIRAUD J., Study on the microflora and biochemistry of cocoa fermentation in the Dominican Republic. *International Journal of Food Microbiology*, 114: 124-130, (2007)
- [7] AKMEL D., ASSIDJO N. AND YAO B., Effet des dispositifs de séchage à l'air libre sur la qualité des fèves de cacao bord champ, *Revue Ivoire Sciences Technologies*, 11 : 45-58, (2008)
- [8] HII C., RAHMAN R., JINAP S. AND MAN Y., Quality of cocoa beans dried using direct solar dryer at different loadings. *Journal of the Science of Food and Agriculture*, 86: 1237-1243, (2006)
- [9] DIAMANTE L., IHNS R, SAVAGE G. AND VANHANEN L., A new mathematical model for thin layer drying of fruits. *International Journal of Food Science and Technology*. 45(9):1956-1962, (2010)
- [10] ASIEDU J., La transformation des produits agricoles en zone tropicale, Approche technologique. Editions Karthala (Paris) et CTA (Wageningen), 39-60, (1991)
- [11] POINTILLON J., Cacao et chocolat : production, utilisation et caractéristiques. Tech and Doc/ Lavoisier. Collection sciences et techniques agroalimentaires. Paris. 96-115, (1997)

- [12] AUGIER F., NGANHOU J., BAREL M., BENET J.C. AND BERTHOMIEU G., Réduction de l'acidité du cacao lors du séchage. *Plantations Recherche Développement*, 5(2): 127-133, (1998)
- [13] JACQUET M., VINCENT J-C., HAHN J. AND LOTODE R., Le séchage artificiel des fèves de cacao, *Café Cacao Thé*, 24(1): 43-56, (1980)
- [14] GUEHI T., ZAOULI I., BAN-KOFFI L., FAE M. AND NEMLIN J., Performance of different drying methods and their effects on the chemical quality attributes of raw cocoa material. *International Journal of Sciences and Technology*, 45: 1564-1571, (2010)
- [15] AFOAKWA E., PATERSON A., FOWLER M. AND RYAN A., Flavor formation and character in cocoa and chocolate. *Critical Review in Food Sciences and Nutrition*. 48: 840-857, (2008)
- [16] DERYA A. AND MEHMET M., Study the effect of sun, oven and microwave drying on quality of oinion slices, *Food Sciences and Technology*, 43: 1121-1127, (2010)
- [17] CHEKROUNE M., 2009. Etude comparative de deux types de séchage (convection et microonde) par application des plans d'expériences : Cas des fruits de datte, Master, Université M'Hamed Bougara Boumerdes, Algérie, 127 p. (2009)
- [18] KONE K., Amélioration de la qualité de la tomate séchée par microondes assisté par air chaud avec pilotage de la puissance spécifique. Thèse de Doctorat, Paris Tech, 168p, (2011)
- [19] LUCHESSI M., Extraction sans solvant assistée par micro-onde. Conception et application à l'extraction des huiles essentielles. Thèse de Doctorat, Université de la Reunion, France. 146 p, (2005)
- [20] WANG J., WANG J. AND YU Y., Microwave drying characteristics and dried quality of pumpkin. *International Journal of Food Science and Technology*, 42(2): 148-156, (2007)
- [21] KRYSIAK W., Effects of convective and microwave roasting on the physicochemical properties of cocoa beans and cocoa butter extracted from this material. *Grasas Y Aceites*. 62(4): 467-478, (2011)
- [22] HARISH A., RASHMI M., KRISHNA M., BLESSY B. AND ANANDA S., Mathematical modeling of thin layer microwave drying kinetics of elephant foot yam (Amorphophallus paeoniifolius). *International Food Research Journal*, 21(3): 1081-1087, (2014)
- [23] SOROUR H. AND EL-MESERY H., 2014. Effect of microwave and infrared radiation on drying of onion slices. *International Journal of Research in Applied*, 2(5): 119-130, (2014)

- [24] AKMEL D., ASSIDJO N., YAO B. AND KOUAME P., Mathematical Modelling of Sun Drying Kinetics of Thin Layer Cocoa (Theobroma Cacao) Beans, *Journal of Applied Sciences Research*, 5(9): 1110-1116, (2009)
- [25] BELAHMIDI M., BELGHIT A., MRANI A., MIR A. AND KAOUA M., Approche expérimentale de la cinétique de séchage des produits agro-alimentaires. *Revue Générale de Thermique*, 380-381: 444-453, (1993)
- [26] AOAC, Official methods of analysis (18th ed.), Association of Official Analytical Chemists. Washington, DC, Moisture Content in Plants, 1: 949, (2005)
- [27] WANG J. AND SHENG K., Far infrared and microwave drying of peach. *Lebensmittel-Wissenschaftund-Technologie*, 39: 247-255, (2006) [28] OZBEK B. AND DADALI G., Thin-layer drying characteristics and modeling of mint leaves undergoing microwave treatment. *Journal of Food Engineering*, 83(4): 541-549, (2007)
- [29] ROBERTS J., KIDD D. AND PADILLA-ZAKOUR O., Drying kinetics of grape seeds, *Journal of Food and Engeneering*, 89: 460-465, (2008)
- [30] GRIVA I., NASH G. AND SOFER A., Linear and Nonlinear Optimization, Edition SIAM, 581p, (2009)
- [31] YALDIZ O., ERTEKIN C. AND UZUN H.B., Mathematical modelling of thin layer solar drying of sultana grapes. *Energy*, 26: 457-465, (2001)
- [32] JURENDIC T., Determination of controlling resistance to moisture transfer during drying. *Journal of Food Sciences Technologies*. 4(1): 34-45, (2012)
- [33] AKPINAR E.K., BICER Y. AND YILDIZ C., Thin layer drying of red pepper. *Journal of Food Engineering*, 59(1): 99-104, (2003)
- [34] TOGRUL I. AND PEHLIVAN D., Modeling of thin layer drying of some fruits under open-air sun drying process. *Journal of Food Engineering*, 65: 413-425, (2004)
- [35] WANG C. AND SINGH R., Use of variable equilibrium moisture content in modelling rice drying. ASAE Meeting paper N^o 78-6505, St. Joseph, (1978)
- [36] VERMA L., BUCKLIN R., ENDAN J. AND WRATTEN F., Effects of drying air parameters on rice drying models. Transactions of the ASAE, 28: 296-301, (1985)
- [37] MIDILLI A. AND KUCUK H., Mathematical modelling of thin layer drying of pistachio by using solar energy. *Energy Conversion and Management*, 44(7): 1111-1122, (2003)

- [38] TOUATI B., Etude théorique et expérimentale du séchage solaire des feuilles de la menthe verte (Mentha viridis). Thèse de l'Institut National des Sciences Appliquées de Lyon, France, p13, (2008)
- [39] LUCCHESSI M., CHEMAT F. AND SMADJA J., Solvent-free microwave extraction of essential oil from aromatic herbs: comparison with conventional hydro-distillation. *Journal of Chromatography A*, 1043: 323-327, (2004)
- [40] SARIMESELI A., Microwave drying characteristics of coriander (*Coriandrumsativum* L.) leaves. *Energy Conversion and Management*, 52: 1449-1453, (2011)
- [41] ARIKAN M., AYHAN Z., SOYSAL Y. AND ESTURK O., 2012. Drying characteristics and quality parameters of microwave-dried grated carrots. *Food Bioprocess Technology*, 5: 3217-3229, (2012)
- [42] DOYMAZ I., Sun drying of figs: an experimental study. *Journal of Food Engineering*.71, 403-407, (2005)
- [43] JAYAS D.S., CENKOWSKI S., PABIS S. AND MUIR W.E., Review of thin layer drying and wetting equations. *Drying Technology*, 9(3): 551-588, (1991)