



THE EFFECT OF LECITHIN ON ALVEOGRAPH CHARACTERISTICS, BAKING AND SENSORIAL QUALITIES OF WHEAT FLOUR

*Georgiana Gabriela CODINĂ¹, Silvia MIRONEASA¹

¹Faculty of Food Engineering, Stefan cel Mare University, Suceava, Romania, <u>codina@fia.usv.ro; silviam@fia.usv.ro</u> *Corresponding author Received 10 January 2013, accepted 26 February 2013

Abstract: Lecithin is a natural surfactant, which could be used like bread improver in order to improve dough rheological behavior, bread quality characteristics and it sensorial properties. The aim of this study was to investigate the effect of lecithin which was added in different doses (0.1-0.5%) into flour with a very good quality for bread making on dough rheological properties and bread quality. Dough rheological properties measured were dough resistance (P), dough extensibility (L), index of swelling (G), baking strength (W) and configuration ratio (P/L) using a Chopin Alveograph. The presence of lecithin influences the alveogram characteristics by increasing dough resistance, baking strength, the configuration ratio P/L and by decreasing dough extensibility and index of swelling. The bread quality characteristics like loaf volume, porosity and elasticity were improved by lecithin addition. Also, bread sensorial characteristics like external appearance, crust aspect, firmness and taste were better evaluated in the sample with lecithin addition. Therefore, by using lecithin on bread making, the effects of baked products are visible in terms of loaf volume, porosity and elasticity increasing, the freshness preserving, as well as the crumb structure improvement. All the results obtained in this study suggested that lecithin can be used in small concentrations as an excellent improver in bread making.

Keywords: lecithin, rheological properties, bread characteristics, wheat flour

1. Introduction

The lipids content in wheat flour is minor and varied between 1.5% and 2.0% most of them being located in the endosperm, germ and aleurone tissue of the wheat kernels [1]. It has been demonstrated that the lipid fractions may be involved in the glutenic complex either through hydrophilic bonds or through hydrophobic interactions. As far as starch-lipid interacttions are concerned, the lipid fractions appear as inclusions in the matrix of amylase polyglucans or are chemically tied to carbohydrates [2]. The three main sources of lipids in a typical bread formula are wheat flour, shortening and surfactants [3]. Lecithin, a mixture of phosphatidylcholine, phosphatidylethanolamine, and phosphatidylinositol [4] is a naturally surfactant frequently used in bread making. This type of polar lipid is one of the most widespread phospholipids in nature and is contained in practically all living cells [5]. It can be isolated on an industrial scale from plant sources like soybean, rapeseed, sunflower, e.g. and can be used as improvers in breadmaking, in concentrations up to 6 g/kg of flour [6]. Because of its phospholipids content it can act as emulsifiers, viscosity regulators and dispersing agents [7] in bread making and it improve dough fermentation behaviour, the wheat flour dough rheological properties [8], bread quality characteristics like loaf volume, crumb structure and bread preservation [6] and desirable textural properties such as tenderness, richness, and improved mouth feel [9].

The aim of the present study was to investigate the effect of lecithin on wheat flour with a very good potential for breadmaking like raw material. The objectives were to (1) investigate the effect of lecithin on Alveograph rheological characteristics of wheat flour dough chosen like raw material; (2) to determine the bread characteristics (loaf volume, porosity, and elasticity) made with different addition levels of lecithin, and (3) to asses the bread sensorial characteristics made with and without exogenous dose of lecithin addition.

2. Materials and methods

The experiments were carried out on a very good flour quality for bread making. Like flour improver was used crude lecithin from S.C. Enzymes@Derivates Romania (Costişa, Neamţ, România).

The physical-chemical composition of the control flour was analysed according to Romanian standards methods: SR 90:2007, SR EN ISO 3093:2007, SR EN ISO 2171:2002, SR ISO 711:1999, SR 13013-3:1994. The determined values of its physical-chemical properties are the following: acidity 2.2, wet gluten content 27.2 %, gluten deformation index 8 mm, falling number 296 s, ash content 0.64%, humidity 14.3% and protein content 12.42%.

The rheological properties of the control sample and of the flours with different addition levels of lecithin were made on Chopin Alveograph according to SR ISO 5530-4:2005. The parameters obtained from the Alveograph curve are: P, the maximum pressure needed to blow the dough bubble, expresses dough resistance; L, length of the curve, expresses dough extensibility; P/L, configuration ratio of the Alveograph curve; G, index of swelling; W, baking strength (surface area of the curve) [10].

Starting from the flour chosen like row material in experiments, different doses of lecithin were used as follows:

- ➤ M control sample (sample, without exogenous lecithin);
- P1 sample, with 0.1% addition level of lecithin;
- P2 sample, with 0.2% addition level of lecithin;
- P3 sample, with 0.3% addition level of lecithin;
- P4 sample, with 0.4% addition level of lecithin;
- P5 sample, with 0.5% addition level of lecithin.

Bread quality characteristics were determined according to SR 91:2007 (ref.). Sensory characteristics for the bread with lecithin addition, that had the best score for the bread making characteristics, compared with the control sample, was selected. The representative sensorial attributes of bread qualities in conformity with the method described by [11] - the Romanian diagram of evaluation for determining bread quality up to 20 points were: external appearance, crust aspect, firmness, flavor and taste.

Statistical analysis. All analyses were carried out in duplicates and the data obtained were analyzed using Excel software. Values of the parameters are expressed as the mean \pm standard deviation to a confidence interval of 95%.

3. Results and discussion

Dough rheological characteristics measurement by Alveograph

GEORGIANA GABRIELA CODINĂ, SILVIA MIRONEASA, THE EFFECT OF LECITHIN ON ALVEOGRAPH CHARACTERISTICS, BAKING AND SENSORIAL QUALITIES OF WHEAT FLOUR, Food and Environment Safety, Volume XII, Issue 1 – 2013, pag. 59 - 63

Table 1 shows the flour parameters samples with and without lecithin addition recorded by the Alveograph device. The curves performed by dough rheological behaviour through Alveograph method are shown in Fig. 1.

Table 1

Parameters	Symbol	Samples					
		Μ	P1	P2	P3	P4	P5
Maximum pressure (mm)	Р	76 ± 0.1	84 ± 0.1	94 ± 0.1	113 ± 0.2	117 ± 0.2	121 ± 0.2
Extensibility (mm)	L	85 ± 0.2	81 ± 0.2	76 ± 0.1	66 ± 0.2	64 ± 0.1	64 ± 0.1
Swelling index (mm)	G	20.5 ± 0.1	20.0 ± 0.1	19.4 ± 0.2	18.1 ± 0.1	17.8 ± 0.2	17.8 ± 0.2
Deformation energy (10^{-4} J)	W	211 ± 1	225 ± 2	252 ± 1	264 ± 1	275 ± 1	286 ± 1
Alveograph ratio	P/L	0.89	1.04	1.24	1.71	1.83	1.89

Alveograph characteristics of flour samples with and without lecithin addition

As it can be seen from the Table 1 data the amphiphilic nature of lecithin addition in wheat flour dough conducted to an increase of dough strength in the way of a higher tenacity compared to a lower extensibility which resulted in an increase of the Alveograph ratio P/L from 0.89 to 1.89. Lecithin by it lipophilic and hydrophilic part may form transversal bindings between granular starch and gluten and between gliadin and glutenin forming lipoprotein complexes between starch, gluten and other hydrophobic components. Depending on the binding's

complexity it can be formed cross-links which contribute to dough compaction and stabilization and to the formation of the interface resistant films to gas expansion. The dough strengthening effect of lecithin it may be caused by displacement of the flour lipid binding by lecithin in the dough

system. Binding of their lipophilic part to proteins during mixing increases protein aggregation and dough manageability [3]. This fact may predict good dough handling properties and a large fermentation tolerance, especially during final proof [8].

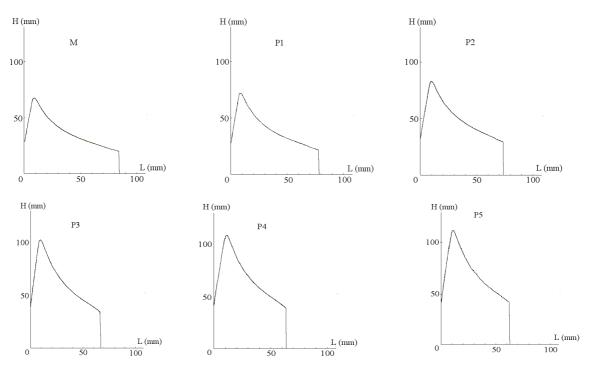


Figure 1. Alveograms of the analyzed samples (M, P1, P2, P3, P4, P5)

GEORGIANA GABRIELA CODINĂ, SILVIA MIRONEASA, THE EFFECT OF LECITHIN ON ALVEOGRAPH CHARACTERISTICS, BAKING AND SENSORIAL QUALITIES OF WHEAT FLOUR, Food and Environment Safety, Volume XII, Issue 1 – 2013, pag. 59 - 63

Bread making characteristics

Bread loaf volume, porosity and elasticity of the samples with and without lecithin addition are shown in Figure 2. With the increase dose of lecithin addition, loaf volume, porosity and elasticity increase up to 0.3% lecithin addition, for all the samples the values obtained being higher compared to the control one. This positive effect of lecithin on bread characteristics is due especially to its phospholipids content [6]. The phospholipids increase the dough ability of gas-retaining which depends on the foaming properties and stability of the aqueous phase in dough influenced by them [12]. Also phospholipids play an important role in maintaining a stable gas cell structure via its interaction with protein at the gas/liquid interface of liquid lamellae surrounding gas cells in the bread dough [1].

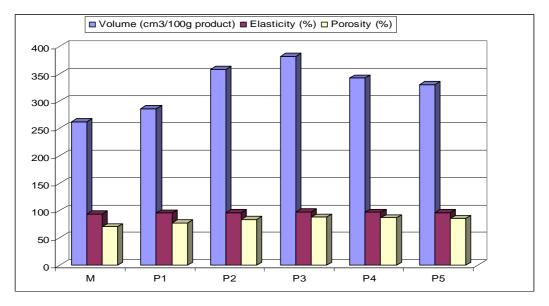


Figure 2. Loaf volume, elasticity and porosity of analyzed samples

Bread sensorial characteristics

The sensorial characteristics of the control sample (M) and of the sample with 0.3% addition level of lecithin (P3) are shown in Figure 3. The bread supplemented with lecithin presented a better evaluation appearance, regarding external crust aspect, firmness and taste. The crumb structure became more uniform, less gumminess with a brighter color. This fact is explainable because water absorption and swelling of the granules is postponed through interaction of lecithin with starch during baking, which creates a softer crumb structure [3], and therefore improve the bread firmness and its external appearance.

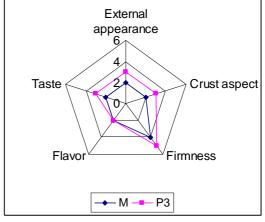


Figure 3. Sensory evaluation of wheat bread samples

GEORGIANA GABRIELA CODINĂ, SILVIA MIRONEASA, THE EFFECT OF LECITHIN ON ALVEOGRAPH CHARACTERISTICS, BAKING AND SENSORIAL QUALITIES OF WHEAT FLOUR, Food and Environment Safety, Volume XII, Issue 1 – 2013, pag. 59 - 63

4. Conclusions

Flour replacement at different levels (0.1-0.5%) by lecithin significantly changes the measured dough properties by an Alveograph device. Lecithin reduced the dough extensibility and increase dough resistance in the Alveograph, which indicates its strengthened effect on the dough. Regarding the effects that lecithin has on the baking quality characteristics, we concluded that for a 0.3% dose of lecithin addition, we obtained the best quality in terms of bread characteristics.

5. Reference

- [1]. SUN H., YAN S., JIANG W., LI G., MACRITCHIE F., Contribution of lipid to physicochemical properties and Mantoumaking quality of wheat flour, *Food Chemistry*, 121. 332-337 (2010)
- [2]. LEAHU A., CODINĂ G.G., MIRONEASA S., ROŞU A.I., Effects of A2 phospholipase on dough rheological properties and bread characteristics, *Food and Environment Safety*, X. 66-71 (2011)
- [3]. PAREYT B., FINNIE S.M., PUTSEYS J.A., DELCOUR J.A., Lipids in bread making: Sources, interactions, and impact on bread quality, *Journal of Cereal Science*, 54. 266-279 (2011)
- [4]. AI, Y., HASJIM J., JANE J.L., Effects of lipids on enzymatic hydrolysis and physical properties of starch, *Carbohydrate Polymers*, 92. 120-127 (2013)
- [5]. CAMPANELLA L, PACIFICI F., SAMMARTINO M.P., TOMASSETTI M., A new organic phase bienzymatic electrode for lecithin analysis in food products, *Bioelectrochemistry and Bioenergetics*, 47. 25-38 (1998)
- [6]. HELMERICH G., KOEHLER P., Functional properties of individual classes of phospholipids in breadmaking, *Journal of Cereal Science*, 42. 233-241 (2005)
- [7]. COMAS D.I., WAGNER J.R., TOMÁS M.C., Creaming stability of oil in water (O/W) emulsions: Influence of pH on soybean protein-lecithin interaction, *Food Hydrocolloids*, 20. 990–996 (2006)
- [8]. STAMPFLI L., NERSTED B., MOLTEBERG E.L., Effects of emulsifiers on farinograph and

extensograph measurements, *Food Chemistry*, 57. 523-530 (1996)

- [9]. HUSCHKA B., BONOMI F., MARENGO M., MIRIANI M., SEETHARAMAN K., Comparison of lipid effects on structural features of hard and soft wheat flour proteins assessed by front-face fluorescence, *Food Chemistry*, 133. 1011-1016 (2012)
- [10]. CODINĂ G.G., MIRONEASA S.. MIRONEASA C., POPA C.N., TAMBA-BEREHOIU R., Wheat flour dough Alveograph characteristics predicted by Mixolab regression models, Journal of the Science of Food and Agriculture, 92. 638-644 (2012)
- [11]. BORDEI D., BAHRIM G., PÂSLARU V., GASPAROTTI C., ELISEI A., BANU I., GEORGESCU L., CODINĂ G., Quality control in bakery industry - Methods of analysis, ACADEMICA, Galati, 783 p, (2007)
- [12]. UKAI T., URADE R., Cooperation of phosphatidylcholine with endogenous lipids of wheat flour for an increase in dough volume, *Food Chemistry*, 102. 225-231 (2007)
- [13]. SR 90:2007. Wheat flour. Analysis method, Standardization Association of Romania (ASRO), Bucharest, Romania
- [14]. SR EN ISO 3093:2007. Wheat, rye and respective flours, durum wheat and durum wheat semolina - Determination of the Falling Number according to Hagberg-Perten, Standardization Association of Romania (ASRO), Bucharest, Romania
- [15]. SR EN ISO 2171:2002. Cereals, pulses and by-products - Determination of ash yield by incineration, Standardization Association of Romania (ASRO), Bucharest, Romania
- [16]. SR ISO 711:1999. Cereals and cereal product. Determination of moisture content (Basic reference method), Standardization Association of Romania (ASRO), Bucharest, Romania
- [17]. SR 13013-3:1994. Cereal, milled cereal and panification products, biscuits and flour pastes. Raw protein determination, Standardization Association of Romania (ASRO), Bucharest, Romania
- [18]. SR ISO 5530-4:2005. Wheat flour (*Triticum aestivum L.*). Physical chraracteristics of doughs. Part 4: Determination of rheological properties using an alveograph, Standardization Association of Romania (ASRO), Bucharest, Romania
- [19]. SR 91:2007. Bread and fresh pastry products. Methods of analysis, Standardization Association of Romania (ASRO), Bucharest, Romania

GEORGIANA GABRIELA CODINĂ, SILVIA MIRONEASA, THE EFFECT OF LECITHIN ON ALVEOGRAPH CHARACTERISTICS, BAKING AND SENSORIAL QUALITIES OF WHEAT FLOUR, Food and Environment Safety, Volume XII, Issue 1 – 2013, pag. 59 - 63