# MORPHOLOGICAL COMPARISON OF THREE ASIAN NATIVE HONEY BEES (APIS CERANA, A. DORSATA, A. FLOREA) IN NORTHERN VIETNAM AND THAILAND

N.V. NIEM and L. Q. TRUNG Vietnam Bee Research and Development Center Long ha, Dongda, Hanoi, Vietnam

#### ABSTRACT

Three species of Asian native honey bees (*Apis cerana, A. florea* and *A. dorsata*) from northern Vietnam and Thailand were morphologically analyzed for investigations on their geographic variations and relations. In Vietnam, samples were collected from feral and managed colonies. In Thailand, the collections were from feral colonies or from field bees on flowers. Morphological analysis was carried out, using measurements common to honeybee taxonomy. Measured characters were done under stereomicroscope with an ocular micrometer. ANOVA program and multivariate statistical analyses were applied for treating the data. Overall, *A. cerana* populations in northern Vietnam are significantly morphologically different than from those in Thailand. It may be due to their different geographic locations between the Thai and Vietnamese populations of *A. cerana*. *A. florea* bees from Vietnam are generally bigger in size than those from Thailand, but the differences are uncertain. In contrast, the body size of *A. dorsata* populations from Thailand are bigger than those from Vietnam. However, these differences are also not significant. It is necessary to take further comparative investigations of these bee species from both countries.

Key words: Honey bee/Apis cerana/Apis dorsata/ApisJlorea/moif>ho\ogy

## INTRODUCTION

In the genus *Apis*, eastern honey bees (*Apis cerana*), giant honey bees (*Apis dorsata*), and dwarf honey bees (*Apis florea and Apis andreniformis*) are native to many countries in Southeast Asia. These bee species play an important role in producing large amount of valuable products for people and in pollinating agricultural crops. However, their value is not well documented. The studies of their biological and economic characteristics being useful for strains improvement are less than those of European honey bees (*A. mellifera*).

A few publications relate to geographical variations and distribution of these honey bee species in different parts of Southeast Asia. Ruttner (1988) reviewed the geographical distribution of *A. dorsata, A. cerana, A. florea* in Asia. Verma (1990) made an extensive investigation on the distributions *of A. cerana* in India. Peng *et al.* (1989) reviewed studies on the biology and distribution of races of *A. cerana* in China. A morphological analysis of *A. cerana* and *A. nigrocincta* populations from Southeast Asia has been taken by Damus and Otis (1997). Rinderer *et al.* (1995) published data on comparative morphology of the dwarf honey bees in Southeast Thailand and Palawan, Philippines. Wongsiri *et al.* (1993) carried out a comparative investigation of some biological characteristics of *A. cerana* bees in China, Thailand and their hybrids for the purpose of using biological measures to control *Varroa* parasitic mites.

## BIOTROPIA No. 14, 1999

Therefore, at present, there is a big gap in information on the genetic biodiversity of Asian native honey bees. It is not clear how many subspecies and ecotypes of these native bee species exist in Southeast Asia and how they are related to each other.

The purpose of this paper is to present some preliminary results on comparative morphology of the three honey bee species: *A. cerana, A. florea* and *A. dorsata* in Vietnam and Thailand to contribute basic information on certain morphological parameters.

## MATERIALS AND METHODS

In Vietnam, samples of the three honey bee species were collected from locations of four provinces in the North (Haiphong, Laichau, Hoabinh, Nghean). At each location, four to six colonies were sampled. From each single colony, a sample of 40'-60 worker bees was collected.

In Thailand, *A. cerana* samples were collected in Bangkok, partly from a feral colony, partly from field bees on flowers in the gardens. *A. florea* bees were also collected on flowers. *A. dorsata* bees were sampled in Nan Province by using high voltage light trap to attract the bees from 14 colonies in one tree to the light. This sample should contain bee individuals from different colonies.

The sampled bees were killed with hot water (around 90°C) to obtain their stretched proboscis, then they were preserved in 70% ethanol. Thirty worker bees of each location (five to ten bees per sample) were selected and analyzed morphologically on temporary slide preparations. The following morphological measurements were recorded:

1. Length of proboscis	8. Length of basitarsus
2. Width of prementum	9. Width of basitarsus
3. Length of forewing	10. Tergite 3, longitudinal
4. Width of forewing	11. Tergite 3, transverse
5. Cubital index	12. Stemite 3, longitudinal
6. Length of femur	13. Stemite 3, transverse
7. Length of tibia	14. Wax plate of sternite 3, longitudinal
-	15. Wax plate of sternite 3, transverse

The measurement was done according to the Ruttner's methods (1988), using a stereomicroscope with an ocular micrometer. For most parts, numbers presenting lengths or widths of various structures are in millimeters.

The data were analyzed using ANOVA program, and the Student's t test was used to test the null hypothesis from the two equal sources of data. A clustering analysis was also applied to analyze the relationship between two honey bee populations, and establish their tree diagrams.

#### RESULTS

The results of morphometric measurements from these honey bee species are presented in Table 1. The results show that the body size *of A. cerana* in Vietnam was bigger than that in Thailand. Of the 15 measured characters, the values of 11 characters were significantly bigger (1, 3, 4, 5, 6, 8, 9, 10, 11, 12, 13, 14) particularly the cubital index, while the width of prementum and forewing were smaller.

The body size of *A. florea* in Vietnam was also bigger than those from Thailand. However, these differences were not clear. Six characters (3, 4, 5, 6, 12, 14) of the bees from Vietnam were significantly larger than those from Thailand. The remaining characters were slightly larger (10, 13), equal (2,7,9, 15) or smaller (1, 8, 11). In contrary to *A. cerana* and *A. florea*, the body size of *A. dorsata* in Thailand was bigger than those from Vietnam. Qf 15 measured characters, the value of 11 characters of *A. dorsata* in Thailand were higher (2, 3, 4, 5, 6, 7, 8, 11, 12, 14, 15), one character was equal (10) and three characters were smaller (1, 9, 13). Interestingly, while the cubital index of *A. cerana* and *A. florea* in Thailand were significantly bigger than those in Vietnam, this character in *A. dorsata* of both countries was not significantly different.

## DISCUSSIONS

The differences in body parts between *A. cerana* populations from Vietnam and Thailand are reasonably significant. Twelve larger measured characters of *A. cerana* in Vietnam indicate that these two honey bee populations may be considered as separating geographical groups. According to Ruttner(1988), the characters that can be considered to distinguish bee populations into subspecies levels are lengths of basitarsus, tergite 4, sternite 3, wax plate transverse of sternite 3, and cubital index. In this study, all these characters are significantly different between the two populations. The tree linkage diagram analysis (Figure 1-a) shows the bee population in Vietnam is also clearly distinguished from that in Thailand. All the Vietnamese bee populations are ranged in a distinct group (from 1 to 15) separated from the Thai group (from 16 to 30) and there is no overlap between them.

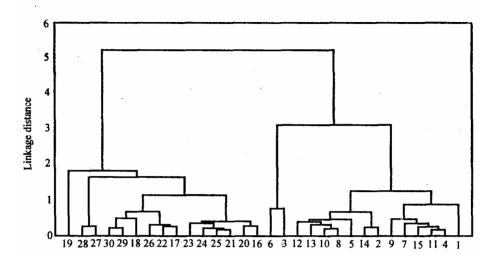
Our data support the Ruttner's (1988) statement that *A. cerana* can be distinguished into two subspecies: *A. cerana cerana* and *A. cerana indica*. The former includes the bees of Vietnam, Afghanistan, Pakistan, North India and China. The later includes the bees of Thailand, Malaysia, Myanmar, Bangladesh, Sri Lanka and South India, Indonesia, Philippines. Comparing these results to the data of Peng *et* a/.(1989) and Verma (1990), it is recognized that the *A. cerana* bees from Vietnam are closer to the bees in Southern Yunnan (China) and Nepal, while *A. cerana* bees from Thailand are closer to the bees in Southern India.

		Api	Apis cerana		dy	Apis florea		idV	Apis dorsata	
	Character	Vietnam	Thailand		Vietnam	Thailand		Vietnam	Thailand	
-	Length of proboscis (mm)	4.91±0.017	4.82±0.029	*	3.45±0.026	3.57±0.020	*	6.56±0.032	6.54±0.022	su
7	Width of prementum (mm)	0.73±0.006	0.73±0.005	ns	0.56±0.007	0.56±0.007	su	0.83±0.037	0.91±0.007	su
ŝ	Length of forewing (mm)	8.16±0.027	7.93±0.032	*	6.76±0.034	6.11±0.117	*	12.96±0.044	13.14±0.041	*
4	Width of forewing (mm)	2.83±0.011	2.78±0.016	*	2.31±0.010	2.24±0.009	*	4.47±0.012	4.55±0.016	*
Ś	Cubital index	3.492±0.099	2.973±0.125	*	3.57±0.198	2.802±0.079	*	6.750±0.239	7.172±0.253	su
9	Length of femur (mm)	2.32±0.099	2.31±0.007	ns	$1.27\pm0.009$	$1.66\pm0.008$	*	3.23±0.008	3.26±0.008	su
٢	Length of tibia (mm)	2.86±0.009	2.87±0.014	su	2.19±0.009	2.19±0.008	su	4.19±0.015	4.25±0.010	*
~	Length of basitarsus (mm)	$1.82\pm0.008$	$1.72\pm0.007$	*	1.36±0.006	1.37±0.008	su	2.96±0.013	2.99±0.015	ns
6	Width of basitarsus (mm)	1.03±0.006	1.00±0.007	*	0.66±0.006	0.66±0.006	su	1.39±0.007	1.33±0.012	*
10	Tergite 3. longitudinal (mm)	8.37±0.033	8.02±0.025	*	5.90±0.028	5.88±0.024	su	$10.25\pm0.034$	10.25±0.031	su
Ξ	Tergite 3, transverse (mm)	$1.78\pm0.008$	1.68±0.007	*	$1.34\pm0.007$	$1.36\pm0.009$	su	2.82±0.011	2.88±0.030	*
12	Sternite 3, longitudinal (mm)	4.68±0.016	4.41±0.017	*	3.06±0.013	3.01±0.015	*	5.59±0.016	5.75±0.019	*
13	Stemite 3, transverse (mm)	$2.09\pm0.008$	$2.04\pm0.019$	*	1.67±0.008	1.66±0.009	su	3.82±0.018	3.76±0.012	*
14	Wax plate of ster. 3, longi. (mm)	$2.02\pm0.008$	1.91±0.012	*	1.38±0.008	1.28±0.007	*	2.57±0.009	2.61±0.015	*
15	· ·	$1.02\pm0.006$	1.02±0.007	us	0.76±0.013	0.75±0.008	su	1.69±0.009	1.70±0.011	ns
•	** · Sionificant difference at P<0.01 * · Sionificant difference at P<0.05 ns · Non significant difference	Significant differ	rence at P<0.05.	N : SU	on significant dif	ference.				

Table 1. A comparison of morphometric characteristics of honey bee species from Vietnam and Thailand.

: INUIL SIGNIFICANT ULLEROCE. E, \*\* : Significant difference at P≤0.01, \* : Significant difference

BIOTROPIA No. 14, 1999



Morphological comparison of three Asian native honey bees - N.V. Niem & L.Q. Trung

Figure la Tree linkage diagram *of Apis cerana* bee populations from Northern Vietnam (1-15) and Thailand (16-30).

Overall, the body size *of A. florea* from Vietnam is slightly bigger than those from Thailand. However, the differences between these bee populations are too small to consider them as different ecotypes. The tree diagram (Figure 1-b) shows an overlap between these two populations. Therefore, it is necessary to take further studies on the relationship of these bee populations between Vietnam and Thailand.

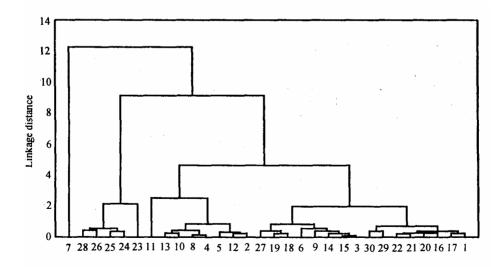


Figure Ib. Tree linkage diagram *of Apis florea* bee populations from Northern Vietnam (1-15) and Thailand (16-30).

Contrary to *A. cerana* and *A. florea, A. dorsata* bees in Thailand are bigger in body size than those in Vietnam, but the differences of the measured characters and the tree diagram analysis (Figure 1-c) could not support any distinction at the species levels between these two bee populations.

Regarding the giant honey bees (A. dorsata), Maa (1953) created a genus *Megapis* with four species: *Megapis breviligula, M. binghami, M. dorsata* and *M. laboriosa.* On the other hand, Ruttner (1988) stated that there is very little evidence to support the idea of distinguishing *A. dorsata* into different subspecies, although its distribution is in a large range of the Southeast Asian region. However, according to his opinion, *A. dorsata* in this area can be separated only into two subspecies: *A. d. breviligula* and *A. d. binghami.* In this study, the differences in morphological characteristics of *A. dorsata* populations from Vietnam and Thailand are rather low to make any conclusion at the species level of classification.

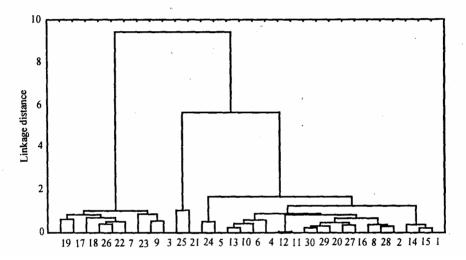


Figure Ic. Tree linkage diagram *of Apis dorsata* bee populations from Northern Vietnam (1-15) and Thailand (16-30).

## ACKNOWLEDGMENTS

We would like to thank Prof. Dr. Siriwat Wongsiri, Mrs. Wandee Wattanachaiyngcharoen (Bee Biology Research Unit, Chulalongkorn University, Thailand) and Dr. Det Wattanachaiyangcharoen, Mr. Sawang Piyapichart (Faculty of Agriculture, Natural Resources and Environmental Science, Naresuan University, Thailand) for organizing a field trip to collect samples *of A. dorsata*. We are grateful to Prof. Nguyen Dinh Hien (Hanoi Agricultural University) for helping in statistical analysis. We thank Prof. T. Q. Hoc (Vietnam National University, Hanoi) for helpful suggestions on the manuscript and the correction.

Morphological comparison of three Asian native honey bees - N.V. Niem & L.Q. Trung

#### REFERENCES

- Damus, M.S. and G.W. Otis. 1997. A morphological analysis of A. cerana F. and A. nigrocincta Smith populations from Southeast Asia. Apidologie 28:309 - 319.
- Maa, Tsing-chao. 1953. An inquiry into the systematics of the tribe Apidini or honey bees (Hym.) Treubia21(3)525-640.
- Peng, Y.S., M.E. Nasr and S.J. Loske. 1989. Geographical races of A. cerana Fabricius in China and their distribution. Review of recent Chinese publications and a preliminary statistical analysis. Apidologie 20:9 -12.
- Rinderer, I.E., B. P. Oldroyd, S. Wongsiri, H.A. Sylvester, L.I.de Guzman, J.A. Stelzer and R.M. Riggio. 1995. A morphological comparison of the dwarf honey bees of Southern Thailand and Palawan, Philippines. Apidologie 26:387-394.

Ruttner, F. 1988. Biogeography and Taxonomy of Honeybees. Springer-Verlag, Berlin.

- Verma, L.R. 1990. Honey bee resources: Biology and management: 56 69. In Beekeeping in Integrated Mountain Development. Oxford & IBH Publishing, New Delhi.
- Wongsiri, S., L. Chariya, P. Sureerat. 1993. Biological control of Varroa mite: Mass rearing biological control agent by crossing the Chinese strain Apis cerana with the Thai strain A. cerana indica by instrumental insemination. Asian Apiculture, p. 148-155.