

Annales Universitatis Paedagogicae Cracoviensis Studia Naturae, 5: 194–219, 2020, ISSN 2543-8832 DOI: 10.24917/25438832.5.13

Mohamad Hesam Shahrajabian¹, Wenli Sun¹, Qi Cheng^{1,2*}

¹Biotechnology Research Institute, Chinese Academy of Agricultural Sciences, Beijing 100081, China ²College of Life Sciences, Hebei Agricultural University, Baoding, Hebei, 071000, China; Global Alliance of HeBAU-CLS&HeQiS for BioAl-Manufacturing, Baoding, Hebei 071000, China; *chengqi@caas.cn

Chinese jujube (*Ziziphus jujuba* Mill.) – a promising fruit from Traditional Chinese Medicine

With an understanding of traditional Chinese medicine (TCM) comes a unique knowledge of Chinese herbs and fruits, as both typical ethnic foods and traditional health-promoting foods. Additionally, the exploration of Asian food culture provides historical information related to traditional Chinese medicine and the use of Chinese herbs and fruits in dietary applications (e.g. Khoshkharam et al., 2020; Shahrajabian et al., 2019 a,b, 2020 a,b; Sun et al., 2019 a,b, 2020).

The Chinese jujube (*Ziziphus jujuba* Mill. or *Z. jujuba*), which originated in China, has a history that spans more than 4,000 years and is recognised as the most important fruit species belonging to the Rhamnaceae Juss. family (Mardare et al., 2016), especially in Asia. It was first described scientifically by Carolus Linnaeus as *Rhamnus ziziphus* L., in *"Species Plantarum"* in 1753. Later in 1768, Philip Miller concluded it was sufficiently distinct from *Rhamnus* genus to merit separation into a new *Ziziphus* genus. Miller named it *Z. jujuba*, using Linnaeus's species as a name for the genus (Bean, 1988).

Chinese jujube and the similar Indian jujube (*Z. mauritiana* Lamk.) are largely used in traditional Asian medicine as super fruits (Krishna et al., 2016) – Fig. 1. Indian jujube (also belonging to family Rhamnaceae L.) is a tropical/subtropical fruit native to the northern hemisphere (Pareek, 2013). For example, Li et al. (2018) discovered that the Chinese jujube originates from sour jujube (*Z. acidojujuba* Mill.) and is an economically very important genus (Zhang et al., 2015). They also concluded that most jujube cultivars have a certain correlation with their origin, and there are obvious gene exchanges between sour jujube, Chinese and Indian jujube cultivars. Its pulp is eaten mostly fresh but may be dried or processed into confectionary recipes in bread, cakes, compotes and candy (Krška, Mishra, 2008; Mishra, Krška, 2017).



Fig. 1. Chinese jujube's dry fruit – drupe (*Ziziphus jujuba* Mill.) (Photo. M.H. Shahrajabian)

Wang and Hu (2016) reported that jujube is an important fruit in China and has attracted significant interest because of its common consumption as food, a food additive, as a flavouring and in TCM (Mahajan, Chopda, 2009). In China, a wine made from jujubes, called "*hong zao jiu*" is also produced. In a Chinese book on herbal medicine, Huangdi Neijing (475-221 BC), jujube was described as one of the five most valuable fruits in China. In Shennong Bencao Jing (300 BC-200 AD), an earlier book recording medicinal herbs, jujube was considered to be one of the superior herbal medicine that prolonged life-span by nourishing blood, improving quality of sleep, and regulating the digestive system (Chen et al., 2017). According to Gupta (2004), jujube, along with date palms and grapes, started to be domesticated on the Indian subcontinent around the year 9,000 BC, together with wheat and barley, which were cultivated from the very beginning of agriculture.

The aim of this article was to review the most important information about the Chinese jujube's (1) botanical characteristics, (2) cultivation in China and around the world, (3) variety of cultivars, (4) crop pests and (5) importance in traditional cuisine and Chinese medicine.

Ziziphus jujuba, commonly known as jujube, red date and Chinese date, is a species that has many scientific names. These names are used as synonyms – a list of synonyms and a detailed botanical description (flower, fruits and trunk, branches, culture and other characteristics) of this species can be found in the appendix (Tab. 1, points 1-2 – Appendix 1). As a species found on five continents, it is characterised by a very large variety of cultivars (Tab. 1, points 3-7 – Appendix 1), which proves it is a plant that has been used by humans for centuries. Similarly, *Z. mauritiana* is characterised by a very diverse local (customary) nomenclature, which proves that it is a plant commonly known for cultivation in various regions, especially in Asia (Tab. 2, points 1-2 – Appendix 1).

From an economic point of view, fruits are the most important raw material derived from species of the *Ziziphus* genus. There are three phases of fruit maturation of the Chinese jujube, which are based on colour, flesh firmness and composition, such as starch, sugar, acid and water. The phases are 1) white mature: the fruit is near full size and shape – the skin of the fruit is thin and changes from green to greenish white in colour, and the flesh becomes white and loose with less juice and sugar and more starch; 2) crisp mature: the fruit skin is half to fully red in colour, becomes thicker, harder and easily separated from the flesh which becomes crisp, juicy and sweet, containing more sugar and acid; and 3) fully mature: sugar content of the flesh increases rapidly and water content begins to decrease, while the flesh near the stone and fruit stalk becomes yellow and soft and the skin changes to a dark red and the fruit becomes wrinkled. These three stages of ripening determine the specific use and properties of the fruits of not only Chinese jujube but all species of this genus.

Jujubes adapt to a wide range of elevation, from 0 to 2,000 m, between latitude $18^{\circ}14'$ to 45° and longitude 76° to 124° and in soil pH 5.5 to 8.5. Jujubes may tolerate -30° C in the winter and 49° C in the summer (Miri, 2018). Eight major phenological stages have been observed for Chinese jujube: bud growth; leaf formation; leaf growth; shoot growth; formation of inflorescence; flowering; fruit formation, growth and development; fruit maturation and winter dormancy (Sapkota et al., 2020).

Jujube trees adapt to drought conditions and produce sufficient yield under severe conditions (Sülüşoğlu et al., 2014). The tree can survive with an annual rainfall of only 200 mm but, for better fruit set and fruit quality, more precipitation or supplemental irrigation is needed. Shahin et al. (2011) found that increasing water stress significantly reduced rate of stem length, number of leaves per plant, leaf area and fresh and dry weight of different plant organs. They also concluded that the Date genotype of the Chinese jujube had the highest statistically significant performance in increasing vegetative growth compared with other genotypes, when under water stress. Additionally,

this species is autogamic, so only one tree is needed for fruit-set. Additionally, jujubes are also tolerant of high salinity, alkalinity and root exposure from erosion or roots being deeply covered by blowing sand, but Chinese jujube should not be planted in the shade of other trees (Yao, 2013).

Jujube, as a nutritious fruit, is important especially for people in low-income groups because of its relatively inexpensive cost for value, compared to other available fruits. It is also a relatively less perishable fruit and its cultivation by large-scale famers can be economically beneficial and help to maintain national economic levels (Islam et al., 2016).

Jujube cultivation in China

Chinese jujube is considered an ideal economic crop for arid and semiarid areas of the temperate zone where common fruit trees do not grow well (Liu, 2010). Chinese jujube has become a leading fruit tree in the northern part of China with a total production of 4,250,000 t in 2009 with a planting area of 1,500,000 ha (Ping et al., 2012). China produces and exports more jujube than any other country in the world, and it has been estimated that more than 90 percent of the world's products made from jujube are provided by China (Zhang et al., 2012). According to the Xinjiang Statistical Yearbook 2015, there was a total planting area of 483,628 ha and yearly production of more than 2.5 million t (Chen et al., 2017).

In China, the jujube tree is popular as a woody species that reduces soil erosion while producing an economic crop in response to the government policy of changing from small grain production to conservation forestry on the Loess Plateau (Wu et al., 2013). The Henan province used to be one of the most important jujube production regions in China (Wang, Hu, 2016) – Fig. 2.

The planting area for jujube in Shanxi province exceeds 100 acres, which are mostly planted in the mountains where dry farming is the primary mode of cultivation due the severe scarcity of water for irrigation (Chen et al., 2014). Guo et al. (2017) found that wild jujube (*Ziziphus acidojujuba* Mill.) is highly tolerant to alkaline, saline and drought stress. Liu et al. (2016) also recommended that, in order to fully utilise the limited arable land and achieve fast economical returns, jujube/wheat intercropping be employed in Xinjiang Uygur Autonomous Region in China by planting wheat between the lines of jujube tree when jujube trees are young. Because of its positive ecological, economic and social benefits, the jujube/wheat intercropping system became one of the most widely applied agro-forestry systems in Xinjiang, northwest China.

Jujube production has developed at a rapid and significant pace over the past 39 years in China. Its annual production has increased more than 15 times from 1980 to 2015 from 376,000 t to over 6,000,000 t, on a fresh weight basis. Ninety percent of



Fig. 2. The major cultivation areas of jujube (Ziziphus jujuba Mill.) in China (Chen et al. 2017 - changed)

this production is concentrated in six Northern provinces, namely Hebei, Xinjiang, Shandong, Shanxi, Shaanxi and Henan (Fig. 2). Moreover, the current total growing area in China is approximately 2 million hectares. Xinjiang provinces in western China have seen a massive increase in production in the last 10 years with both the introduction of new cultivars and favourable growing conditions for producing premium quality fruit (Lin et al., 2013). The 10 leading cultivars of Chinese jujube in China and other imported cultivars are shown in the appendix (Tab. 1, points 3–4 – Appendix 1).

Jujube cultivation in different parts of the world

China is undoubtedly one of the largest producers of *Ziziphus jujuba* in the world (Chen et al., 2017; Višnjevec et al., 2019; Shahrajabian et al., 2019c). Over 40% of this plant's crop is grown in China (Fig. 3). However, other countries have shown a growing interest in producing this species, such as Egypt, Iran, Saudi Arabia, Algeria and Iraq, primarily due to the health-promoting properties of the fruit and ease of growth (Tab. 1, point 5 – Appendix 1).

In Lebanon, Jordan and other Middle Eastern countries, the fruit is eaten as snacks or alongside a dessert after a meal. In Persian cuisine, the dried drupes are known as Annab, while in Azerbaijan, it is commonly eaten as a snack and known as Innab. The

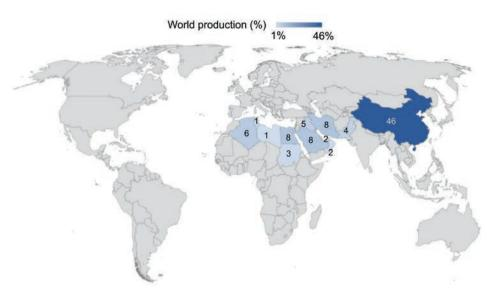


Fig. 3. World production of jujube (*Ziziphus jujuba* Mill.); additionally about 6% other countries together – Azerbaijan, USA, Korea, Australia and others (data source: Johnstone, 2017)

Turks use a similar name, hunnap. *Z. jujuba* grows in northern Pakistan and is known as Innab, commonly used in the Tibb Unani system of medicine. In India, the fruits are dried in the sun and the hard nuts are removed, then it is pounded with tamarind, red chilies, salt and jiggery. In both China and Korea, a sweetened tea syrup containing jujube fruits is available in glass jars, and canned jujube tea or jujube tea in the form of teabags is also available. Jujube has been introduced worldwide because of its high nutritional and economic values (Gao et al., 2013; Zhang, Li, 2018).

Ghazaeian (2015) concluded that climate is very important for the qualitative and quantitative characteristics of jujube. A demand for fresh jujubes continues to outweigh supply on the local markets (Johnstone, Shan, 2016). Western Australia is close to South-East Asia, thus its counter-seasonal production versus the northern hemisphere may provide an opportunity to market Australian grown fresh Chinese jujube for the increasing off-season demand in these countries. The jujube industry in Western Australia has an exciting future, as it grows well in many areas of the country. There are also many cultivars, which confirms the significant interest of local growers (Tab. 1, point 6 – Appendix 1)

Ciocarlan (2000) reported that the Chinese jujube could be found in a semi-spontaneous status in the Dobrogea region, which is located between the Danube and the Black sea in Romania; there are several places where the Chinese jujube exists in naturalised populations. In Romania, the tree was brought "via the Silk road" 2,000 years ago (Stănică, Vasile, 2008; Stănică, 2009). It is cultivated in Europe, but its primarily researches have been conducted in Romania, Italy and Macedonia (Cossio, Bassi, 2013; Johnstone, 2014; Markovski, Velkoska-Markovska, 2015; Višnjevec et al., 2019).

In North America, jujubes were found to be cultivated mainly in the southwest, southern and south-eastern states – from North and South Carolina to Florida and from Georgia to California, as well as in Pennsylvania (Yao et al., 2015). The plantation of jujube is becoming increasingly popular in this part of the world, as evidenced by its numerous cultivars (Tab. 1, point 7 – Appendix 1).

Jujube pests and other problems with fruit production

Balikai et al. (2013) described almost 130 pest species that were recorded on *Ziziphus* crops in India and specified that 177 species of insect (some of them are listed in table 3) and non-insect were recorded to be jujube pests around the world. In India, in an IPM governmental meeting in 2015, 10 pests were cited as pests of national significance: fruit flies *Carpomyia vesuviana* Costa (Diptera: Tephritidae), fruit borers *Meridarchis scyrodes* Meyr (Lepidoptera: Carposinidae), green slug caterpillars *Thosea* sp. (Lepidoptera: Limacodidae), grey caterpillars *Thiacidas postica* Walker (Lepidoptera: Noctuidae), mites *Larvacarus transitans* Ewing (Tetranychoidea: Tenuipalpidae), ber beetles *Adoretus pallens* Banchard (Coleoptera: Scarabaeoidae), grape mealybugs *Maconellicoccus hirsutus* Green (Hemiptera: Pseudococcidae), ber mealybugs *Perissopneumon tamarindus* Green (Hemiptera: Pseudococcidae), thrips *Scirtothrips dorsalis* Hood (Thysanoptera: Thripidae) and termites *Odontotermes obesus* Rambur (Isoptera: Termatidae).

III et al., 2013)				
No.	Common name	Technical name	Family	Order
Major Pests				
1.	Jujube Lead roller	Ancylis sativa Liu	Tortricidae	Lepidoptera
2.	Jujube Hairy cater- pillar	Euproctis fraternal Moore	Lymentriidae	Lepidoptera
3.	Jujube beetle	Adretus pallens Blanchard	Scarabaeidae	Coleoptera
Minor Pests				
4.	Cutworm	Agrotis biconica Kollar	Notuidae	Lepidoptera
5.	Thrip	Scirtothrips dorsalis Hood	Rambutanae	Thysanoptera
6.	Jujube looper	Achaea janata Linn.	Notuidae	Lepidoptera
7.	Jassid	Amrasca biguttula biguttula Ishida	Cicadilidae	
8.	Aphid	Aphis gossipie Glover	Aphididae	Hemiptera
9.	Jujube Gray weevil	Myllocerus discolor Boheman	Curculionidae	Coleoptera

Tab. 3. Taxonomical position and nature of various insects observed on ecosystems with jujube (Nizamani et al., 2015)

Sporadic Pest				
10.	Dusky cotton bug	Oxycareous hyalinipen- nis Costa	Lygaediae	Hemiptera
11.	Green Grasshopper	<i>Dichromorpha viridis</i> Scudder	Acrididae	Orthoptera
12.	Jujube Butter fly	<i>Tarucus balkanicus</i> Freyer	Lycaenidae	Lepidoptera
13.	Moth	Orgyia postica Wlk	Lymantriidae	Lepidoptera

In Europe, the following jujube pests were noted: *Carpomyia vesuviana*, *C. incomplete* Becker, *Bactrocera zonata* Saunders, *Ceratitis capitata* Wiedemann and *Hispa* sp., *Grammadera clara* Brunner von Wattenwyl (Balikai et al., 2013). In Romania, the most significant pests of *Z. jujuba* are *Carpomya vesuviana* and *C. incomplete* – dipterous that lay their eggs in July under the fruit epiderma, and *Carposina sasakii* Mats. – a Lepidopterous which, in China, destroys 15–20% of fruits; with other minor pests being *Ceratitis capitata*, *Cydia molesta* Busck and *Polycrosis botrana* Schuffermuller (Stănică, 1997). In field experiments, while monitoring pest incidence, several species were identified that may become a threat: *Halymorpha halys* Stal (Heteroptera: Pentatomidae), *Metcalfa pruinosa* Say (Homoptera: Flatidae), *Ceratitis capitata* and *Nezara viridula* L. (Heteroptera: Pentatomidae); in the same experiment scientists reported other potential polyphagous pests, like weevils, fruit borers and moths that insignificantly damaged the fruits (Ciceoi et al., 2017).

Hua et al. (2015) found that jujube fruit cracking has become a major concern in jujube production and it can affect fruit quality and yield and crop productivity, resulting in significant economic loss. Zeraatgar et al. (2018) concluded that salicylic acid and calcium nitrate play an important role in maintaining and extending post-harvest quality of fresh jujube fruit. These substances could cause at least a 10-day delay in the reduction of some the fruit's beneficial attributes. Disease and cracking resistant cultivars are shown in table 1, point 8 – Appendix 1.

Jujube nutritional composition and chemical constituents

Kader et al. (1982) stated that, relative to most other fresh fruits, Chinese jujubes are lower in water content and titratable acidity and higher in total sugars (mostly reducing sugars) and phenolics. The major minerals in jujube are phosphorus, potassium, calcium and manganese. In addition, there are also high amounts of sodium, zinc, copper and iron. Chinese jujubes are very rich in ascorbic acid (vitamin C) content which increase with maturation to 559 mg/100 g fresh weight. This was also confirmed in other studies (e.g. Pareek, 2013). The fruits are nutritious, being high in flavonoids and vitamins B_1 and B_2 , thus it can be considered a so-called functional food – having nutritional as well as medicinal uses (Huang et al., 2008). Rahman et al. (2018) noted that 51.99–71.75% of the Chinese jujube is edible, with the edible part containing 82.35–89.63% carbohydrates, 4.43–6.01% protein, 0.48–0.63% lipids, 2.80–4.80% polysaccharides, 45.64–88.97 mg/100 g ascorbic acid, 132.16–196.58 mg/100 g phenolics and 101.17–132.04 mg/100 g flavonoids in its dry matter. The jujube fruit is rich in mineral content and fibre, a good source of food for direct consumption and it may be a useful food additive when dried (Hendek Ertop, Atasoy, 2018; Višnjevec et al., 2019). Jujube fruit, especially in dried and powder form, can be valorised as a fortifying and hydrocolloid ingredient, due to its high carbohydrate content.

However, the content of different substances may vary depending on the breeding cultivar. Li et al. (2007) provided the proximate composition of five cultivars of Chinese jujube ('Jinsixiaozao', 'Yazao', 'Jianzao', 'Junzao', 'Sanbianhong'). In their experiment, total phenols, minerals and vitamins were determined for the fruits of these cultivars; significant variation was found for content of water (17.38-22.52%), carbohydrate (80.86-85.63%), proteins (4.75%-6.86%), lipids (0.37-1.02%), soluble fibre (0.57-2.79%), insoluble fibre (5.24-7.18%), reducing sugar (57.61-77.93%) and ash (2.26-3.01%). Glucose and fructose were identified as major soluble sugars in all five cultivars, while rhamnose, sorbitol and sucrose were also present in lower amounts. Chen et al. (2018) reported the 'Junzao' cultivar contained relatively low levels of total dietary fibre, protein, total sugar and total titratable acids. The 'Huizao' cultivar possessed an intermediate level sugar-to-acid ratio and intermediate levels of ascorbic acid. The 'Dazao' cultivar showed high levels of total dietary fibre, protein, sugar and total acids. In their experiment, principal components analysis indicated that the parameters that differentiated these jujube cultivars appeared to be the total dietary fibre, protein, total sugar, fructose, glucose, sucrose and total titratable acids.

Chen et al. (2017) noted that jujube exerts neuroprotective activity, including protecting neuronal cells against neurotoxin stress, stimulating neuronal differentiation, increasing expression of neurotrophic factors and promoting memory and learning. Flavonoid, cyclic adenosine monophosphate (cAMP) and jujuboside may potentially be the bioactive ingredients accounting for the aforesaid biological activities. These findings imply that jujube is a potential candidate for use in the development of health supplements for prevention and/or treatment of neurological diseases. Seven chemical markers found in jujube, including kaempferol 3-O-rutinoside, quercetin 3-O-rutinoside, (-)-catechin, (-)-epicatechin, swertish, spinosin and cAMP, have also been associated with neuroprotection (Fig. 4 – Appendix 2). The structures of the triterpenic acids, nucleosides and nucleobases, as well as saccharides, in jujube fruits are presented in figure 5 – Appendix 2. The appendix also contains a list of all of the most important chemical ingredients contained in jujube fruit (Tab. 1, point 9 – Appendix 1).

Traditional medicinal uses and potential health benefits of jujube

Jujube (*Zisiphus jujuba*) has been used as a TCM plant for many years for its various and numerous health benefits, including anti-inflammatory (Yu et al., 2012), anti-cancer (Plastina et al., 2012), gastro-intestinal protective (Huang et al., 2008), anti-oxidant (Cheng et al., 2012), anti-insomnia and neuro-protective (Yoo et al., 2010) properties. Jujube fruits and seeds are still used in Chinese and Korean traditional medicine and are believed to alleviate stress, according to the modern medicine industry (Mill Goetz, 2009). Among other things, jujube causes a decrease in the blood levels of glucose and lipids and causes a significant decline in triglyceride, LDL and cholesterol levels (Hemmati et al., 2015). Tahergorabi et al. (2015) reported that different parts of the jujube have been used for curing different kinds of illness such as diabetes, diarrhoea, skin infections, liver complaints, urinary disorders, obesity, fever, pharyngitis, bronchitis, anaemia, cancer, insomnia and, of course, for blood purification and tonification of the gastro-intestinal tract.

The jujube leaf, which is the main by-product of the jujube, has been used in TCM for thousands of year, to improve sleep, to nourish the heart and soothe the nerves and to reduce haemorrhaging and diarrhoea (Zhang et al., 2014; Damiano et al., 2017). Modern studies found that the jujube leaves were rich in bioactive components and have various physiological and pharmacological functions (Mahajan, Chopda, 2009; Damiano et al., 2017). The aqueous ethanol extract of the jujube leaf is used as an energetic constituent for hepatosis and wound healing in animal trials (Hovanet et al., 2016; Bai et al., 2017). Jujube-leaf green tea extracts can inhibit human hepatocellular carcinoma cells by activating AMP-activated protein kinase (AMPK) (Huang et al., 2009; Liu et al., 2017); additionally, an unidentified β -D-glucosidase inhibitor has been found in jujube leaf extract (Jo et al., 2016).

Based on Iranian traditional medicine, local healers have used powders made of the stem bark and leaves of jujube to cure wounds on different parts of the body, including oral wounds such as aphthous (Hamedi et al., 2016). Roots and bark of jujube have been used to treat dysentery; the bark has been reported to cure boils and found helpful for the treatment of diarrhoea (Mahajan, Chopda, 2009) and jujube seeds were used to cure eye diseases and help with leucorrhoea. Currently, fruits of jujube are widely used in Iranian folk medicine as an antitussive, laxative agent and blood pressure reducer (Hamedi et al., 2016). In Persian traditional medicine, jujube fruit is also used in combination with other herbal medicines to treat colds, flu and coughing.

Jujube fruit contains flavonoids, vitamins, amino acids, organic acids, polysaccharides, and microelements (Li et al., 2007, 2016), which have been found useful in spleen diseases and supporting body systems (Shen et al., 2009). Hamedi et al. (2016) found that the fruit of the jujube is digestible; is tonic; works like an aphrodisiac; is laxative; removes biliousness, burning sensations, thirst and vomiting and is also used in curing tuberculosis and blood diseases.

Beavo and Brunton (2002) found that jujube fruits contain a certain amount of cAMP, which has a positive effect on the heart muscle, nutritional myocardium and diastolic blood vessels, as well as having anti-arrhythmia and anti-platelet aggregation effects. Recent phytochemical research on jujube fruits has revealed anti-cancer, anti-inflammatory, anti-obesity, immuno-stimulating, anti-oxidant, hepato-protective and gastro-intestinal protective properties, as well as inhibition of foam cell formation in macrophages (Abedini et al., 2016; Keerthi et al., 2016; Rajopadhye, Upadhye, 2016; Alhassan et al., 2019).

Cosmulescu et al. (2017) mentioned that jujube fruits are rich in bioactive compounds (flavonoids, carotenoids and anthocyanin) and can complement a healthy human diet. Shi et al. (2018) concluded that changes in jujube fruit colour are associated with changes in antioxidant activity. Flavonoids and polysaccharides could contribute to the antioxidative effect of jujube (Choi et al., 2011).

Hoshyar et al. (2015) indicated that, among other things, *Z. jujuba* ameliorates the adverse effects of NMU carcinogenesis and could be useful, for example, in treating mammary tumours in humans. Taechakulwanijya et al. (2013) found that jujube seed extracts were not toxic to control Vero cell lines but induced cell death in Jurkat leukemia T cell lines, making them promising candidates for more elaborate studies of their anticancer mechanisms. The triterpene acids from jujube are considered active ingredients, having anti-inflammatory and anti-cancer properties (Tahergorabi et al., 2015).

Betulinic acid and jujuboside B might be the active components underlying beneficial effects on the cardiovascular system (Seo et al., 2013). Vafaei and Abdollahzadeh (2015) reported that jujube fruit extract could accelerate burn wound healing. Jujube polysaccharides are thought to be the primary active ingredient contributing to jujube's immune-modulating and hemato-poietic functions (Zhao et al., 2008). The jujube polysaccharides, composed of glucose (23%), xylose (31.3%), mannose (12.9%) and fructose (21.6%), possess antioxidant effects that may have contributed to observed positive effects (Wang, 2011). Gao et al. (2013) mentioned that jujube polysaccharides are reported to be useful in ameliorating intestinal oxidative injury resulting from ischemia and reperfusion. Additionally, it was found that taking a combination of jujube fruit and low doses of routine pharmaceutical drugs can improve and cure ulcerative colitis disease (Gheibi et al., 2018).

Generally, the vitamin and mineral content of jujube fruit helps to support cardiovascular health and enhance metabolism. The most important pharmacological properties of jujube are anti-diabetic effects, hypnotic-sedative and anxiolytic effects, neuroprotective activity, inhibition of sweetness, anti-cancer activity, antimicrobial activity, anti-ulcer activity, anti-inflammatory and anti-spastic effects, anti-allergic activity, permeability-enhancing activity, cognitive activity, anti-fertility/contraceptive properties, hypotensive and anti-nephritic effects, cardiovascular activity, immunostimulant effects, anti-oxidant effects and wound healing activity (Anbarasi, Brindha, 2013; Pareek, 2013).

Additionally, Varghese and Patil (2005) revealed that jujube leaves exert an insecticide effect against *Helicoverpa armigera* Hübner and *Triboliun confusum* Jacquelin du Val. It has been shown that jujube leaf insecticide activity occurs through inhibition of digestive and mitochondrial enzymes which lead to retarded larval growth.

Conclusion

Jujube or Chinese dactyl (Zizyphus jujuba) is a popular cultivated plant in many parts of the world, especially in China and Iran. Its fruit is an edible oval drupe, which has a wide range of applications, especially in food and medicine. Jujube trees have the ability to adapt to various biotic and abiotic stresses such as salinity and drought. Chinese jujube is grown in temperate regions, while the similar Indian jujube (Z. mauritiana) is cultivated in hot arid regions of India. China is still the largest producer of jujube fruit in the world, although recently there has been a notable increase in interest in jujube fruit production in other parts of the world. Jujube fruit contains 23 types of amino acids that are not found in most other kinds of fruits. It also contains vitamin C, riboflavin and thiamine. The major components of the jujube fruit are used, in combination with other medicinal plants and fruits, in TCM. The jujube leaf, which is the main by-product, has also been used in TCM for thousands of years. Jujube has numerous important pharmacological activities and is considered a valuable source of nutraceuticals. It is a plant with great healing potential in diseases of civilisation, including various types of cancer, and is an important source of nutrients, easily available in the poorer regions of the world.

Conflict of Interests

The authors declare that there is no conflict of interests regarding the publication of this paper.

References

- Abedini, M.R., Erfanian, N., Nazem, H., Jamali, S., Hoshyar, R. (2016). Anti-proliferative and apoptotic effect of *Ziziphus jujuba* on cervical and breast cancer cells. *Avicenna Journal of Phytomedicine*, *6*(*2*), 142–148.
- Alhassan, K.A., Indabawa, A.S., Shah, M.M. (2019). Phytochemical analysis, proximate composition and antibacterial activities of Ziziphus species (Z. jujube and Z. spina-christi). Journal of Applied and Advanced Research, 4(1), 42–46. https://doi.org/10.21839/jaar.2019.v4i1.262
- Anbarasi, B., Brindha, P. (2013). Hypoglycaemic and hypolipidemic effects of Ziziphus jujube Lam. In streptozotocin-induced diabetic rats. Research Journal of Pharmaceutical Biological and Chemical Sciences, 4(2), 611–616.

- Bai, L., Bai, N., Cui, X., Cheng, N., Cao, W., Wu, Y., Guo, S., Zhang, L., Ho, C.T. (2017). Hepatoprotective standardized EtOH-water extract of the leaves of *Ziziphus jujuba*. Food and Function, 8, 816–822. https://doi.org/10.1039/C6FO01690A
- Balikai, R.A., Kotikal, Y.K., Prasanna, P.M. (2013). Global scenario of insect and non-insect pests of jujube and their management options. *Acta Horticulturae*, 993, 253–277. https://doi.org/10.17660/ActaHortic.2013.993.38
- Bean, W.J. (1988). Trees and shrubs hardy in the British Isles, Supplement. London: John Murrary.
- Beavo, J.A., Brunton, L.L. (2002). Cyclic nucleotide research- still expanding after half a century. Nature Reviews Molecular Cell Biology, 3, 710–718. https://doi.org/10.1038/nrm911
- Chen, D., Wang, Y., Liu, S., Wei, X., Wang, X. (2014). Response of relative sap flow to meteorological factors under different soil moisture conditions in rainfed jujube (*Ziziphus jujuba* Mill.) plantations in semiarid Northwest China. *Agricultural Water Management*, *136*, 23–33. https://doi.org/10.1016/j. agwat.2014.01.001
- Chen, J., Liu, X., Li, Z., Qi, A., Yao, P., Zhou, Z., Dong, T.T.X., Tsim, K.W.K. (2017). A review of dietary Ziziphus jujube fruit (Jujube): developing health food supplements for brain protection. *Hindawi*, Evidence-Based Complementary and Alternative Medicine, Article ID: 3019568, 10 pp. https://doi. org/10.1155/2017/3019568
- Chen, K., Fan, D., Fu, B., Zhou, J., Li, H. (2018). Comparison of physical and chemical composition of three Chinese jujube (*Ziziphus jujube* Mill.) cultivars cultivated in four districts of Xinjiang region in China. *Food Science and Technology*, *38*(4), 0101-2061On-line version. https://doi.org/10.1590/fst.11118.
- Cheng, D., Zhu, C., Cao, J., Jiang, E. (2012). The protective effects of polyphenols from jujube peel (*Ziziphus jujube* Mill) on isoproterenol-induced myocardial ischemia and aluminium-induced oxidative damage in rats. *Food and Chemical Toxicology*, 50(5), 1302–1308. https://doi.org/10.1016/j. fct.2012.01.026
- Choi, S.-H., Ahn, J.-B., Nozukue, N., Levin, C.E., Friedman, M. (2011). Distribution of free amino acids, flavonoids, total phenolics, and antioxidative activities of jujube (*Ziziphus jujube*) fruits and seeds harvested from plants grown in Korea. *Journal of Agricultural and Food Chemistry*, 59(12), 6594– 6604. https://doi.org/10.1021/jf200371r
- Ciceoi, R., Dobrin, I., Mardare, E.S., Dicianu, E.D., Stănică, F. (2017). Emerging pest of Ziziphus jujuba Crop in Romania. Scientific Papers. Series B, Horticulture, 61, 143–153.
- Ciocarlan, V. (2000). *Flora ilustrată a României: Pteridophyta et Spermatophyta*. Bucuresti: Editura Ceres. 1138 p. [In Romanian]
- Cosmulescu, S., Trandafir, I., Nour, V., Achim, G., Botu, M., Iordănescu, O. (2017). Variation of bioactive compounds and antioxidant activity of jujube (*Ziziphus jujuba*) fruits at different stages of ripening. *Notulae Botanicae Horti Agrobotanici Cluj-Napoca*, 46(1), 134–137. https://doi.org/10.15835/ nbha46110752
- Cossio, F., Bassi, G. (2013). Field performances of six Chinese jujube cultivars introduced and tested in Northern Italy. *Acta Horticulturae*, 993(993), 21–28. https://doi.org/10.17660/ActaHortic.2013.993.2
- Damiano, S., Forino, M., De, A., Vitali, L.A., Lupidi, G., Taglialatela-Scafati, O. (2017). Antioxidant and antibiofilm activities of secondary metabolites from *Ziziphus jujuba* leaves used for infusion. *Food Chemistry*, 230, 24–29. https://doi.org/10.1016/j.foodchem.2017.02.141
- Gao, Q.H., Wu, C.S., Wang, M. (2013). The jujube (*Ziziphus jujuba* Mill.) fruit: a review of current knowledge of fruit composition and health benefits. *Journal of Agricultural and Food Chemistry*, 61(14), 3351–3363. https://doi.org/10.1021/jf4007032

- Ghazaeian, M. (2015). Genetic diversity of jujube (*Ziziphus jujuba* Mill.) germplasm based on vegetative and fruits physicochemical characteristics from Golestan province of Iran. *Comunicata Scientiae*, 6(1), 10–16.
- Gheibi, S., Hashemi, S.R., Karimipour, M., Mansori Motlagh, B., Govarchin Ghaleh, H.E. (2018). Synergistic effects of hydro extract of jujube fruit in combination with Mesalazine (orally) and Asacol (intra-colonic) administration in ameliorating animal model of ulcerative colitis. *Journal of Coloproctology*, 38(4), https://doi.org/10.1016/j.jcol.2018.05.008
- Guo, M., Li, S., Tian, S., Wang, B., Zhao, X. (2017). Transcriptome analysis of genes involved in defense against alkaline stress in roots of wild jujube (*Ziziphus acidojujuba*). *Plos One*, 12(10), e0185732. http://doi.org/10.1371/journal.pone.0185732
- Guo, S., Duan, J.A., Zhang, Y., Qian, D., Tang, Y., Zhu, Z., Wang, H. (2015). Contents changes of triterpenic acids, nucleosides, nucleobases, and saccharides in jujube (*Ziziphus jujuba*) fruit during the drying and steaming process. *Molecules*, 20(12), 22329–22340. https://doi.org/10.3390/molecules201219852
- Gupta, A.K. (2004). Origin of agriculture and domestication of plants and animals linked to early Holocene climate amelioration. *Current Science*, *87*(1), 54–59.
- Hamedi, Sh., Shams-Ardakani, M.R., Sadeghpour, O., Amin, G., Hajighasemali, D., Orafai, H. (2016). Designing mucoadhesive discs containing stem bark extract of *Ziziphus jujuba* based on Iranian traditional documents. *Iranian Journal of Basic Medical Sciences*, 19(3), 330–336.
- Hemmati, M., Asghari, S., Zohoori, E., Karamian, M. (2015). Hypoglycemic effects of three Iranian edible plants: jujube, barberry and saffron: Correlation with serum adiponectin level. *Pakistan Journal of Pharmaceutical Sciences*, 28(6), 2095–2099.
- Hendek Ertop, M., Atasoy, R. (2018). Investigation of physicochemical and nutritional properties of jujube (Zizyphus jujuba) and evaluation of alternatives uses. International Eurasian Conference on Science, Engineering and Technology (EurasianSciEnTech). November 22–23, 2018, Ankara, Turkey.
- Hoshyar, R., Mohaghegh, Z., Torabi, N., Abolghasemi, A. (2015). Antitumor activity of aqueous extract of Ziziphus jujuba fruit in breast cancer: An in vitro and in vivo study. Asian Pacific Journal of Reproduction, 4(2), 116–122. https://doi.org/10.1016/S2305-0500(15)30007-5
- Hovaneţ, M.V., Opera, E., Ancuceanu, R.V., Duţu, L.E., Budura, E.A., Şeremet, O., Ancu, I., Moroşan, E. (2016). Wound healing properties of *Ziziphus jujuba* Mill. leaves. *Romanian Biotechnological Letters*, 21(5), 11842–11849.
- Hua, Y., Song, Y., Li, J., Tian, C., Zhou, X.-G., Li, L. (2015). A proposed systemic modeling software for jujube fruit cracking. *American Journal of Plant Sciences*, 6(5), 565–573. https://doi.org/10.4236/ ajps.2015.65061
- Huang, X., Kojima-Yuasa, A., Xu, S., Kennedy, D.O., Hasuma, T., Matsui-Yuasa, I. (2009). Combination of *Zizyphus jujuba* and green tea extracts exerts excellent cytotoxic activity in HepG2 cells via reducing the expression of APRIL. *The American Journal of Chinese Medicine*, 37(1), 169–179. https://doi. org/10.1142/S0192415X09006758
- Huang, Y.L., Yen, G.C., Sheu, F., Chau, C.F. (2008). Effects of water-soluble carbohydrate concentrate from Chinese jujube on different intestinal and fecal indices. *Journal of Agricultural and Food Chemistry*, 56(5), 1734–1739. https://doi.org/10.1021/jf072664z
- Islam, M.S., Islam, M.N., Uddin, M.S., Kader, H.A., Khan, M.S.I. (2016). Biochemical analysis of four jujube cultivars grown in Chapainawagbganj. *International Journal of Experimental Agriculture*, 6(2), 33–35.

- Ivanišová, E., Grygorieva, O., Abrahamová, V., Schubertova, Z., Terentjeva, M., Brindza, J. (2017). Characterization of morphological parameters and biological activity of jujube fruit (*Ziziphus jujuba* Mill.). *Journal of Berry Research*, 7(4), 249–260. https://doi.org/10.3233/JBR-170162
- Jo, Y., Lim, S., Chang, P.S., Choi, Y.J. (2016). The possible presence of natural β-_D-glucosidase inhibitors in jujube leaf extract. *Food Chemistry*, *194*, 212–217. https://doi.org/10.1016/j.foodchem.2015.08.007
- Johnstone, R. (2014). *Development of the Chinese jujube industry in Australia*. Australia: Rural Industries Research and Development Corporation, Publication No. 14/001. 45 pp.
- Johnstone, R. (2017). Overcoming barriers to development of the Australian jujube industry. Australia: AgriFutures, Emergy Industries, Australia Publication, No. 17/056. 60 pp.
- Johnstone, R.M., Shan, F. (2016). Chinese jujube industry takes root in western Australia. *Acta Horticulturae*, 1116, 31–34. https://doi.org/10.17660/ActaHortic.2016.1116.5
- Kader, A.A., Li, Y., Chordas, A. (1982). Postharvest respiration, ethylene production, and compositional changes of Chinese jujube fruits. *HortScience*, *17*(*4*), 678–679.
- Keerthi, M., Venkateswararao, P., Devi, P.L.A., Laxmi, G.K.M., Venu, P. (2016). Phytochemical screening and anti helmenthic activity on the fruits of *Ziziphus jujuba*. *The Pharma Innovation Journal*, 5(6), 107–109.
- Khoshkharam, M., Shahrajabian, M.H., Sun, W., Cheng, Q. (2020). Sumac (*Rhus coriaria* L.) a spic and medicinal plant a mini review. *Amazonian Journal of Plant Research*, 4(2), 517–523.
- Krishna, H., Sharma, B.D., Bhargava, R., Singh, R.S. (2016). Stylar end browning: A physiological disorder of Indian jujube (*Ziziphus mauritiana*) fruits. *Indian Journal of Agricultural Sciences*, 86(12), 1621–1624.
- Krška, B., Mishra, S. (2008). Sensory evaluation of different products of Ziziphus jujuba Mill. Acta Horticulturae, 840(1), 557–562. https://doi.org/10.17660/ActaHortic.2009.840.80
- Li, J.W., Fan, L.P., Ding, S.D., Ding, X.L. (2007). Nutritional composition of five cultivars of Chinese jujube. Food Chemistry, 103(2), 454–460. https://doi.org/10.1016/j.foodchem.2006.08.016
- Li, R., Peng, J., Sun, S., Al-Mallahi, A., Fu, L. (2016). Determination of selected physical and mechanical properties of Chinese jujube fruit and seed. *AgricEngInt: CIGR Journal*, *18*(3), 294–300.
- Li, S., Guo, M., Fu, P., Liu, H., Zhao, X. (2018). Genetic diversity and population structure of Chinese jujube (*Ziziphus jujuba* Mill.) and sour jujube (*Ziziphus acidojujuba* Mill.) using inter-simple sequence repeat (ISSR) markers. *PeerJ Preprints*, 2(2), CC BY 4.0 Open Access. https://doi.org/10.7287/peerj. preprints.27088y1
- Liu, H.X., Xu, M.Q., Li, S.P., Tian, S., Guo, M.X., Qi, J.Y., He, C.J., Zhao, X.S. (2017). Jujube leaf green tea extracts inhibits hepatocellular carcinoma cells by activating AMPK. Oncotarget, 8(66), 110566– 110575. https://doi.org/10.18632/oncotarget.22821
- Liu, M. (2010). Chinese jujube: Botany and Horticulture. Horticultural Reviews, 32(5), 229–298. https:// doi.org/10.1002/9780470767986.ch5
- Liu, M.J., Liu, P., Liu, G.N. (2013). Advances in research on germplasm resources of Chinese jujube. Acta Horticulturae, 993(993), 15–20. https://doi.org/0.17660/ActaHortic.2013.993.1
- Liu, Y.-B., Li, X.-Y., Liu, Q.-Z. (2016). Soil nematode communities in jujube (*Ziziphus jujuba* Mill.) rhizosphere soil under monoculture and jujube/wheat (*Triticum aestivum* Linn.) intercropping systems, a case study in Xinjiang arid region, northwest of China. *European Journal of Soil Biology*, 74, 52–59. https://doi.org/10.1016/j.ejsobi.2016.02.001
- Mahajan, T.R. Chopda, M.Z. (2009). Phyto-pharmacology of Ziziphus jujuba Mill a plant review. Pharmacognosy Reviews, 3(6), 320–329.
- Mardare, E.Ş., Ciceoi, R., Jerca, I.O., Stănică, F. (2016). First results on phytosanitary status of Chinese jujube in Romania. *Journal of Horticulture, Forestry and Biotechnology*, 20(4), 1–4.

- Markovski, A., Velkoska-Markovska, L. (2015). Investigation of the morphometric characteristics of jujube types (*Zizyphus jujuba* Mill.) fruits in Republic of Macedonia. *Genetika*, 47(1), 33–43. https:// doi.org/10.2298/GENSR1501033M
- Mill Goetz, P. (2009). Demonstration of the psychotropic effect of mother tincture of Ziziphys jujuba. *Phytotherapie*, 7(1), 31–36.
- Miri, M.S. (2018). Cultivation, chemical compositions and health benefits of jujube (Ziziphus jujuba Mill.). Ist National Congress and International Fair of Medicinal Plants and Strategies for Persian Medicine that Affect Diabetes. Mashhad, Iran.
- Mishra, S., Krška, B. (2017). Value addition, sensory and evaluation of jujube products. International Journal of Pure and Applied Bioscience, 5(3), 540–547. http://dx.doi.org/10.18782/2320-7051.3093
- Morton, J. (1987). Indian Jujube. p. 272-275. In: Fruits of warm climates. Julia F. Morton, Miami, FL.
- Nizamani, I.A., Rustamani, M.A., Nizamani, S.M., Nizamani, S.A., Khaskheli, M.I. (2015). Population density of foliage insect pest on jujube, *Ziziphus mauritiana* Lan. ecosystem. *Journal of Basic and Applied Sciences*, 11, 304–313.
- Pareek, S. (2013). Nutritional composition of jujube fruit. *Emirates Journal of Food and Agriculture*, 25(6), 463–470. https://doi.org/10.9755/ejfa.v2516.15552
- Ping, L., Li, D., Mengjun, L., Hong'en, J., Zhihui, Z., Jiurui, W. (2012). 'Chenguang', a new tetraploid Chinese jujube cultivar. *Fruits*, 67(4), 293–296. https://doi.org/10.1051/fruits/2012019
- Plastina, P., Bonofiglio, D., Vizza, D., Fazio, A., Rovito, D., Giordano, C., Barone, I., Catalano S., Bartolo, G. (2012). Identification of bioactive constituents of *Ziziphus jujuba* fruit extracts exerting antiproliferative and apoptotic effects in human breast cancer cells. *Journal of Ethnopharmacology*, 140(2), 325–332. https://doi.org/10.1016/j.jep.2012.01.022
- Rahman, E., Momin, A., Zhao, L., Guo, X., Xu, D., Zhou, F., Ji, B. (2018). Bioactive, nutritional composition, heavy metal and pesticide residue of four Chinese jujube cultivars. *Food Science and Biotech*nology, 27(2), 323–331. https://doi.org/10.1007/s10068-017-0256-2
- Rajopadhye, A., Upadhye, A.S. (2016). Estimation of bioactive compound, maslinic acid by HPTLC, and evaluation of hepatoprotective activity on fruit pulp of *Ziziphus jujuba* Mill. Cultivars in India. *Evidence-Based Complementary and Alternative Medicine*, ID 4758734. http://dx.doi. org/10.1155/2016/4758734
- Sapkota, S., Sapkota, S., Wang S., Liu, Z. (2020). Phenological study of Chinese jujube trees using Biologische Bundesanstalt, Bundessortenamt and CHemische Industrie (BBCH) scale. *Journal of Horticultural Science and Research*, 3(1), 68–73. http://dx.doi.org/10.36959/745/400
- Seo, E.J., Lee, S.Y., Kang, S.S., Jung, Y.-S. (2013). Ziziphys jujuba and its active component jujuboside B inhibit platelet aggregation. Phytotherapy Research, 27(6), 829–834. https://doi.org/10.1002/ptr.4809
- Shahin, M.A., Yehia, T.A., Hussein, E.A., El-amary, E.I. (2011). Effect of different soil water levels on growth of three jujube Ziziphus jujube Mill. genotypes. Journal of Horticultural Science and Ornamental Plants, 3(3), 270–275.
- Shahrajabian, M.H., Sun, W., Cheng, Q. (2019a). DNA methylation as the most important content of epigenetics in traditional Chinese herbal medicine. *Journal of Medicinal Plant Research*, 13(16), 357– 369. https://doi.org/10.5897/JMPR2019.6803
- Shahrajabian, M.H., Wenli, S., Cheng, Q. (2019b). Clinical aspects and health benefits of ginger (*Zingiber officianle*) in both traditional Chinese medicine and modern industry. *Acta Agriculturae Scandinavica, Section B Soil and Plant Science*, 69(6), 546–556. http://doi.org/10.1080/09064710.2019.1606930
- Shahrajabian, M.H., Khoshkharam, M., Zandi, P., Sunand, W., Cheng Q. (2019c). Jujube, a super-fruit in traditional Chinese medicine, heading for modern pharmacological science. *Journal of Medicinal Plants Studies*, 7(4), 173–178.

- Vohamad Hesam Shahrajabian, Wenli Sun, Qi Cheng
- Shahrajabian, M.H., Sun, W., Cheng, Q. (2020a). Chinese onion, and shallot, originated in Asia, medicinal plants for healthy daily recipes. *Notulae Scientia Biologicae*, 12(2), 197–207. http://doi.org/10.15835/ nsb12210725
- Shahrajabian, M.H., Sun, W., Shen, H., Cheng, Q. (2020b). Chinese herbal medicine for SARS and SARS-CoV-2 treatment and prevention, encouraging using herbal medicine for COVID-19 outbreak. Acta Agriculturae Scandinavica, Section B – Soil and Plant Science, 70(5), 437–443. http://doi. org/10.80/09064710.2020.1763448
- Shen, X., Tang, Y., Yang, R., Yu, L., Fang, T., Duan, J.A. (2009). The protective effect of Zizyphs jujuba fruit on carbon tetrachloride induced hepatic injury in mice by anti-oxidative activities. Journal of Ethnopharmacology, 122(3), 555–560. http://doi.org/10.1016/j.jep.2009.01.027
- Shi, Q., Zhang, Z., Su, J., Zhou, J., Li, X. (2018). Comparative analysis of pigments, phenolics and antioxidant activity of Chinese jujube (*Ziziphus jujuba* Mill.) during fruit development. *Molecules*, 23(8), 1917. http://doi.org/10.3390/molecules23081917
- Singh, S.K., Chhajer, S., Pathak, R., Bhatt, R.K., Kalia, R.K. (2017). Genetic diversity of Indian jujube cultivars using SCoT, ISSR, and rDNA markers. *Tree Genetics and Genomes*, 13(12), 1–14. https://doi. org/10.1007/s11295-016-1092-x
- Stănică, F. (1997). Curmalul chinezesc (Ziziphus jujuba Mill.), specie pomicola pentru partea de sud a Romaniei (Chinese date (Ziziphus jujuba Mill.), fruit specie for the southern part of Romania). Hortinform, 04. [In Romanian]
- Stănică, F. (2009). Characterization of two Romanian local biotypes of Ziziphus jujuba. 1st International Jujube Symposium ISHS, Baoding, China, September 21-25. Acta Horticulturae, 840, 259–262.
- Stănică, F., Vasile, S.A. (2008). Chinese date A new promising fruit plant for Romania southern areas. Horticultural Congress ISHS, Seoul, Korea. *Acta Horticulturae*, *769*, 265–269.
- Sülüşoğlu, M., Çavusoglu, A., Dede, N., Ünver, H. (2014). Morphological, phonological and nutritional traits of jujube (Ziziphus jujuba Mill.). 49th Croatian and 9th International Symposium on Agriculture, Valamar Lacroma Dubrovnik, Voćarstvo, vinogradarstvo i vinarstvo, p. 727–731.
- Sun, W., Shahrajabian, M.H., Cheng, Q. (2019a). The insight and survey on medicinal properties and nutritive components of Shallot. *Journal of Medicinal Plants Research*, 13(18), 452–457. http://doi. org/10.5897/JMPR2019.6836
- Sun, W., Shahrajabian, M.H., Cheng, Q. (2019b). Anise (*Pimpinella anisum* L.), a dominant spice and traditional medicinal herb for both food and medicinal purposes. *Cogent Biology*, 5(1), 1–25. http:// doi.org/10.1080/23312025.2019.1673688
- Sun, W., Shahrajabian, M. H., Khoshkharam, M., Cheng, Q. (2020). Adaptation of acupuncture and traditional Chinese herbal medicines models because of climate change. *Journal of Stress Physiology and Biochemistry*, 16(1), 85–90.
- Taechakulwanijya, N., Weerapreeyakul, N., Barusrux, S., Siriamornpun, S. (2013). Apoptosis induction effect of three jujube cultivars in HepG2 and Jurkat cell lines. *International Journal of Bioscience, Biochemistry and Bioinformatics*, *3*(*6*), 540–544. http://doi.org/10.7763/IJBBB.2013.V3.272
- Tahergorabi, Z., Abedini, M.R., Mitra, M., Fard, M.H., Beydokhti, H. (2015). Ziziphs jujuba: A red fruit with promising anticancer activities. *Pharmacognosy Reviews*, 9(18), 99–106. http://doi. org/10.4103/0973-7847.162108
- Vafaei, F., Abdollahzadeh, F. (2015). Investigating the effects of hydroalcoholic extract of jujube fruit (*Zizyphus vulgaris* L.) on second degree burn wound healing in Balb/c mice. *Journal of Medicine and Life*, 8(2), 117–120.
- Varghese, J., Patil, M.B. (2005). Successive use of proteinase inhibitor of *Zizyphus jujuba* leaves for effective inhibition of *Helicoverpa armigera* gut enzymes and larval growth. *Biosciences, Biotechnology Research Asia*, 3(2), 367–370.

- Ved (Late), D.K., Sureshchandra, S.T, Barve, V., Srinivas, V., Sangeetha, S., Ravikumar, K., Kartikeyan, R., Kulkarni, V., Kumar, A.S., Venugopal, S.N., Somashekhar, B.S., Sumanth, M.V., Begum, N., Rani, S., Surekha K.V., Desale, N. (2016). *Plant Details for a Ziziphus jujuba Lam.; Zizyphus mauritiana Lam.* (envis.frlht.org/frlhtenvis.nic.in). FRLHT's ENVIS Centre on Medicinal Plants, Bengaluru.
- Višnjevec, A.M., Arbeiter, A.B., Hladnik, M., Ota, A., Skrt, M., Butinar, B., Nečemer, M., Krapac, M., Ban, D., Bučar-Miklavčič, M., Ulrih, N.P., Bandelj D. (2019). An integrated characterization of jujube (*Ziziphus jujuba* Mill.) grown in the North Adriatic Region. *Food Technology and Biotechnology*, 57(1), 17–28. http://doi.org/10.17113/ftb.57.01.19.5910
- Wang, B. (2011). Chemical characterization and ameliorating effect of polysaccharide from Chinese jujube on intestine oxidative injury by ischemia and reperfusion. *International Journal of Biological Macromolecules*, 48(3), 386–391. http://doi.org/10.1016/j.ijbiomac.2010.12.005
- Wang, L., Hu, R. (2016). Technical and cost efficiency of jujube growers in Henan province, China. *Custos e @gronegocio on line*, *12*(2), 279–297.
- Wu, C.S., Gao, Q.H., Kjelgren, R.K., Guo, X.D., Wang, M. (2013). Yields, phenolic profiles and antioxidant activities of *Ziziphus jujube Mill*. in response to different fertilization treatments. *Molecules*, 18(10), 12029–12040. http://doi.org/10.3390/molecules181012029
- Yao, S. (2013). Past, present, and future of jujubes Chinese dates in the United States. *HortScience*, 48(6), 672–680. https://doi.org/10.21273/HORTSCI.48.6.672
- Yao, S., Huang, J., Heyduck, R. (2015). Jujube (*Ziziphus jujuba* Mill.) flowering and fruiting in the Southwestern United States. *HortScience*, 50(6), 839–846. https://doi.org/10.21273/HORTSCI.50.6.839
- Yoo, K.-Y., Li, H., Hwang, I.K., Choi, J.H., Lee, C.H., Kwon, D.Y., Won, M.H. (2010). Zizyphus attenuates ischemic damage in the gerbil hippocampus via its antioxidant effect. Journal of Medicine Food, 13(3), 557–563. https://doi.org/10.1089/jmf.2009.1254.
- Zeraatgar, H., Davarynejad, G.H., Moradinezhad, F., Abedi, B. (2018). Chinese jujube physicochemical characteristics, storability and marketing in response to preharvest application of salicylic acid and calcium nitrate. *Ukrainian Journal of Ecology*, *8*(1), 601–607.
- Zhang, C., Huang, J., Yin, X., Lian, C., Li, X. (2015). Genetic diversity and population structure of sour jujube, *Ziziphus acidojujuba*. Tree Genetics and Genomes, 11, 809. https://doi.org/10.1007/s11295-014-0809-y
- Zhang, R., Chen, J., Shi, Q., Li, Z., Peng, Z., Zheng, L., Wang, X.R. (2014). Phytochemical analysis of Chinese commercial *Ziziphus*, jujube leaf tea using high performance liquid chromatography-electrospray ionization-time of flight mass spectrometry. *Food Research International*, 56, 47–54. https:// doi.org/10.1016/j.foodres.2013.12.019
- Zhang, Y., Liu, F., He, Z.W. (2012). Jujube industry export trade analysis of China. *Agricultural Outlook*, *1*, 51–54. [in Chinese]
- Zhang, Z., Li, X. (2018). Genome-wide identification of AP2/ERF superfamily genes and their expression during fruit ripening of Chinese jujube. *Scientific Reports*, 8(1), 15612. https://doi.org/10.1038/ s41598-018-33744-w
- Zhao, Z., Liu, M., Tu, P. (2008). Characterization of water soluble polysaccharides from organs of Chinese jujube (*Ziziphus jujuba* Mill. cv. Dongzao). *European Food Research and Technology*, 226, 985–989. https://doi.org/10.1007/s00217-007-0620-1

Tab. 1. Detailed characteristics of Chinese jujube (Ziziphus jujuba Mill.)

1) Scientific classification and synonyms (Liu, 2010)

Kingdom: Plantae; Unranked: Angiosperms; Unranked: Eudicots; Unranked: Rosids; Order: Rosales; Family: Rhamnaceae; Genus: *Ziziphus*; Species: *Z. jujuba* Mill.

Synonyms: Paliurus mairei H. Lev;

Rhamnus jujuba L., R. soporifera Lour., R. zizyphus L.

Ziziphus jujuba (L.) Lam., Z. jujube (L.) Gaertn, Z. mairei (H. Lev.) Browicz & Lauener, Z. nitida Roxb., Z. orthacantha DC., Z. poiretii G.Don nom. illeg., Z. rotundata DC., Z. sativa Gaertn., Z. soporifera (Lour.) Stokes, Z. spinosa (Bunge) Hu ex F.H. Chen, Z. tomentosa Poir., Z. trinervia Roth nom illeg., Z. vulgaris var. inermis Bunge, Z. vulgaris var. spinosa Bunge, Z. zizyphus (L.) H. Karst., Z. zizyphus (L.) Meikle., Z. jujubum St.-Lag.

2) Description of all plant: flower, fruit and trunk branches, culture and other characteristics (Liu, 2010; Markovski, Velkoska-Markovska, 2015; Ivanišová et al., 2017)

Height: 457 to 1070 cm; Spread: 305 to 915 cm; Crown uniformity: irregular outline or silhouette; Crown shape: oval, round; Crown density: open; Growth rate: medium; Texture: fine.

Foliage – Leaf arrangement: alternate; Leaf type: simple; Leaf margin: crenate, serrulate; Leaf shape: lanceolate, ovate; Leaf venation: bowed; Leaf type and persistence: deciduous; Leaf blade length: 5 to 10.5 cm, less than 5.5 cm; Leaf colour: green; Fall colour: yellow; Fall characteristic: showy.

Flower - Colour: yellow; Flower characteristics: inconspicuous and not showy; spring flower.

Fruit – Shape: oval, round; Length: 2.5 to 12.5 cm; Fruit covering: fleshy; Colour: black, red; Fruit characteristics: it attracts squirrels and other mammals; fruit, twigs, or foliar cause significant litter, showy.

Trunk and branches – Grow mostly upright and will not droop, not particularly showy, should be grown with a single leader, thorns are present on the trunk or branches.

Breakage: resistant; Current year twig colour: brown; Current year twig thickness: medium.

Other characteristics – Roots: Surface roots are usually not a problem.

Culture – Light requirement: tree grows in part shade/part sun; and also grows in full sun; Soil tolerances: clay, loam, sand, slightly alkaline, acidic, well-drained; Drought tolerance: high.

3) The 10 leading cultivars in China (Liu, 2010)		
Cultivar name	Use	Main producing area
'Dongzao'	fresh	Hebei, Shandong
'Linyilizao'	fresh	Shanxi
'Pozao'	dry	Hebei
'Changhongzao'	dry	Shandong
'Yuanlingzao'	dry	Shandong, Hebei
'Muzao'	dry	Shanxi, Shannxi
'Bianhesuan'	dry	Henan
'Jinsxiaozao'	dry, fresh	Hebei, Shandong
'Huizao'	multipur-	Henan, Xinjiang
	pose	
'Zanhuangdazao'	multipur-	Hebei, Northwest
	pose	
 Potential jujube cu 	ultivars for impo	ortation from China (Liu, 2010)
Cultivar name	Province	Overview
'Baodeyouzao'	Shanxi,	 High yielding, Early maturing,
(Oil jujube)	Shaanxi,	 Average fruit weight 11.6g, 3.5 × 2.1cm,
	Yellow	 Deep red skin, dense, juicy flesh with sweet and sour flavour,
	River	 Low fruit cracking, low fruit drop;

'Dongzao' (Winter jujube, win- ter date, lubei)	Shandon, Hebei	 Large tree, high yield, late fruiting, Large fruit (11.5g ave, max 35g, 2.7-3.4cm × 2.6 × 3.4cm), Thin peel, flesh crisp, white, juicy, sweet and rich, High yield and large, late fruit;
'Guantanzao'	Shanxi	 Medium sized tree, weak vigour, productive and stable yield, mid-late maturity, Med-large fruit, oblong shaped, (3.5 × 2.5cm), ave fruit weight 10g (max 12g), Thick peel, sweet flesh, less juice, Low fruit cracking, high edible rate and dry quality, adaptability to drought and disease;
'Huizao' (Ash date, Zin- zhuang)	Xinzheng City, He- nan prov- ince	 Medium sized tree, oval shaped fruit (3.2 × 2.3cm), average fruit weight 12.3g, max 13.3g, Crisp, sweet and juicy fruit, Fruit is susceptible to cracking/splitting. Suitable for dried fresh and processed or candied dates;
'Jinsixiaozao'	Hebei	 Small fruit, average weight of 5g, skin is bright red, flesh is white, dense and crisp texture, medium juiciness, sweet and slightly sour, Mid-late maturing fruit, Good for storage and transportation, good quality for fresh or dried;
'Kongfusucuizao'	Qufu, Shandong	 Tree is talk and strong, Fruit is long oval shaped, average fruit weight 12g, max 20 g, Crisp, juicy, sweet fruit, slightly sour, Early maturing variety, drought tolerant and resistant to rust and anthracnose, fruit shrink disease;
'Linyilizao' (Li) Shanxi, Yunchen Linyi		 Small tree, dense foliage, large fruit, diameter 4.2 × 4.0cm, average fruit weight 30g, max 40g, The fruit is thin and ochre-red with white flesh that is crisp, juicy and sweet, Late maturing fruit, The fruit is big and beautiful with a high edible rate, adaptable tree;
'Ningyangliuyuexian' (June Fresh)		 Smaller tree, dense branches, no thorns, Fruit long tube shape, average fruit weight 13.6g, Peel medium-thick, light purple, flesh green and white. Fine quality fruit that is crisp, sweet and slightly acidic, Resistant to cracking, good quality fresh jujube however adaptability is poor and the tree requires deep and fertile soil conditions. Early maturing;
'Zanhuangdazao' (Gold silk jujube)	Hebei, Zanhuang	 Tree is tall and upright, Fruit oblong or obovate, diameter 4.1 × 3.1cm, average fruit weight 17.3g, max 29g. Peel is thick and dark reddish brown. Flesh nearly white, dense, medium juice, sweet and sour, Only natural triploid, fruit suitable for dry, candied and fresh. Versatile, adaptable, resistant to drought, suitable for warm climate;
'Zaocuiwang' Hebei		 Strong tree vigour and easy to manage, early maturing, High yield, 2-year-old grafted plants produce about 5kg, Strong resistance to drought, waterlogging and salinity. Very lows cracking and rust;

'Zaofengzui'	Shandong	 Shorter growth period of 85d. Fruit nearly round, diameter 3.0 × 2.9 cm, average fruit weight 12.1 g, max 16.3 g, fruit size uniform, Peel think and crisp, fleshy texture and delicate, juicy, Wide adaptability and strong resistance to anthracnose, ulcer disease, black spot disease rate of less than 3%, rot disease rate of 6%:
'Zaoshulizao'	 of 6%; Hebei Larger oval or pear-shaped fruit, diameter 3.5 × 3.2 cm, Avaage fruit weight 17.8 g, max 27 g, Peel is thin, reddish brown, flesh thick, green white or milk white, crisp, juicy, sweet, slightly sour, High and stable yield, no cracking and good quality fruit, Early results of plastic greenhouse cultivation show average yields of 1.7 kg in the second year, 3.9 kg in the third year a 5.0 kg in the fourth year. 	
5) World distributio	on (Liu, 2010; Jo	hnstone, 2017)
Region	Country	
Asia	Afghanistan, Armenia, Azerbaijan, Bengla, Burma, China, Cyprus, India, Iraq, Iran, Israel, Japan, Kyrgyzstan, Lebanon, Malaysia, Mongolia, Pakistan, Palestine, South Korea, Syria, Thailand, Turkey, Turkmenistan, Uzbekistan	
Europe	Bulgaria, England, France, Germany, Greece, Italy, Czech, Macedonia, Portugal, Ro mania, Russia, Slovenia, Spain, Ukraine, Yugoslavia	
Africa	Egypt, Tanzania, Tunisia	
North America	Canada, USA	
Oceania	Australia, Nev	v Zealand
6) Cultivars in Aust	ralia (Johnstone	e, 2014)
Cultivar name	Use	Characteristics
'Li'	fresh	Large, mid-season ripening
'Chico'	fresh	Fruit is round but flattened, excellent fresh fruit with a apple-like sweet-acid taste, good either fresh or dried, mid-late season ripening
'Shanxi-Li'	fresh	Very large fruit
'GA866'	fresh	Sweet fruit with a higher sugar level, large and elongated fruit
'Redlands'	fresh	Very large, sweet, round fruit and mid-season ripening
'Silverhill'	fresh	Med-large, elongated fruit, very sweet, very late season ripening, good for humid areas
'Sherwood'	fresh, dried	Fruit is very dense and excellent quality, late season
'Honeyjar'	fresh, dried	Small but very unique, sweet tasting, crunchy, juicy fruit, very thin- skinned, early ripening, considered a fresh eating jujube but also good dried
'Sihong'	fresh, dried processed	h,Excellent, large, round fruit, mid-season ripening, one of the best fresh varieties, also good processed or dried
'Suimen'/'Shuimen'	fresh, dried processed	l,Fruit is elongated, Fairly good fresh but better dried or processed, Mid-season ripening
'Lang'	dried, pro cessed	-Large, pear-shaped fruit, Mid-late ripening, Good variety for dried fruit, very good for processing, Not suited for humid areas, The tree is very upright and virtually thorn-less
'Don-polenski'	dried	Similar to Lang with a better, crisper flavour
'Thornless'	dried	Fruit similar to Lang
'Admiral Wilkes'	dried, pro cessed	-Elongated and very late ripening, Best processed or dried

7) Current cultivars in the USA	A (Yao, 2013)
Sources	Cultivar names
F.N. Meyer's collection	'Li', 'Lanf', 'Shui men' (Shuimen, Sui men or Sui), 'Mu/Mu shing hong', 'So', 'Yu'
Chico breeding program	'GA866', 'GI-7-62/Chico', 'GI-1183', 'Thornless'
Cultivars from across the U States	nited
Alabama	'Silverhil'l, 'Ed Hegard', 'Swobada'
California	'Don Polenski', 'Jin', 'Porterville', 'Redland #4', 'Sugarcane'
Georgia	'Fitzgerald', 'Leon Burk', 'Prine'
Florida	'Geant'
Kansas	'Topeka'
Kentucky	'Priest'
Louisiana	'Abbeville', 'Sherwood'
Pennsylvania	'Tsao'
Tennessee	'R3T1'
Texas	'Texas Tart'
Washington, DC	'Admiral Wilkes'
Imports after the 1990s	
R. Meyer s import	'Shanxi Li', 'Honeyjar', 'Globe', 'September Late', 'Ant Admire', 'Sihong'
J. Gilbert s import	'Qiyuexian'/'Autumn Beauty', 'Mango Dong Zho'/'Winter De- light [™] ', 'Black Sea [™] ', 'Coco [™] ', etc.
NMSU Alcalde 's import	'Jinsi #2', 'Jinsi #3', 'Pitless', 'Junzao', 'Teapot', etc., with total of 30 cultivars.
8) Disease resistant cultivars (L	

Fruit cracking resistant: 'Chuanlingzao', 'Chenwudongzao', 'Chahuzao', 'Mopanzao', 'Jianzao', 'Guantanzao', 'Xuezao', 'Huluchanghong', 'Hebeilongxuzao', 'Baodeyouzao';

Fruit shrink resistant: 'Chuanlingzao', 'Chengwudongzao', 'Changjixinzao', 'Suyuanling', 'Ningyangliuyuexian', 'Kongfusucuizao', 'Pingguozao'.

9) The major chemical components of jujube (Liu, 2010; Gao, et al., 2013; Chen et al., 2017; Cosmulescu et al., 2017; Shahrajabian et al., 2019c)

a) carbohydrate such as: glucose, fructose, sucrose, rhamnose, and sorbitol; b) vitamin, especially vitamin C and vitamin B complex; c) fatty acids such as: oleic, linoleic (omega-6), palmitic and palmitoleic acids; d) alkaloids, the cyclic peptide alkaloids, mauritine A, mucronine D, amphibine H, nummularine A-B, sativanine A-H, and –K, frangulanine, jubanine A-C, scutianine C-D and ziziphine A (were isolated from stem bark of jujube), the alkaloids coclaurine, isoboldine, norisoboldine, asimilobine, iusiphine and iusirine (were isolated from leaves), e) glycosides: flavonoid glycosides/spinosins, glycosides/saponins; f) terpenoids, such as colubrinic acid, alphitolic acid, *3-Ocis*-p-coumaroylalphitolic acid, *3-O*-transpcoumaroylalphitolic acid, *3-O-cis*-p-coumaroylmaslinic acid, *3-Otrans*-pcoumaroylalphitolic acid, oleanolic acid, betulonic acid, oleanonic acid, zizyberenalic acid, betulinic acid, zizyberanal acid, zizyberanone, zizyberanalic acid and ursolic acid. Tab. 2. Selected characteristics of Indian jujube (Ziziphus mauritiana Lamk.) (Shahrajabian et al., 2019c)

1) Local names of Indian jujube (Morton, 1987; Ved et al., 2016)

Amharid: Kurkura; Arabic: Nabak (fruit), sidr; Bengali: Ber, boroi, kool, ber, boroi; Burmese: Zee-pen, zizidaw, eng-si; English: Dunks, jujube, Indian cherry, Indian jujube, Indian plum, geb, ber, common jujube, Chinese date, Chinese apple, bear tree, desert apple; Filipino: Manzanita; French: Jujube, jujubier, jujubier commun, le jujubier, le jujubier sauvage, liane croc-chien; German: Indischer Jujubenstrauch; Gujarati: Bordi; Hindi: Baer, badari, elladu, ber, khati, jelachi; Indonesian: Widara, dara, bidara; Khmer: Putrea; Lao: Sino-Tibetan; Malay: Bidara, jujub, epal siam; Mandinka: Tomborongo, tomboron moussana, toboro; Nepali: Bayer; Sanskrit: Kuvala, karkandhu, badara, ajapriya, madhuraphala; Somali: Geb, gub; Spanish: Yuuba, Ponsere, perita haitiana; Swahili: Mkunazi; Tamil: Elandai, yellande; Thai: Ma thong, ma tan, phutsan; Tigrigna: Geva; Trade name: Jujube; Urdu: Ber; Vietnamese: Tao nhuc, tao.

2) List and origin of 37 cultivars in India – cultivar name and state (Singh et al., 2017)

1. BC-1' – Rajasthan, 2. 'Umran' – Maharashtra, 3. 'Seb' – Rajasthan, 4. 'Illaichi' – Punjab, 5. 'Tikadi' – Rajasthan, 6. 'Gola' – Haryana, 7. 'Reshmi' – Haryana, 8. 'CAZRI-Gola' – Rajasthan, 9. 'Banarasi Karaka' – Uttar Pradesh, 10. 'Aliganj' – Uttar Pradesh, 11. 'Katha' – Rajasthan, 12. 'Z-G-3' – Punjab, 13. 'Mundia' – Haryana, 14. 'Bagwadi' – Punjab, 15. 'Maharwali' – Rajasthan, 16. 'Banarasi Pebandi' – Uttar Pradesh, 17. 'S x K hybrid' – Rajasthan, 18. 'Sanaur-5' – Haryana, 19. 'Thoronless' – Punjab, 20. 'Kali' – Rajasthan, 21. 'Jogia' – Rajasthan, 22. 'Kaithli' – Haryana, 23. 'Chhuhara' – Maharashtra, 24. 'Dandan' – Punjab, 25. 'Gola Gurgaon' – Haryana, 26. 'Chonchal' – Haryana, 27. 'Popular Gols' – Haryana, 28. 'Akrota' – Haryana, 29. 'Laddu' – Uttar Pradesh, 30. 'Thar Bhubraj' – Rajasthan, 31. 'Ponda' – Haryana, 32. 'Wilayati' – Punjab, 33. 'Thar Sevika' – Rajasthan, 34. 'Narikeli' – West Bengal, 35. 'Sua' – Haryana, 36. 'Vikas' – Gujarat, 37. 'Babu' – Gujarat.

Appendix 2

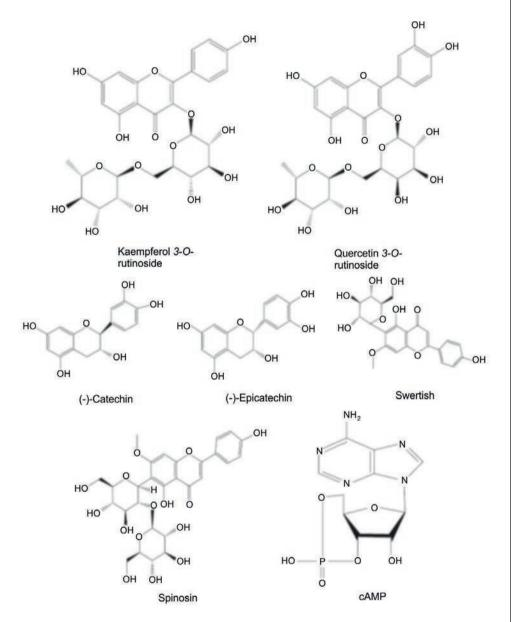


Fig. 4. Structures for chemical compounds in jujube having potential neuroprotection effect. Seven chemical markers found in jujube including kaempferol *3-O*-rutinoside, quercetin *3-O*-rutinoside, (-)-catechin, (-)-epicatechin, swertish, spinosin, and cAMP were reported to possess effect on neuroprotection (Chen et al., 2017)

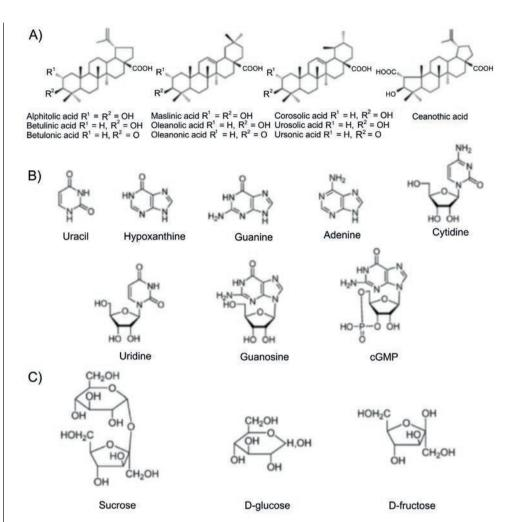


Fig. 5. Structures of triterpenic acids, nucleosides and nucleobases as well as saccharides in jujube fruits. (A) – triterpenic acids; (B) – nucleosides and nucleobases; (C) – saccharides (Guo et al., 2015)

Jujuba pospolita (*Ziziphus jujuba* Mill.) – obiecujący owoc z tradycyjnej medycyny chińskiej Streszczenie

Głożyna pospolita, jujuba pospolita lub chiński daktyl (*Zizyphus jujuba* Mill.; Rhamnaceae L.), to popularna w wielu częściach świata roślina uprawna. Jej owocem jest jadalny, owalny pestkowiec, który ma szerokie zastosowanie w kuchni i tradycyjnej medycynie. Jujuba jest uprawiana w regionach o klimacie umiarkowanym, podczas gdy podobna do niej głożyna omszona (*Z. mauritiana* Lam.) jest uprawiana w gorących i suchych regionach Indii. Największym producentem owoców jujuby na świecie są Chiny, choć w ostatnim czasie zauważalny jest wzrost zainteresowania produkcją tego owocu w innych częściach świata. Owoc jujuby zawiera 23 rodzaje aminokwasów, których nie ma w większości innych owoców. Zawiera również witaminę C, ryboflawinę i tiaminę. Główne składniki owoców jujuby są używane w połączeniu z innymi roślinami i owocami leczniczymi w tradycyjnej medycynie chińskiej. Liść jujuby, który jest głównym produktem ubocznym, był również używany w celach leczniczych od tysięcy lat. Jujuba ma wiele ważnych właściwości farmakologicznych i można ją uznać za cenne źródło nutraceutyków. Jest rośliną o dużym potencjale leczniczym w leczeniu chorób cywilizacyjnych, takich jak nowotwory, a także ważnym źródłem składników odżywczych, łatwo dostępnych w biednych regionach świata.

Keywords: Chinese dactyl, fruit, jujube, pharmacological science, Traditional Asian Medicine

Received: [2020.07.23]

Accepted: [2020.09.14]