Reflection characteristics of EM waves over homogeneous Earth model

RAMESH P. SINGH (*) - TARKESHWAR LAL (*)

Received on July 10th, 1980

Abstract

Theoretical analysis have been carried out to investigate the effect of subsurface electrical parameters such as resistivity and dielectric consstant; and angle of incidence on reflection coefficients for vertically and horizontally polarized electromagnetic waves. It is shown that the reflection coefficients for vertically and horizontally polarized electromagnetic waves are strongly depedent on wave frequency and angle of incidence. At small angles of incidence the R_h and R_v is seen to go through a mininum value which is seen to differ from one material to the other. Reflection characteristics of electromagnetic waves discussed in this paper can be helpful in the accurate interpretation of geophysical data.

(*) Department of Geophysics, Banaras Hindu University, Varanasi - 221005, INDIA. RAMESH P. SINGH - TARKESHWAR LAL

RIASSUNTO

Sono state eseguite analisi teoriche per indagare sull'effetto dei parametri elettrici di sottosuperficie, come la resistività, la costante dielettrica e l'angolo di incidenza sui coefficienti di riflessione per onde elettromagnetiche polarizzate verticalmente e orizzontalmente. Si nota che i coefficienti di riflessione per onde elettromagnetiche polarizzate verticalmente e orizzontalmente, dipendono strettamente dalla frequenza dell'onda e dall'angolo di incidenza.

A piccoli angoli d'incidenza l' R_h e l' R_r passano attraverso un valore minimo che si nota differire da un materiale all'altro.

Le caratteristiche della riflessione di onde elettromagnetiche di cui si è trattato in questa nota, possono essere di aiuto per una più accurata interpretazione di dati geofisici.

INTRODUCTION

The electromagnetic wave propagation and interaction with various typesof earth's material has been extensively studied. The reflection and attenuation of electromagnetic waves from the earth's subsurface is cumulatively affected by the subsurface material and their electrical properties. The studies on electromagnetic field attenuation and change of reflection coefficient with frequency, polarization and angle of incidence play an important role inrevealing the subsurface electrical properties (Shivprasad and Stotz, 1972; Kozaki, 1970; Wait, 1971; Philippe, 1973; Lytle, 1974; Suzuki et al., 1975; Evans, 1977; Singh and Singh, 1979) employing transmitter receiver systems with large separations. These feature of received electromagnetic waves are primarily controlled by the dielectric constant (ε_r) and conductivity (σ) of the subsurface layer.

In this paper, computations havebeen carried out to see the effect of polarization and angle of incidence for general value of dielectric constant and conductivity, of subsurface constituents.

250

THEORY OF SURFACE WAVE PROPAGATION

We consider the electromagnetic wave propagation through an interface separating the earth's atmosphere from the earth's surface. The plane electromagnetic wave propagating through a medium can be represented as superposition of two waves (Schmucker and Jankowski, 1972):

- i) Transverse electric mode wave,
- ii) Transverse magnetic mode waves.

The electromagnetic wave propagation of these waves at low and high frequencies are significantly different. The electromagnetic wave propagation at high and low frequencies are significantly different. The reflection coefficient at low frequencies is such that the direct and subsurface reflected waves cancel out and propagation is primarily as surface waves. However, in the high frequency electromagnetic waves, the magnitude of the signal primarily depends on the relative phase of the direct and ground reflected waves reaching the receiving site. The working formula for the amplitude of the reflection coefficient is written as (Jordan and Balmain, 1969).

$$R_{h} = \frac{\sin \theta_{i} + \{(\varepsilon_{r} - \cos^{2} \theta_{i})^{2} + (\sigma/\varepsilon_{o} \omega)^{2}\}^{\frac{1}{4}}}{\sin \theta_{i} - \{(\varepsilon_{r} - \cos^{2} \theta_{i})^{2} + (\sigma/\varepsilon_{o} \omega)^{2}\}^{\frac{1}{4}}}$$
[1]

and

$$R_{\nu} = \frac{\left\{ \epsilon_{r}^{2} \sin \theta_{i} + \left(\frac{\sigma}{\epsilon_{o} \omega} \right)^{2} \sin^{2} \theta_{i} \right\}^{\nu_{2}} \dots}{\left\{ \epsilon_{r}^{2} \sin \theta_{i} + \left(\frac{\sigma}{\epsilon_{o} \omega} \right)^{2} \sin^{2} \theta_{i} \right\}^{\nu_{2}} + }$$

$$\frac{-\left\{ \left(\epsilon_{r} - \cos^{2} \theta_{i} \right)^{2} + \left(\frac{\sigma}{\epsilon_{o} \omega} \right)^{2} \right\}^{\nu_{4}}}{\left\{ + \right\} \left(\epsilon_{r} - \cos^{2} \theta_{i} \right)^{2} + \left(\frac{\sigma}{\epsilon_{o} \omega} \right)^{2} \right\}^{\nu_{4}}}$$

$$(2)$$

RESULTS AND DISCUSSIONS

The polarization dependent reflection coefficients are governed by the composition of the subsurface material and change with changing frequency of the electromagnetic wave and their angle of incidence as depicted by equations [1] and [2]. The frequency dependence of R_h and R_v for some preminent constituents of the

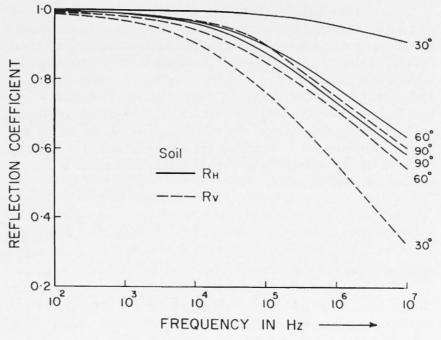
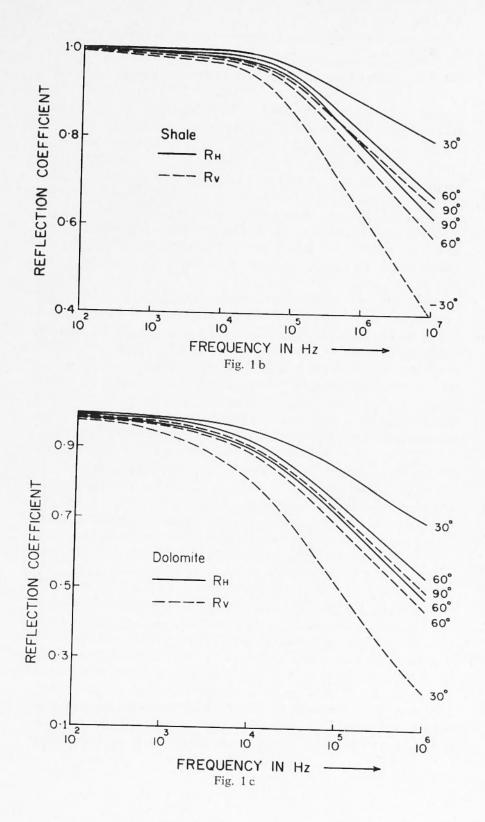


Fig. 1a, b, c, d, e) - Frequency variation of R_v and R_h for soil, shale, dolomite, gabbro and quartzite.

earth's subsurface are shown in Figures (la, b, c, d, e). Frequency dependence values of dielectric constant and conductivity of soil, shale, dolomite, gabbro and quartzite have been taken from (Scott

252



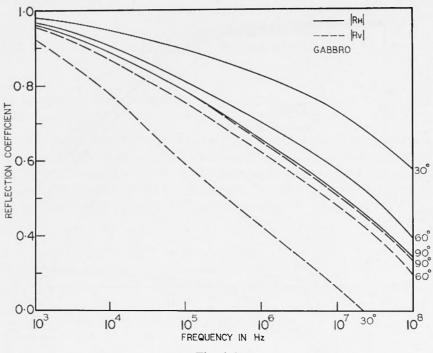


Fig. 1 d

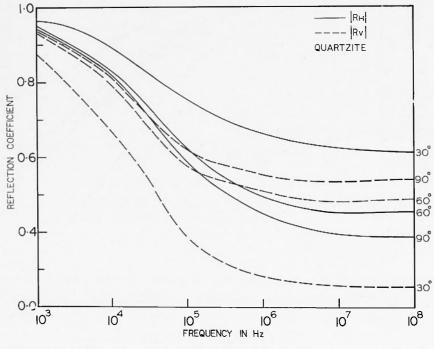


Fig. 1 e

REFLECTION CHARACTERISTICS OF EM WAVES ETC.

et. al., 1967; Katsube and Collett, 1976). The reflection coefficient is nearly one at low frequencies and is seen to decrease rather drastically with increasing frequency. The reflection coefficients R_h and R_v for soil, shale, dolomite, gabbro and quarzite show similar variations with frequency although their magnitudes are different. The R_h variation depicted by the solid curve shows minimum variation at 30° and a systematic increase in variation with increasing angle of incidence 60° and 90°. However, in the case of R_{ν} , the maximum variation is seen at 30° and the variation is seen to decrease with increasing angle of incidence 60° and 90°. The angle of incidence considerably influences R_h and $R_{\rm v}$ in the higher frequency range. Computational results to study the variation of $R_{\rm v}$ with angle of incidence at two frequencies 10^4 and 10^6 Hz are presented in Fig. 2. The magnitude of R_v at 10⁴ Hz is seen to increase with the increase in angle of incidence for soil, shale, gabbro, dolomite and quartzite. However, at a higher frequency e.g. 10^6 Hz, the reflection coefficient R_{μ} is seen to behave differently. It decreases with the increase in the angle of incidence till attains a minimum, whereafter it increases again. At a given frequency the angle for minimum R_{ν} is seen to change for soil, shale, gabbro, dolomite and quartzite.

Further computations of R_v and R_h with the angle of incidence for dielectric constant values 3, 81 and resistivity values 10³, 10⁴ ohm meter at two frequencies 10⁴ and 10⁵ Hz have been carried out and are presented in Fig. 3. At 10⁴ Hz, R_h is seen to decrease slowly with the angle of incidence. The increase in resistivity from 10³ ohm meter to 10⁴ ohm meter decrease the magnitude of R_h . The change of dielectric value from 3 to 81 does not influence the R_h values for 10³ ohm meter resistivity value whereas for 10⁴ ohm meter, its magnitude is lowered slightly with increase in dielectric constant. The behaviour of $R_{\rm P}$ variation at 10^4 Hz is different from that of R_h . It decreases, with the increase in angle of incidence, till it attains a minimum, whereafter it increases to attain a saturation value. Here again increase in resistivity, decreases the magnitude of Ry. For higher dielectric constant value and the same resistivity, the minimum occurs at smaller angle of incidence and its magnitude is lower as compared to that for lower dielectric constant. After the minimum, a

RAMESH P. SINGH - TARKESHWAR LAL

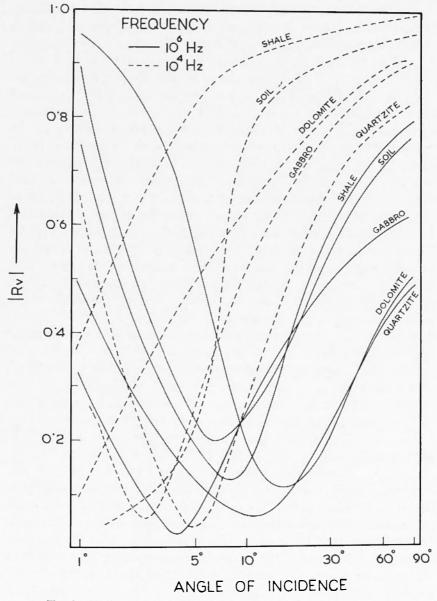
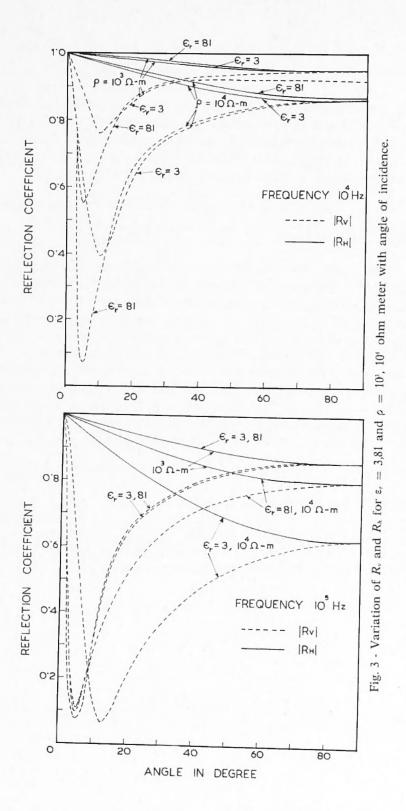


Fig. 2 - Variation of $R_{\rm e}$ with angle of incidence for soil, shale dolomite, gabbro and quartizite.



cross over and reversal in the magnitude takes place, but the values are closed to each other. The characteristic features of R_h and R_v , variations discussed above are retained at 10⁵ Hz but the variation in magnitude is large for R_h , whereas for R_v , the mininum magnitude is more or less or equal for all cases.

CONCLUDING REMARK

The sharp variation in R_v with angle of incidence and appearance of a minimum at a specific frequency are remarkable features which control the magnitude of the received signal at the receiving site. Therefore, the measurement of wave amplitude seem to provide a potential probing tool for the study of surface features of the earth's crustal terrain. The large separation between the transmitter and receiver is essential to measure the angular variation of reflection coefficients for each of these polarizations. This method of electromagnetic exploration is widely used by professional prospecting agencies and it is capable of mapping the crustal structure in extended areas.

ACKNOWLEDGEMENTS

One of us (RPS) is thankful to CSIR, New Delhi for the award of Senior Research Fellowship. We are grateful to Dr. J. Singh, Visiting Professor for his keen interest in this work.

REFERENCES

EVANS, D. D., 1977 - IEEE Trans. Antennas Propagation, AP-25, p. 490.

- JORDAN, E. C., BALMAIN, K. G., 1969 *Electromagnetic Waves and Radiating* Systems. Prentice Hall of India, New Delhi.
- KATSUBE, T. J., COLLETT, L. S., 1976 In: *Physics and Chemistry of Minerals* and Rocks, edited by R.G.K. Strens, John Wiley and Sons, U.K., p. 279.

KOZAKI, S., 1970 - IEETE Trans. Antennas Propagation, AP-18, p. 138.

LYTLE, R. J., 1974 - IEEE Trans. Geoscience Elect., GE-12, p. 81.

PHILIPPE, A. E., 1973 - IEEE Trans. Antennas Propagation, AP-21, p. 234

SCHMUCKER, U., JANKOWSKI, J., 1972 - « Tectonophysics », 13, (1-4), p. 233.

- SCGTT, J. H., CARROLL, R. D., CUNNINGHAM, D. R., 1967 « J. Geophysical Research », 73, p. 5101.
- SHIVPRASAD, K., STOTZ, K. C., 1972 IEEE Trans Antennas and Propagation, p. 161.
- SINGH, RAMESH P., SINGH, RISHI N., 1979 Proceeding Indian Academy of Science, 88A, Pt. II, 3, p. 209.
- SUZUKI, T., OGAWA, E., FUJIOKA, H., 1975 IEEE Trans. Antennas Propagation, AP-23, p. 127.
- WAIT, J. R., 1971 *Electromagnetic probing in geophysics*. « The Golemn Press », Boulder, Colorado.