# POTENTIAL VULNERABILITY OF BULL MOOSE IN CENTRAL BRITISH COLUMBIA TO THREE ANTLER-BASED HUNTING REGULATIONS

#### Kenneth N. Child<sup>1</sup>, Daniel A. Aitken<sup>2</sup>, Roy V. Rea<sup>3</sup>, and Raymond A. Demarchi<sup>4</sup>

<sup>1</sup>6372 Cornell Place, Prince George, British Columbia V2N 2N7, Canada; <sup>2</sup>College of New Caledonia, 3330 22nd Avenue, Prince George, British Columbia V2N 1P8, Canada; <sup>3</sup>Natural Resources and Environmental Studies Institute, University of Northern British Columbia, 3333 University Way, Prince George, British Columbia V2N 4Z9, Canada; <sup>4</sup>934 Khenipsen Road, Duncan, British Columbia V9L 5L3, Canada.

ABSTRACT: Antlers from bull moose (Alces alces andersoni) harvested in the Omineca subregion of central British Columbia were submitted by hunters for inspection, measurement, and comparison by age in 1982-1989. After correcting for non-reporting bias, we examined the potential vulnerability of these moose (n = 1,886) to 3 antler-based hunting regulations currently advertised in British Columbia: spike/fork (S/F), tripalm (TP), and 10 point (10PT). The S/F regulation put 15.9% of all bulls at risk, and the TP and 10PT regulations put 11.1% and 12.0% at risk, respectively. Bulls with cervicorn antlers were at higher risk (41.3%) to the S/F regulation than the TP (1.4%) or 10PT (<1%) regulations. By contrast, bulls with palmicorn antlers were at low risk (5.4%) to the S/F regulation, but were at high risk to the TP (19.0%) and 10PT (17.1%) regulations. The S/F regulation focused harvest on yearlings, potentially exposing 46% of yearlings to harvest. The TP regulation exposed 20-40% of bulls older than 4.5 years of age; whereas, the 10PT regulation exposed 40-60% of bulls >7.5 years of age to harvest. Maximum spread and shaft circumferences of antlers were significantly smaller for yearlings at risk to the S/F regulation than for their same aged counterparts not at risk. Distance between the innermost points on the brow palm was significantly larger for yearlings at risk to the S/F regulation than for yearlings not at risk. Maximum spread, shaft circumference, palm height, and width were all significantly greater for bulls at risk to the TP and 10PT regulations than for those not at risk. Distance between the innermost points on the brow palms was significantly smaller for bulls at risk to TP and 10PT regulations than for those not at risk. These findings suggest that yearling bulls with smallest antlers are most at risk to harvest by the S/F regulation, whereas the largest antlered bulls are most at risk to harvest by the TP and 10 PT regulations. The consequences of this directed selection of bull moose by antler-based hunting regulations on the breeding biology, population genetics, and fitness of moose requires further study.

ALCES VOL. 46: 113-121 (2010)

Key words: *Alces alces*, harvest risk, hunting, social class, spike/fork, tripalm, yearling bull, 10 point.

Moose (*Alces alces andersoni*) hunting in British Columbia has traditionally been oriented toward the male segment of the population. In the long term, bull-only seasons may lead to age and sex imbalances that affect the growth, productivity, and ability of moose populations to sustain management and recreational objectives (Baker 1975, Demarchi and Hartwig 2008). Consequently, restrictive hunting seasons with increasing complexity of regulations and hunter dissatisfaction result (Hatter 1994, Child 1996, Hatter 1999).

Traditional practices of harvesting may act as an evolutionary force that can chal-



lenge conservation goals for wildlife and may impair both the health and genetic diversity of a species (Boer 1991, Darimont et al. 2009). Selective harvesting of large antlered males over the long term can alter genetics (Laurian et al. 2000) by negatively impacting those alleles that underpin fitness (Hundertmark and Bowyer 2004). Such changes can be irreversible if harvesting systems continue to target the larger individuals in a population (Van Ballenberghe 2004, Paquet 2009).

In this study we examined the potential vulnerability of bull moose harvested in the 1980s from the Omineca sub-region of the central interior of British Columbia (Fig. 1) to 3 antler-based hunting regulations (Fig. 2) practiced in the province: spike/fork (S/F), tripalm (TP), and 10 point (10PT). We evaluated the potential vulnerability of these bull moose specific to age class, social class, and antler characteristics.

#### **METHODS**

Morphometry of moose antlers in the Omineca sub-region of British Columbia was described by Child et al. (2010). Our data set was comprised of 1,686 sets of antlers from moose harvested in 1982-1989. Of these, 1,586 sets were submitted by successful limited entry hunters (LEH) for mandatory inspection; another 100 sets were submitted voluntarily by non-LEH hunters (i.e., hunters not possessing an LEH authorization who hunted in an open season for S/F bulls). We assumed that the LEH harvest was taken randomly from the population (Schwartz et al. 1992), whereas the non-LEH harvest of S/F bulls was taken primarily from the yearling component (Hatter and Child 1992).

Concerns regarding harvest bias against S/F bulls by LEH hunters, as well as under reporting by non-LEH hunters (Hatter and Child 1992, Hatter 1993), are reflected in the lack of yearling bulls in the reported age distribution (Child et al. 2010). To correct for non-reporting bias, we increased the number



Fig. 1. The Omineca sub-region (Region 7A) of the British Columbia Ministry of Environment in central British Columbia (from British Columbia Hunting and Trapping Regulations and Synopsis, 2008).


of S/F bulls until their vulnerability to the S/F regulation was 46%. This adjustment matched the vulnerability reported by Hatter (1993) and resulted in a hypothetical sample (hereafter considered to be the population) of 1,886 bull moose for study.

From the population (n = 1,886), we reported age of bulls potentially at risk to harvest when subjected to S/F, TP, and 10PT regulations (Fig. 2). We also report the proportions of bulls at risk by age class, social class, and antler form. For the analysis, we used the social classes described by Bubenik (1971): yearlings (1.5 years), teens (2.5-3.5 years), primes (4.5-11.5 years), and seniors (>12.5 years). Antler forms were described by Child et al. (2010) as cervicorn (pole type) and palmicorn (split palm or full palm). We separated those with palmicorm antlers as split palm and full palm antlers, and analyzed harvest risk to the regulations for each group. Proportions were calculated only if there were at least 5 bull moose in any age class, social class, or category of antler form.

The maximum spread, maximum height,







at least 3 points on brow palm

10 Point Bull Minimum of a total of ten points (including brow palm) on one antler. Tripalm Bull Minimum of a total of three points on one brow palm.



Note: Hunters must refer to the definition of a tine. The rounded tines at the top of the main palm on some moose may not constitute a point.

Fig. 2. Antler-based regulations for bull moose in British Columbia (from British Columbia Ministry of Environment Hunting and Trapping Regulations and Synopsis, 2008).

palm width, shaft circumference, and distance between the inner most points on the brow palms (Child et al. 2010) of yearling bulls at risk under the S/F regulation were compared ( *t*-test, P=0.05) with the same morphometrics for yearlings not at risk. Similarly, we compared the same morphometrics of antlers from bulls  $\geq 2.5$  years old at risk to the TP and 10PT regulations to bulls of similar age not at risk. We treated yearlings separately because this is the only age class subject to high harvest risk when exposed to the S/F regulation. Conversely, we separated all bulls >2.5 years old because they are at risk when exposed to the TP and 10PT regulations. We used Levene's test (Milliken and Johnson 1984) for equality of variances and then used the *t*-test for equal or unequal variances as appropriate.

Age-specific mean maximum antler spreads of bulls in the population were compared graphically with mean maximum antler spreads of bulls at risk to each of the regulations. Age-specific mean maximum spreads were calculated if there were at least 5 bull moose in the age class.

#### RESULTS

## Harvest risk of bull moose exposed to S/F regulation

Bulls in our study (n = 1,886) ranged from 1.5-19.5 years with a mean of  $3.9 \pm 2.7$  years (Fig. 3); nearly 16% were at risk to the S/F regulation. The mean age of bulls at risk was  $1.9 \pm 1.2$  years of age (n = 100); 81% were yearlings and the oldest was 9.5 years. Agespecific vulnerability declined from 46.0% for yearlings to <5.0% for moose >2.5 years (Fig. 4). By social class, 46.2% of yearlings, 6.0% of teens, and 2.4% of primes were at risk. Sample size was insufficient to determine the

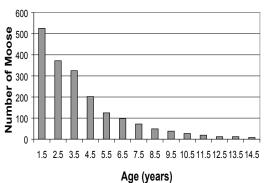


Fig. 3. Age distribution of the adjusted population of bull moose corrected for yearling reporting bias. Note: due to sample size (n < 5) no data were plotted for bulls >15.5 years old.



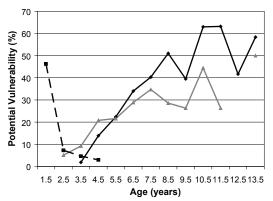


Fig. 4. Potential vulnerability of bull moose by age to 3 antler-based regulations. Broken line = S/F, gray line = TP, and black line = 10PT. Note: No data points were plotted for S/F regulation ages >5.5 years old, for TP regulation ages 1.5, 12.5, and 14.5 years and older, and for the 10PT regulation ages 1.5, 2.5, and 14.5 years and older due to insufficient sample size (n < 5).

proportion of senior bulls at risk. Additionally, when considering antler form, 41.3% of bulls with cervicorn antlers and 5.4% of bulls with palmicorn antlers, including both split palm (5.4%) and full palm antlers (5.3%), were at risk (Table 1).

Both yearling and 2.5 year old bulls at risk had mean maximum antler spreads that were smaller than the mean maximum antler spread calculated for all bulls of similar age (Fig. 5). The maximum spread and shaft circumferences of antlers for yearling bulls at risk were smaller (P < 0.001) than those of yearlings not at risk. Maximum antler height, palm width, and distance between the inner most points on the brow palms of yearlings were not different (P > 0.05) between those yearlings at risk and those not at risk (Table 2).

#### Harvest risk of bull moose exposed to TP regulation

Of the 1,886 bull moose in the sample population, 12% were at



risk to the TP regulation. The mean age of bulls exposed to the TP regulation was  $6.3 \pm$ 3.0 years (n = 227); bulls 1.5-19.5 years old were at risk. Vulnerability increased linearly from 5% at 2.5 years to 35% at 7.5 years, then fluctuated between 25-45% to 13.5 years (Fig. 4). Sample size was insufficient to determine the proportion of yearlings at risk, but 7.0% of teens, 25.9% of primes, and 38.2% of seniors were at risk. By antler form, 1.4% with cervicorn antlers and 19.0% with palmicorn antlers were at risk, including both split palm (18.3%) and full palm antlers (25.4%, Table 1). Mean maximum antler spread for each age class at risk was generally larger than the mean maximum antler spread calculated for the same age class in the population (Fig. 5). Antlers of bulls at risk had larger (P < 0.001) maximum spread, height, palm width, and shaft circumference, and smaller (P < 0.001) distance between the inner most points on the brow than bulls not at risk (Table 2).

Table 1. Potential vulnerability (%) of bull moose subjected to 3 antler-based regulations (S/F, TP, and 10PT) by social class and antler form for the population. Note: NC = % not calculated (n < 5).

Regulation	Social class	%	Antler form	%
S/F	Population	15.9	Cervicorn	41.3
	Yearling	46.2	Palmicorn	5.4
	Teen	6.0	Split palm	5.4
	Prime	2.4	Full palm	5.3
	Senior	NC		
ТР	Population	12.0	Cervicorn	1.4
	Yearling	NC	Palmicorn	19.0
	Teen	7.0	Split palm	18.3
	Prime	25.9	Full palm	25.4
	Senior	38.2		
10PT	Population	11.1	Cervicorn	NC
	Yearling	NC	Palmicorn	17.1
	Teen	1.1	Split palm	17.5
	Prime	29.7	Full palm	14.0
	Senior	44.1	_	

### Harvest risk of bull moose exposed to 10PT regulation

Of the 1,886 bull moose in the sample population, 11% were at risk to the 10PT regulation. The mean age of bulls at risk was 7.7  $\pm$  2.7 years (n = 210), ranging from 2.5-15.5 years old. Age-specific vulnerability increased linearly from <5% for bulls 3.5 years old, to about 50% at 8.5 years, then fluctuated between 40-65% to 13.5 years (Fig. 4). Sample size was insufficient to determine the proportion of bulls at risk that were <2.5 years or >13.5 years old. By social class, 1.1% of teens, 29.7% of primes, and 44.1% of seniors were at risk. By antler form, 17.1% with palmicorn antlers were at risk, including both split palm (17.5%) and full palm (14.0%, Table 1). Sample size was insufficient to determine the proportion of bulls with cervicorn antlers that were vulnerable to the 10PT regulation.

The age-specific, mean maximum antler spread for each age class at risk was generally larger than the mean maximum antler spread calculated for the same age class in the

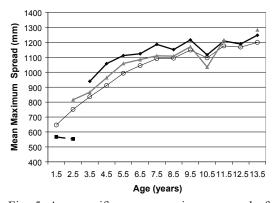


Fig. 5. Age-specific, mean maximum spread of antlers of bull moose in the population compared to those subjected to the 3 antler-based regulations. Thin solid line with open circles = population, broken line = S/F, gray line = TP, and thick black line = 10PT. No data points were plotted for S/F regulation for ages 3.5 years and older, for TP regulation ages 1.5, 12.5, and 14.5 years and older, and for the 10PT regulation for ages 1.5, 2.5, and 14.5 years and older due to insufficient samples (n <5).

population (Fig. 5). Bulls at risk had larger (P < 0.001) sized antlers by maximum spread, height, palm width, and shaft circumference, and a smaller (P < 0.001) distance between the inner most points on the brow palms than bulls not at risk (Table 2).

#### DISCUSSION

Assessment of the harvest risk of bull moose revealed that most bulls at risk to the S/F regulation were yearlings and those yearlings at risk had smaller antlers than yearlings not at risk. On the other hand, when subjected to the TP regulation, a large proportion of prime and senior bulls were at risk; when subjected to the 10PT regulation, risk to prime and senior bulls was higher still. Importantly, bulls at risk to either the TP or 10PT regulations had larger antlers (i.e., greater spread, width, height, number of points) and narrower distance between the innermost points on the brow palms than bulls not at risk to these regulations. Generally, bull moose with cervicorn antlers were at greatest risk to harvest under the S/F regulation, and bulls with palmicorn antlers were at high risk to both the TP and 10PT regulations. Bull moose with split palm antlers were similarly vulnerable to the TP and 10PT regulations, whereas bulls with full palm antlers were at higher risk to the TP regulation.

Antler size and symmetry reflects social status and fitness in cervids (Markusson and Folstad 1997, Pelabon and van Breukelen 1998, Ditchkof et al. 2001, Malo et al. 2005, Vanpé et al. 2007) including moose (Bubenik 1983, Solberg and Saether 1993, 1994, Bubenik 1998). Prime bulls carry the largest antlers (Gasaway et al. 1987) and their high numbers on rutting areas are required for optimal breeding and productivity (Bubenik 1983, Aitken and Child 1991, 1992, Solberg et al. 2002, Saether et al. 2003). The combination of antler size, form, and symmetry that cows recognize when selecting mates is not fully understood (Solberg and Saether 1993, Bowyer



Regulation	Morphometric	Mean value		Р
		At risk	Not at risk	
S/F	MS	$569 \pm 122, 241$	$667 \pm 95, 65$	< 0.001
	MHL	$289 \pm 140, 116$	$324 \pm 97, 27$	0.122
	MHR	$287 \pm 143, 98$	$302 \pm 102, 24$	0.567
	PWL	$111 \pm 63, 199$	$104 \pm 39, 22$	0.610
	PWR	$114 \pm 67, 203$	$102 \pm 37, 22$	0.442
	SCL	$110 \pm 16, 270$	$124 \pm 17,75$	< 0.001
	SCR	$110 \pm 18, 266$	$125 \pm 18,75$	< 0.001
	DIPB	$431 \pm 60, 189$	$414 \pm 82, 28$	0.295
TP	MS	$1030 \pm 181, 244$	831 ± 194, 1536	< 0.001
	MHL	$676 \pm 161, 154$	$489 \pm 187, 769$	< 0.001
	MHR	$658 \pm 160, 146$	$474 \pm 183,670$	< 0.001
	PWL	$227 \pm 63, 241$	$149 \pm 61, 1118$	< 0.001
	PWR	$222 \pm 57, 242$	$149 \pm 61, 1113$	< 0.001
	SCL	$168 \pm 21, 251$	$144 \pm 26, 1634$	< 0.001
	SCR	$167 \pm 21,250$	$144 \pm 26, 1566$	< 0.001
	DIPB	323 ± 86, 216	$383 \pm 85, 1303$	< 0.001
10PT	MS	$1142 \pm 154, 235$	815 ± 174, 1545	< 0.001
	MHL	$771 \pm 123, 124$	$481 \pm 175, 799$	< 0.001
	MHR	$756 \pm 109, 107$	$469 \pm 173, 709$	< 0.001
	PWL	$259 \pm 52, 196$	147 ± 56, 1163	< 0.001
	PWR	$254 \pm 46, 197$	$146 \pm 56, 1158$	< 0.001
	SCL	$180 \pm 18, 241$	$142 \pm 24, 1644$	< 0.001
	SCR	$179 \pm 18,238$	$142 \pm 24, 1578$	< 0.001
	DIPB	$319 \pm 92, 213$	$384 \pm 84, 1306$	< 0.001

Table 2. Summary of morphometric measurements (mean  $\pm$  SD, n) and statistical significance of differences between bull moose at risk and those not at risk to the 3 antler-based regulations. Comparisons (t-tests) for the S/F regulation were only made for 1.5 year-old bulls, whereas comparisons for both the TP and 10PT regulation were made for bulls 2.5 years and older (see Methods).

MS = maximum spread, MHL = maximum height left side, MHR = maximum height ride side, PWL = palm width left side, PWR = palm width right side, SCL = shaft circumference left side, SCR = shaft circumference right side, and DIPB = distance between the innermost points on brow.

et al. 2001). However, prolonged harvests of large antlered bulls and/or those with palmated brow structures may, over time, reduce genetic variability and cause an irreversible loss of alleles specific to antler features (Hundertmark et al. 1993, Hundertmark and Bowyer 1998, Bowyer et al. 2002, Hundertmark and Bowyer 2004, Van Ballenberghe 2004).

Moose hunting focused on bulls often results in age and sex imbalances that can

lead to a scarcity of mature breeding bulls. Hunting regimes should ideally produce sexand age-specific mortality patterns similar to those occurring naturally, and should maintain demographic structures conducive to natural breeding patterns (Harris et al. 2002) in order to ensure social well-being (Bubenik 1971, 1983), genetic variability (Ryman et al. 1981, Hartl et al. 1991, Hundertmark et al. 1993, Coltman et al. 2003), and high productivity

(Aitken and Child 1991, Timmerman 1991, Aitken and Child 1992, Schwartz 1998). Moreover, since a high proportion of mature breeders in the population prevents declines in population fitness (Ferer et al. 2003), a harvest strategy that reduces pressure on older, larger antlered males may be the most prudent. Open seasons or limited entry hunting (LEH) systems without antler restrictions are generally thought to randomize bull harvests (Child and Aitken 1989, Schwartz et al. 1992) and thereby ensure a normal age distribution. Antler-based regulations, on the other hand, direct hunters to selectively harvest bulls by antler characteristics that may have either beneficial or harmful consequences depending on the particular antler restriction (Harris et al. 2002).

The results of this study suggest that the S/F regulation targets mainly young bulls with the smallest antlers whereas the TP and 10PT antler regulations target bulls with the largest antlers across all age classes. It is important to understand the harvest risk of bull moose to antler-based regulations because genetic effects are suspected, if not likely (Hartl et al. 1991, Hundertmark et al. 1993, Coltman et al. 2003), and normal behavior (Bubenik 1987, 1998) and reproductive patterns (Schwartz 1998, Timmermann 1991) may be disrupted. Because of these negative consequences associated with over harvest of the largest bulls in a population, we advocate further monitoring and study of harvest impacts associated with antler-based hunting regulations.

#### ACKNOWLEDGEMENTS

We thank Sean Barry for his meticulous attention to detail in measuring and recording the forms of all inspected antlers, and to Ken Fujino and Sean Barry of the Wildlife Branch who prepared and aged the tooth samples. A special thanks to Gerry Kuzyk for release of the antler data records and to the many hunters who willingly submitted their antlers for inspection. We also thank Nic Larter and an anonymous reviewer for their comments on an earlier draft of the manuscript.

#### REFERENCES

- AITKEN, D. A., and K. N. CHILD. 1991. Gross productivity of moose in the central interior of British Columbia. Proceedings of the 1991 Moose Harvest Management Workshop, Kamloops, British Columbia Wildlife Branch, British Columbia Ministry of Environment, Victoria, British Columbia, Canada.
- \_\_\_\_\_, and \_\_\_\_\_. 1992. Relationship between in-utero productivity of moose and population sex ratios: an exploratory analysis. Alces 28: 175-187.
- BAKER, R. A. 1975. Biological implications of a bull moose-only hunting regulation in Ontario. Proceedings of the North American Moose Conference and Workshop 11: 464-476.
- BOER, A. H. 1991. Hunting: a product or tool for wildlife managers? Alces 27: 74-78.
- Bowyer, R. T, K. M. STEWART, J. G. KIE, and W. C. GASAWAY. 2001. Fluctuating asymmetry in antlers of Alaskan moose: size matters. Journal of Mammalogy 82: 814-824.
- , \_\_\_\_\_, B. M. PIERCE, K. J. HUNDERT-MARK, and W. C. GASSAWAY. 2002. Geographical variation in antler morphology of Alaskan moose: Putative effects of habitat and genetics. Alces 38: 155-165.
- BUBENIK, A. B. 1971. Social well-being as a special agent of animal sociology. International Conference on the Behavior of Ungulates and its Relation to Management. Calgary, Alberta, Canada.
  - . 1983. The behavioral aspects of antlerogenesis. Pages 389-449 *in* R. D. Brown, editor. Antler Development in Cervidae. Caesar Kleberg Wildlife Research Institute. Texas A&I University, Kingsville, Texas, USA.
  - . 1987. Behaviour of moose (*Alces alces*) of North America. Swedish Wildlife



Research Supplement 1: 333-366.

- . 1998. Behavior. Pages 173-221 *in* A. W. Franzmann and C. C. Schwartz, editors. Ecology and Management of North American Moose. Smithsonian Institution Press, Washington, D.C., USA.
- CHILD, K. N. 1996. Moose harvest management in British Columbia: Regulation simplification and strategy harmonization. Wildlife Branch, Ministry of Environment, Lands and Parks, Victoria, British Columbia, Canada.
  - , and D. A. AITKEN. 1989. Selective harvests, hunters and moose in central British Columbia. Alces 25:81-97.
  - , D. A. AITKEN, and R. V. REA. 2010. Morphometry of moose antlers (*Alces alces andersoni*) in central British Columbia. Alces 46: 123-134.
- COLTMAN, D. W., P. O'DONOUGUE, J. T. JOR-GENSEN, J. T. HOGG, C. STROBECK, and M. FESTA-BLANCHE. 2003. Undesirable evolutionary consequences of trophy hunting. Nature 426: 655-658.
- DARIMONT, C. T., S. M. CARLSON, M. T. KIN-NISON, P. C. PAQUET, T. E. REIMCHEN, and C. C. WILMERS. 2009. Human predators outpace other agents of trait change. Proceedings National Academy of Sciences, USA. 106: 952-954.
- DEMARCHI, R. A., and C. L.HARTWIG. 2008. Towards an improved moose management strategy for British Columbia. Habitat Conservation Trust Fund Report CAT07-0-0325. Victoria, British Columbia, Canada.
- DITCHKOF, R. L., R. L. LOCHMILLER, R. E. MASTERS, W. R. STARRY, and D. M. LESLIE JR. 2001. Does fluctuating asymmetry of antlers in white-tailed deer (*Odocoileus virginianus*) follow patterns predicted for sexually selected traits? Proceedings Biological Sciences 268: 891-898.
- FERRER, M., V. PENTERIANI, J. BALBONTÍN, and M. PANDOLFI. 2003. The proportion of immature breeders as a reliable early

warning signal of population decline: evidence from the Spanish imperial eagle in Doñana. Biological Conservation 114: 463-466.

- GASAWAY, W. C., D. J. PRESTON, D. J. REED, and D. D. ROBY. 1987. Comparative antler morphology and size of North American Moose. Swedish Wildlife Research Supplement 1: 311-325.
- HARRIS, R. B., W. A. WALL, and F. W. AL-LENDORF. 2002. Genetic consequences of hunting: what do we know and what should we do? Wildlife Society Bulletin 30: 634-643.
- HARTL, G. B., G. LANG, F. KLEIN, and R. WILLING. 1991. Relationship between allozyme heterogeneity and morphological characters in red deer (*Cervus elaphus*), and the influence of selective hunting on allele frequency distribution. Heredity 66: 343-350.
- HATTER, I. W. 1993. Yearling moose vulnerability to spike-fork regulation. Memo dated Jan. 26, 1993. Wildlife Branch, British Columbia Environment, Victoria, British Columbia, Canada.
- . 1994. Moose harvest regulations review-Peace/Liard Subregion. Wildlife Conservation and Management Section, Wildlife Branch, British Columbia Environment, Victoria, British Columbia, Canada.
- . 1999. An evaluation of moose harvest management in Central and Northern British Columbia. Alces 35: 91-103.
- , and K. N. CHILD. 1992. An evaluation of a spike-fork bull moose antler regulation in central British Columbia. Proceedings of the 1991 Moose Harvest Workshop, Kamloops, BC. Wildlife Branch, British Columbia Environment, Victoria, British Columbia, Canada.
- HUNDERTMARK, K. J., and R. T. BOWYER. 1998. Effects of population density and selective harvest on antler phenotype in simulated moose populations. Alces 34: 375-383.

<sup>🕷</sup> Alces

\_\_\_\_, and \_\_\_\_. 2004. Genetics, evolution, and phylogeography of moose. Alces 40: 103-122.

T. H. THELEN, and C. C.SCHWARTZ. 1993. Population and genetic effects of selective harvest strategies in moose: A modeling approach. Alces 29: 225-234.

- LAURIAN, C., J-P. OUELLET, R. COURTOIS, L. BRETON, and S. ST-ONGE. 2000. Effects of intensive harvesting on moose reproduction. Journal of Applied Ecology 37: 515-531.
- MALO, A. F., E. R. S. ROLDAN, J. GARDE, A. J. SOLER, and M. GOMENDIO. 2005. Antlers honestly advertise sperm production and quality. Proceedings: Biological Sciences 272: 149-157.
- MARKUSSON, E., and I. FOLSTAD. 1997. Reindeer antlers: visual indicators of individual quality? Oceologia 110: 501-507.
- MILLIKEN, C. A., and D. E. JOHNSON. 1984. Analysis of Messy Data. Volume I. Wadswoah Inc., Belmont, California, USA.
- PAQUET, P. 2009. Humans as 'super-predators' driving evolution. UTODAY, University of Calgary News, Calgary, Alberta, Canada.
- PÉLABON, C., and L. VAN BREUKELEN. 1998. Asymmetry in antler size in roe deer (Capreolus capreolus): an index of individual and population conditions. Oecologica 116: 1-8.
- RYMAN, N., R. BACCUS, C. REUTERWALL, and M. H. SMITH. 1981. Effective population size, generation interval, and potential loss of variability in game species under different hunting regimes. Oikos 36: 257-266.
- SAETHER, B. E., E. J. SOLBERG, and M. HEIM. 2003. Effects of altering sex ratio structure on the demography of an isolated moose population. Journal of Wildlife Management 67: 455-466.

SCHWARTZ, C. C. 1998. Reproduction, natality, and growth. Pages 141-171 in A. W. Franzmann and C. C. Schwartz, editors. Ecology and Management of North American Moose. Smithsonian Institution Press, Washington, D.C., USA.

, K. J. HUNDERTMARK, and T. H. SPRAKER. 1992. An evaluation of selective bullmoose harvest on the Kenai Peninsula, Alaska. Alces 28: 1-13.

SOLBERG, E. J., LOISON, A., RINGSBY, T. H., SÆTHER, B-E., and M. HEIM. 2002. Biased adult sex ratio can affect fecundity in primiparous moose *Alces alces*. Wildlife Biology. 8: 117-128.

- , and B-E. SAETHER. 1993. Male traits as life-history variables: annual variation in body mass and antler size in moose (*Alces alces*). Journal of Mammalogy 75: 1069-1079.
- \_\_\_\_\_, and \_\_\_\_\_. 1994. Fluctuating asymmetry in antlers of moose (*Alces alces*): does it signal male quality? Proceedings: Biological Sciences 354: 251-252.
- TIMMERMANN, H. R. 1991. Moose sociobiology and implications for harvest. Proceedings of the 1991 Moose Harvest Management Workshop, Kamloops, British Columbia, Wildlife Branch, British Columbia Environment, Victoria, British Columbia, Canada.
- VAN BALLENBERGHE, V. 2004. In the Company of Moose. Stackpole Books, Mechanicsburg, Pennsylvania, USA.
- VANPÉ, C., J-M.GAILLARD, P. KJELLANDER, A. MYSTERUD, P. MAGNIEN, D. DELORME, G.
  VAN LAFERE, F. KLEIN, O. LIBERG, and A. J.
  M. HEWISON. 2007. Antler size provides an honest signal of male phenotypic quality in red deer. The American Naturalist 4: 481-493.

Alces